ADAC

EVENT GUIDE

03. – 04. Oktober 2020, Tensfeld

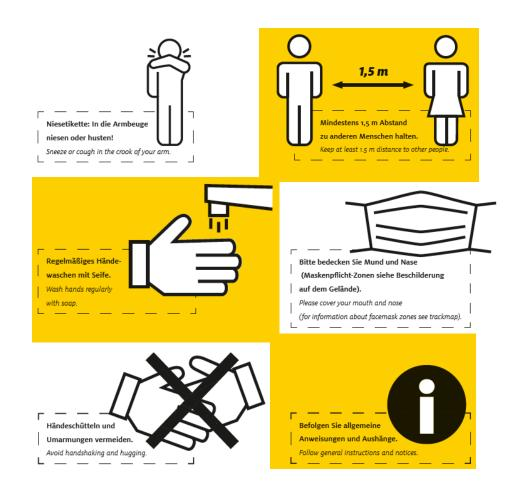
© ADAC e. V.

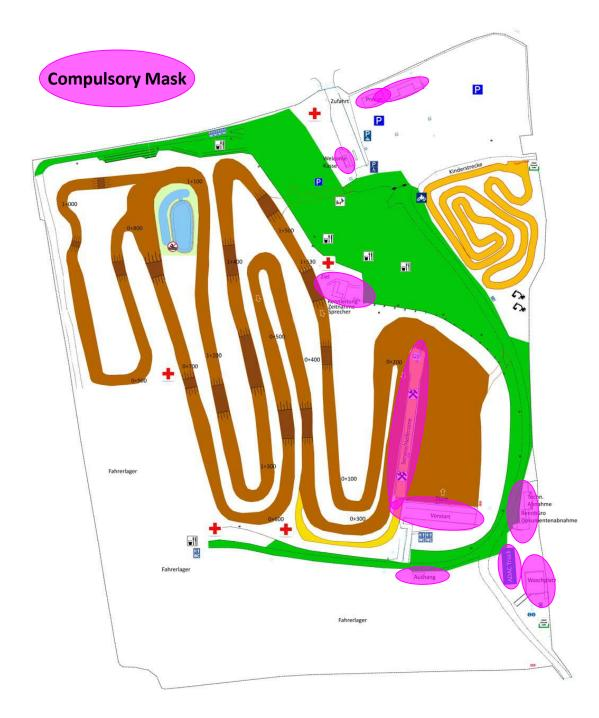
Inhalt

- 1. Corona Rules of Conduct
- 2. Violations
- 3. Directions to MCE Tensfeld 1 e.V. 1
- 4. Welcome Center
- 5. Paddock
- 6. Paddock Rules of Conduct
- 7. Document Check / Technical Scrutineering
- 8. Notice Board
- 9. Schedule
- **10.** Track Plan

- **11. Prestart**
- **12.** Mechanic Box
- 13. Spectator Area
- 14. Livestream / Press / TV
- 15. Winning Interview / Award Ceremony
- **16.** Cleaning-Site
- **17. Timekeeping**
- **18. Pitbikes**
- **19. Service**
- 20. Prize Money
- **21. General Information**

CORONA RULES OF CONDUCT





VIOLATIONS

If a driver, mechanic or guest disregards the rules of conduct, this will be sanctioned by the organizer in the following stages:

- I. Level: Warning
- II. Level: Ban from event area for 2 hours
- III. Level: Ban from event area for 1 day
- IV. Level: Disqualification

The rider is responsible for the behavior of his companions!

DIRECTIONS TO MSC GREVENBROICH E.V.



GPS data:

54° 3′ 20″ N 10° 18′ 48,5'' E

Address:

Tarbeker Landstraße 2, 23824 Tensfeld

- Access only via Tarbeker Landstraße
- Motorway A21, exit "Trappenkamp" (no. 9)

Night Parking Area:

Resting place Damsdorf

WELCOME CENTER

The Welcome Center is located at the access road to the event area. Here, every person who has been **previously registered by name** receives their access authorization.

The access authorization (wristband) is fastened directly to the wrist after the check of the identity card and handing in the Covid self-disclosure.

Each person must take their ticket themselves.

No receipt for third parties!

Please inform us about short term changes: e-Mail: <u>sarah.schnieber@outlook.de</u> Phone/WhatsApp: +49 171 555 04 02

Process

- 1. Queue up
- 2. Every person must provide documents
 - a. ID card
 - b. Covid self-declaration
- 3. Drive up on request
- 4. Hand in Covid self-declaration
- 5. Check of ID card
- 6. Fastening of wristband (access authorization)
- 7. Paddock instructions by staff

PADDOCK

Walking speed must be maintained with all vehicles on the event area.

Opening hours

Friday from 09:00 to 23:00 Saturday from 07:00 to ca. 22:00 Sunday from 07:00

Important

Trailers must arrive by Friday 18:00 at the latest. Only cables for outdoor use according to IP44 standards may be used after prior testing and marking. Vehicle access is possible during these times only! The instructions of the paddock staff must be followed!

No general mask obligation in paddock!

If minimum distance of 1.5 m cannot be kept, a mask must be worn correctly (e.g. working on motorcycle)!

PADDOCK RULES OF CONDUCT

Gathering of people should always be avoided!

Contact between people from different households/teams should be kept to a minimum! Any unnecessary movement outside the own team area is to be avoided.

Teams and riders are responsible for regular cleaning of the surfaces and good air circulation in the tents/trucks/caravans etc. Sufficient disinfection materials must be kept in stock!

Regular hand washing and/or disinfection is mandatory!

Violations will be sanctioned by the organizer.

No general mask obligation in paddock!

If **minimum distance of 1.5 m** cannot be kept, a mask must be worn correctly (e.g. working on motorcycle)!

DOCUMENT CHECK / TECHICAL SCRUTINEERING

Document Check

The document check is located at the race office. Please remember to have a **valid and signed license** for the 2020 season. Foreign riders also need the **foreign starting permission** of the respective federation.

Technical Scrutineering

The technical inspection is located next to the document check.

Please show the **ECE number of the helmet** visibly. In American models the number is in the helmet shell.

We kindly ask you to complete the inspections already on Friday.

Masks are mandatory in these areas. Please make sure that the mask is worn correctly and that the minimum distance of 1,5 m is kept.

NOTICE BOARD

Due to Corona, the riders' briefing will be omitted in 2020.

The notice board can be found between prestart und paddock. Absolute mask obligation at notice board! We kindly ask you to take a photo of the posted documents and then leave the area.

All information is made available on the digital notice board:

- <u>https://www.adac-mx-masters.de/de/detailergebnisse-2020/tensfeld-7769/</u>
- <u>https://www.motorsport-events.se/camp/index.php?dir=adac+mx+masters%2F02+Tensfeld%2F</u>

It is the responsibility of each driver to stay informed.

SCHEDULE

NEW

Document check and technical scrutineering: _ Friday, 16.00 o'clock

If possible please complete all checks on Friday

- No personal rider's briefing —
- MX Masters/Youngster Cup/Junior Cup 125: — 3 Races
- MX Masters/Youngster Cup: _ reduced running distance by 5 minutes
- Last Chance Race: _ Mixed starting field MX Masters/Youngster Cup
- Overall awards and Short Season Award _

>> Freitag						
Uhrzeit 16:00		19:30	Klasse alle	Dokumenten und Technische Abnahme	Zeit / Min. 210	
<mark>»</mark> San	nst	ag				
Uhrzeit			Klasse		Zeit / Min.	
7:00	-	7:30	MX Junior Cup 85	Dokumenten und Technische Abnahme	30	
7:00	-	7:45	MX Youngster Cup	Dokumenten und Technische Abnahme	45	
7:45	-	8:45	MX Masters	Dokumenten und Technische Abnahme	60	
8:30	-	9:00	MX Junior Cup 125	Dokumenten und Technische Abnahme	30	
8:00	-	8:35	MX Junior Cup 85	Start-/Freies Training/Quali	35	
8:40	-	9:15	MX Youngster Cup	Start-/Freies Training/Quali	35	
9:20	-	9:55	MX Youngster Cup	Start-/Freies Training/Quali	35	
10:10	-	10:45	MX Masters	Start-/Freies Training/Quali	35	
10:50	-	11:25	MX Masters	Start-/Freies Training /Quali	35	
11:30	-	12:05	MX Junior Cup 125	Start-/Freies Training /Quali	35	
13:15	-	13.35	Masters/MX Youngster Cup	Last Chance Rennen	15 + 2 Rund	
13:55	-	14:20	MX Junior Cup 85	1. Rennen	20 + 2 Rund	
14:40	-	15:05	MX Junior Cup 125	1. Rennen - Samstags Finale	20 + 2 Rund	
15:35	-	16:00	MX Youngster Cup	1. Rennen - Samstags Finale	20 + 2 Rund	
16:30	-	17:00	MX Masters	1. Rennen - Samstags Finale	25 + 2 Rund	

>>> Sonntag

Uhrzeit	Klasse		Zeit / Min.
9:00 - 9:20	MX Junior Cup 125	Warm-Up	20
9:25 - 9:45	MX Junior Cup 85	Warm-Up	20
9:50 - 10:05	MX Youngster Cup	Warm-Up	15
10:10 - 10:25	MX Masters	Warm-Up	15
10:50 - 11:20	MX Junior Cup 125	2. Rennen	20 + 2 Runden
11:35 - 12:00	MX Junior Cup 85	2. Rennen, anschließend Gesamtsiegerehrung	20 + 2 Runden
13:15 - 13:40	MX Youngster Cup	2. Rennen	20 + 2 Runden
14:00 - 14:30	MX Masters	2. Rennen	25 + 2 Runden
15:00 - 15:25	MX Junior Cup 125	3. Rennen, anschließend Gesamtsiegerehrung	20 + 2 Runden
15:45 - 16:10	MX Youngster Cup	3. Rennen, anschließend Gesamtsiegerehrung	20 + 2 Runden
16:30 - 17:00	MX Masters	3. Rennen, anschließend Gesamtsiegerehrung	25 + 2 Runden

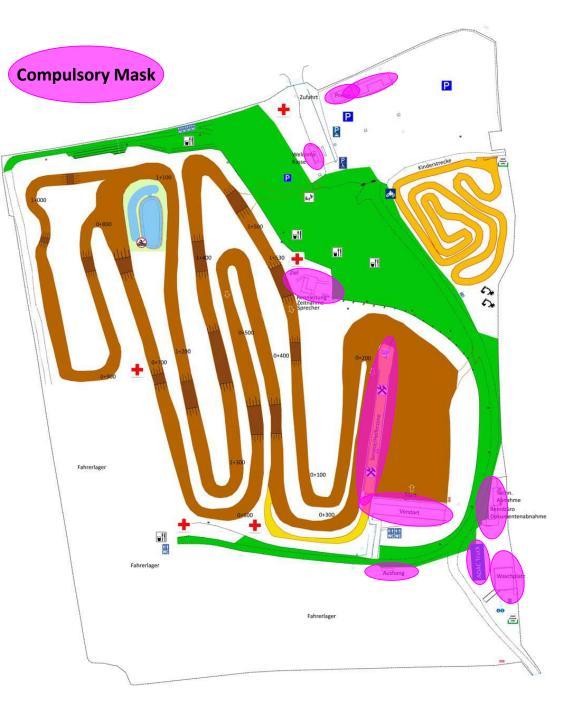
TRACK PLAN

Compulsory Mask

- Welcome Center
- Document Check / Race office
- Notice Board
- Technical Scrutineering
- Prestart
- Mechanical box
- Cleaning-site
- Marquee
- Award Ceremony / Winning Interview

Wherever the minimum distance of 1.5m cannot be maintained, a mask must be worn correctly!

Everyone is responsible for carrying a mask. The organizer does no provide masks!



PRESTART

All riders access the pre-start via the appropriate access road (pink).

Absolute mask obligation in prestart!

Only riders and mechanics of the respective class have access to the prestart.



MECHANIC BOX

Absolute mask obligation in mechanic box!

Access to the mechanic box is permitted with a **mechanic wristband** of the respective class. Every mechanic must name his rider when entering the helper box.

Guest bands have no access. Bicycles and animals are not allowed in the mechanic box. Smoking is absolutely forbidden.

Pay attention to the marking at the bottom of the mechanic box and keep the lane clear!

We ask all riders to renounce all jewelry (earrings, necklaces, etc.). Paramedics have pointed out that jewelry has led to injuries and e.g. earrings hinder removing helmets.



SPECTATOR AREA

The times can also be followed via Live timing (see Timekeeping).

No general mask obligation in spectator area!

If minimum distance of 1.5 m cannot be kept, a mask must be worn correctly!



LIVESTREAM / PRESS / TV

The livestream can be seen on Sportdeutschland.tv.

We kindly ask you to comply with the hygiene regulations to the best of your knowledge and belief! In that way we ensure a proper self-protection and guarantee the protection of others. Furthermore we give responsible images to the outside world.

All press representatives as well as the TV crew will pay attention to the compliance with the corona regulations of the organizer. Riders and attendees who violate the regulations are deliberately not shown on media level! Please also pay attention to the adherence to the hygiene regulations for private postings.

We kindly ask riders, team members and accompanying persons to wear a mask when the riders return from the races.

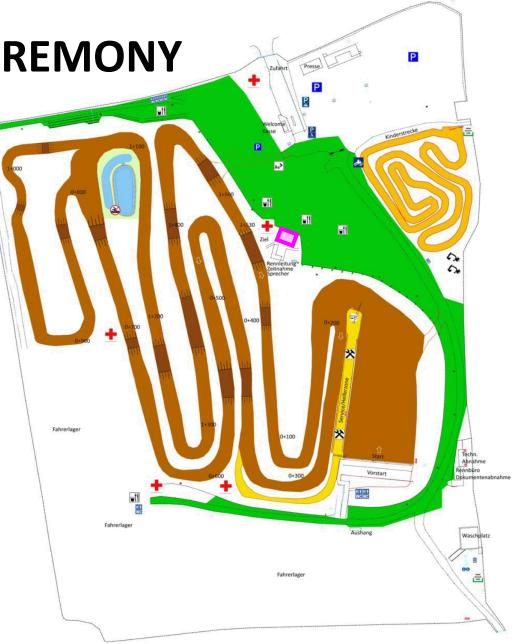
WINNING INTERVIEW / AWARD CEREMONY

After each run, the winner will be asked for a short interview on the podium for the livestream. For publicity purposes we ask the riders to wear a mask in this situation.

The overall award ceremony takes place after the last run of the respective class. Absolute mask obligation during award ceremony!

The ADAC provides masks for the interview and the award ceremony.

We kindly ask riders, team members and accompanying persons to wear a mask when the riders return from the races. Riders should be handed their mask after helmet removal.



CLEANING-SITE

Absolute mask obligation at cleaning-site!

Washing outside the cleaning-site is prohibited!

All persons are requested to complete the washing process as quiclas possible.



TIMEKEEPING



Livetiming

At every ADAC MX Masters event site (paddock and mechanic box), live timing is accessible via the timekeeping WLAN.

To do this, select the website www.timekeeping.local on your browser after dialing into the WLAN.

Via WLAN you can also view or download all result lists. There will be no printed lists at the race office or in the press area!

All results/lists will be available on the MX Masters website after the event!



Transponders

Transponders can be borrowed for a fee of **20,-€ plus 10,-€ deposit** per weekend during administrative checks.

After the races transponders are taken back at the race office. Licenses are returned and prize money if paid out at the race office as well.

PITBIKES

Only teams with a team enrolment are allowed to use a pitbike (marked with a valid pitbike sticker) at the paddock.

For all others, pit biking is prohibited. The organizer and the ADAC will control compliance with the ban.

Pitbike Areas

 Paddock to prestart and document check 🗙 – Infield

The organizer reserves the right to individually prohibit the Pitbike in case of abuse or recklessness.

SERVICE

Servicepartner

The following ADAC service partners will be at your disposal on the event site:

- Bridgestone Reifenservice
- Mefo Rennservice
- Pepper Motorsport
- ORS Odenthal Racing Service
- R.R. Racing Suspension
- Mototech

Disposal of Caravan Toilet

Disposal of mobile toilets/camper van toilets is not possible on the site.

PRIZE MONEY

Prize Money

The payout takes place on **Sunday from 13.30 o'clock** at the **race office**. Riders will also receive their licenses back.

Annual Prize Money

The annual prize money will be paid to all riders by a bank transfer for the first time. At the end of September you will receive further information about the prize money payment as well as the reimbursement of the entry fee paid before Corona. Eligible for payment of the annual prize money are riders of all classes who have participated in both events.

Masks are mandatory in these areas. Please make sure that the mask is worn correctly and that the minimum distance of 1,5 m is kept.



GENERAL INFORMATION

A Test Track

The test track can be found between cleaning-site and medical tent.

Wasser

Water is available near the ADAC truck.

<mark>Pit Radio</mark>

Pit radio between rider and pit is prohibited by the DMSB!

Important

While working on the motorcycle an underlying pad is a requirement. Cleaning work on motorcycles is allowed in the designated cleaning-site only.

Truck Washing Station

Truck washing stations along your route can be found at <u>www.lkw-waschanlagen.com</u>.