

ADAC GT Masters

Result List Race 2



Provisional

Circuit Zandvoort, Length: 4307m

Air temperature: 21.54°C

Track temperature: 25.96°C

Weather condition: Dry

Reg. Nr.: KNAF 0304.19.255

Sunday, August 11, 2019 13:05:00

started : 31 classified : 29 not classified : 2

	Drivers	Team	Car	Laps	Total Time	Gap	Kph	Lap	Time	Kph
1	28 R.Feller(CHE)(J)/D.Vanhoor(BEL)	MontaplastbyLand-Motorsport(DEU)	Audi R8 LMS GT3	36	1:03:18.022		146.9	3	1:37.926	158.3
2	29 M.Hofer(AUT)(J)/C.Mies(DEU)	MontaplastbyLand-Motorsport(DEU)	Audi R8 LMS GT3	36	1:03:20.436	2.414	146.7	2	1:37.900	158.3
3	48 F.Vettel(DEU)(J)/P.Ellis(GBR)	MANN-FILTER Team HTP(DEU)	Mercedes-AMG GT3	36	1:03:25.734	7.712	146.6	3	1:38.106	158.0
4	82 R.Ineichen(CHE)(T)/F.Perera(FRA)	ORANGE1 by GRT Grasser(AUT)	LamborghiniHuracanGT3E	36	1:03:26.726	8.704	146.5	4	1:38.067	158.1
5	2 L.Stolz(DEU)/M.Engel(DEU)	TOKSPORT WRT(DEU)	Mercedes-AMG GT3	36	1:03:27.775	9.753	146.5	3	1:38.022	158.1
6	63 M.Bortolotti(ITA)/C.Engelhart(DEU)	ORANGE1 by GRT Grasser(AUT)	LamborghiniHuracanGT3E	36	1:03:28.007	9.985	146.5	3	1:38.375	157.6
7	19 M.Beretta(ITA)(J)/M.Mapelli(ITA)	ORANGE1 by GRT Grasser(AUT)	LamborghiniHuracanGT3E	36	1:03:31.232	13.210	146.4	3	1:38.360	157.6
8	24 M.Ortmann(DEU)(J)/M.Winkelhock(DEU)	BWT Mücke Motorsport(DEU)	Audi R8 LMS GT3	36	1:03:32.489	14.467	146.4	3	1:38.596	157.2
9	31 P.Niederhauser(CHE)/K.van der Linde(ZAF)	HCB-Rutronik-Racing	Audi R8 LMS GT3	36	1:03:33.014	14.992	146.4	3	1:38.614	157.2
10	17 T.Bernhard(DEU)/K.Bachler(AUT)	KÜS TEAM75 Bernhard(DEU)	Porsche 911 GT3 R	36	1:03:33.347	15.325	146.4	3	1:38.758	157.0
11	33 F.Salaquarda(CZE)/F.Stippler(DEU)	Team ISR(CZE)	Audi R8 LMS GT3	36	1:03:35.960	17.938	146.3	3	1:38.703	157.0
12	7 L.Ludwig(DEU)/S.Asch(DEU)	HB Racing(AUT)	Ferrari 488 GT3	36	1:03:36.254	18.232	146.4	4	1:38.976	156.6
13	26 N.Rogivue(CHE)(J)/F.Vervisch(BEL)	BWT Mücke Motorsport(DEU)	Audi R8 LMS GT3	36	1:03:42.246	24.224	146.1	3	1:38.752	157.0
14	25 J.Schmidt(CHE)(J)/C.Haase(DEU)	BWT Mücke Motorsport(DEU)	Audi R8 LMS GT3	36	1:03:44.243	26.221	146.0	4	1:38.944	156.7
15	18 A.de Leener(BEL)/M.Cairoli(ITA)	KÜS TEAM75 Bernhard(DEU)	Porsche 911 GT3 R	36	1:03:51.747	33.725	145.8	3	1:39.094	156.4
16	21 J.Bleekemolen(NLD)/J.Eriksson(SWE)	TeamZAKSPEEDBKKMobilOilRacing	Mercedes-AMG GT3	36	1:03:52.108	34.086	145.8	18	1:39.480	155.8
17	1 R.Renauer(DEU)/T.Preining(AUT)	Precote Herberth Motorsport(DEU)	Porsche 911 GT3 R	36	1:03:52.406	34.384	145.9	4	1:39.307	156.1
18	12 M.Drudi(ITA)(J)/F.Spengler(DEU)	EFP Car Collection by TECE	Audi R8 LMS GT3	36	1:03:52.871	34.849	145.9	22	1:39.693	155.5
19	8 D.Marschall(DEU)(J)/C.Schreiner(DEU)(J)	HCB-Rutronik-Racing	Audi R8 LMS GT3	36	1:03:53.284	35.262	145.9	16	1:38.970	156.6
20	77 M.Pommer(DEU)/M.Kirchhöfer(DEU)	Callaway Competition(DEU)	Corvette C7 GT3-R	36	1:03:53.788	35.766	145.6	3	1:38.874	156.8
21	47 I.Dontje(NLD)/M.Götz(DEU)	MANN-FILTER Team HTP(DEU)	Mercedes-AMG GT3	36	1:03:54.082	36.060	145.6	4	1:38.804	156.9
22	11 E.Erhart(DEU)/P.Kaffer(DEU)	EFP Car Collection by TECE	Audi R8 LMS GT3	36	1:04:06.775	48.753	145.3	5	1:39.760	155.4
23	20 M.Wishofer(AUT)(J)/K.Snoeks(NLD)	TeamZAKSPEEDBKKMobilOilRacing	Mercedes-AMG GT3	36	1:04:07.423	49.401	145.2	5	1:39.919	155.1
24	36 M.Dienst(DEU)(J)/A.Read(AUS)(J)	Schütz Motorsport(DEU)	Mercedes-AMG GT3	36	1:04:07.790	49.768	145.3	16	1:40.060	154.9
25	69 L.Luhr(DEU)/M.Holzer(DEU)	Iron Force Racing	Porsche 911 GT3 R	36	1:04:08.142	50.120	145.2	4	1:39.004	156.6
26	3 R.Lips(CHE)(T)/M.Hackländer(DEU)	Aust Motorsport(DEU)	Audi R8 LMS GT3	36	1:04:16.764	58.742	145.0	5	1:39.470	155.8
27	71 M.Paul(DEU)(J)/W.Tregurtha(GBR)(J)	T3 Motorsport	Audi R8 LMS GT3	36	1:04:23.059	1:05.037	144.7	5	1:39.592	155.6
28	4 A.Hoti(DEU)(J)/S.Tribaudini(FRA)(T)	Aust Motorsport(DEU)	Audi R8 LMS GT3	36	1:04:37.901	1:19.879	144.2	5	1:39.882	155.2
29	99 E.Perez Companc(ARG)(J)/D.Keilwitz(DEU)	PROpeak Performance	AstonMartinVantageAMR(36	1:04:49.950	1:31.928	143.6	3	1:39.824	155.3
Not classified										
14	N.Sylvest(DNK)(J)/J.Klingmann(DEU)	MRS GT-Racing(DEU)	BMW M6 GT3	24	44:08.366	12 LAPS	140.5	4	1:39.505	155.8
13	S.Barth(DEU)(T)/D.Jahn(DEU)	RWT Racing(AUT)	Corvette C7 GT3-R	7	11:53.148	29 LAPS	154.8	3	1:39.758	155.4

Fastest lap of the race. Car 29 driver Christopher Mies on lap 2. Time 1:37.900, average speed 158.3 km/h.

Subject to final scrutineering!

Publication time:

Clerk of the Course: Bobbe Veldkamp

Timekeeper: Steffen Ruhl

ver: 1.0

www.adac.de/motorsport

Page 1/ 1 printed: 11.8.2019 14:18

ADAC Vorteilswelt

Audi Sport

motorsport

CAMP DAVID

DEKRA

Castrol

Herrenausstatter.de

KÄRCHER

kfzteile24

KÜHNE+NAGEL

PIRELLI

postcon

IRB RACING

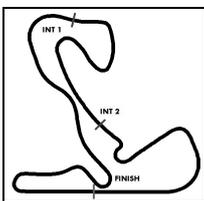
RAVENOL

Sport Bild

WINN BUSCH

DMSB

2019 INTERNATIONAL SERIES



ADAC GT Masters



Sector List Race 2

Provisional

Reg. Nr.: KNAF 0304.19.255

Sunday, August 11, 2019 13:05:00

Circuit Zandvoort, Length: 4307m

Air temperature: 21.54°C

Track temperature: 25.96°C

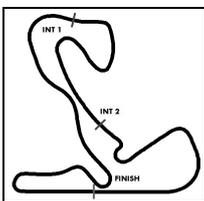
Weather condition: Dry

Lap	Time	SE1	SP1	SE2	SP2	SE3	SP3	TSP	Lap	Time	SE1	SP1	SE2	SP2	SE3	SP3	TSP
1 Renauer, DEU / Preining, AUT									theoretical besttime: 1:39.114								
1	1:54.072	55.519	186	27.765	208	30.788	242	226	19	1:39.845	43.653	198	26.622	209	29.570	242	254
2	1:40.593	44.020	197	26.315	208	30.258	243	255	20	1:40.012	43.785	200	26.570	209	29.657	241	254
3	1:40.104	43.475	196	26.526	212	30.103	244	256	21	1:40.015	43.792	198	26.491	211	29.732	242	254
4	1:39.307	43.359	199	26.185	212	29.763	242	257	22	1:40.187	43.871	196	26.511	211	29.805	243	255
5	1:39.863	43.800	195	26.333	212	29.730	242	257	23	1:40.272	43.921	198	26.579	210	29.772	243	255
6	1:40.305	43.787	194	26.315	213	30.203	240	256	24	1:40.902	44.109	196	26.558	210	30.235	241	256
7	1:40.981	44.491	195	26.581	210	29.909	242	255	25	1:41.028	44.561	197	26.688	211	29.779	243	254
8	1:42.571	44.204	193	26.732	177	31.635	219	246	26	1:40.438	44.168	198	26.558	211	29.712	243	257
9	2:20.785	1:01.069	92	38.850	133	40.866	128	223	27	1:41.097	44.080	196	26.633	211	30.384	241	256
10	2:27.692	1:06.375	87	39.417	130	41.900	130	144	28	1:41.140	44.386	196	26.644	211	30.110	242	255
11	2:14.389	1:02.925	158	35.325	96	36.139	242	170	29	1:41.069	44.370	198	26.640	211	30.059	242	254
12	1:40.786	44.375	193	26.463	211	29.948	242	257	30	1:42.105	44.372	197	26.886	211	30.847	242	255
13	1:40.180	43.927	196	26.409	212	29.844	242	256	31	1:41.249	44.565	197	26.712	210	29.972	242	253
14	1:40.769	44.182	193	26.414	209	30.173	243	255	32	1:41.019	44.259	197	26.695	211	30.065	242	254
15	1:47.361	44.075	194	26.461	209	36.825	58	257	33	1:40.827	44.331	197	26.579	212	29.917	243	253
16	2:48.797	1:52.502	198	26.496	209	29.799	243		34	1:40.784	44.197	198	26.599	211	29.988	242	256
17	1:40.201	43.860	198	26.578	209	29.763	241	254	35	1:40.963	44.288	198	26.677	211	29.998	242	255
18	1:39.467	43.584	197	26.298	210	29.585	243	253	36	1:41.231	44.355	196	26.589	212	30.287	242	255

Lap	Time	SE1	SP1	SE2	SP2	SE3	SP3	TSP	Lap	Time	SE1	SP1	SE2	SP2	SE3	SP3	TSP
2 Stolz, DEU / Engel, DEU									theoretical besttime: 1:38.001								
1	1:45.227	49.639	195	26.064	209	29.524	240	223	19	1:39.707	43.894	194	26.215	211	29.598	240	250
2	1:38.426	43.335	197	25.874	210	29.217	240	254	20	1:41.538	45.011	194	26.702	209	29.825	239	252
3	1:38.022	43.028	196	25.779	210	29.215	242	254	21	1:40.456	44.045	195	26.476	209	29.935	242	251
4	1:38.429	43.163	197	25.930	209	29.336	240	254	22	1:40.310	44.165	196	26.422	210	29.723	243	251
5	1:38.480	43.168	197	26.118	209	29.194	242	254	23	1:40.135	43.875	197	26.400	209	29.860	241	252
6	1:38.679	43.250	196	26.109	211	29.320	241	255	24	1:40.497	43.942	194	26.549	211	30.006	241	254
7	1:38.878	43.289	196	26.026	211	29.563	240	254	25	1:40.827	43.954	196	26.870	209	30.003	241	252
8	1:40.731	43.299	195	26.032	210	31.400	178	253	26	1:40.876	44.524	193	26.483	210	29.869	241	252
9	2:23.166	1:06.160	114	36.520	120	40.486	162	146	27	1:40.500	44.024	195	26.621	210	29.855	240	251
10	2:26.857	1:08.648	112	36.418	154	41.791	162	105	28	1:39.891	43.787	197	26.334	209	29.770	241	254
11	2:25.677	1:05.850	119	38.079	102	41.748	237	156	29	1:40.417	43.930	196	26.419	210	30.068	241	254
12	1:38.978	43.583	197	25.944	210	29.451	242	251	30	1:40.132	43.967	196	26.383	210	29.782	241	250
13	1:38.947	43.353	197	26.178	211	29.416	240	254	31	1:39.981	43.886	197	26.312	209	29.783	240	254
14	1:39.129	43.429	196	26.166	211	29.534	240	254	32	1:40.007	43.884	197	26.396	210	29.727	241	252
15	1:39.069	43.439	196	26.206	211	29.424	241	254	33	1:39.836	43.900	197	26.347	211	29.589	241	252
16	1:46.234	43.582	196	26.208	210	36.444	58	254	34	1:39.749	43.771	198	26.337	211	29.641	242	252
17	2:47.755	1:52.276	198	26.092	208	29.387	241		35	1:40.275	43.905	196	26.519	209	29.851	241	254
18	1:39.455	43.700	195	26.171	209	29.584	240	252	36	1:40.502	43.995	196	26.412	210	30.095	208	254

Lap	Time	SE1	SP1	SE2	SP2	SE3	SP3	TSP	Lap	Time	SE1	SP1	SE2	SP2	SE3	SP3	TSP
3 Lips, CHE / Hackländer, DEU									theoretical besttime: 1:39.470								
1	1:54.782	56.238	187	27.552	208	30.992	241	219	19	2:52.136	1:54.781	196	26.908	207	30.447	240	
2	1:41.118	44.274	196	26.583	211	30.261	241	256	20	1:41.526	44.482	195	26.695	209	30.349	242	252
3	1:40.557	44.246	195	26.374	211	29.937	242	254	21	1:41.097	44.206	197	26.516	210	30.375	241	256
4	1:40.881	44.001	197	26.294	212	30.586	242	257	22	1:42.238	44.730	195	26.819	211	30.689	240	254
5	1:39.470	43.604	196	26.161	210	29.705	243	255	23	1:42.348	44.842	197	27.273	209	30.233	240	255
6	1:40.157	43.927	196	26.366	210	29.864	243	258	24	1:43.051	44.553	197	27.535	207	30.963	240	255
7	1:40.755	44.020	197	27.010	209	29.725	243	257	25	1:41.616	44.435	194	26.879	211	30.302	240	255
8	1:42.946	44.248	194	26.933	178	31.765	231	257	26	1:41.158	44.124	197	26.794	211	30.240	241	255
9	2:21.441	1:01.681	79	38.884	141	40.876	111	173	27	1:40.939	44.104	197	26.762	212	30.073	241	255
10	2:28.458	1:05.637	79	39.746	116	43.075	137	142	28	1:42.129	45.210	197	26.691	211	30.228	242	252
11	2:11.528	1:01.896	127	34.281	91	35.351	245	144	29	1:41.940	44.262	197	26.724	209	30.954	238	255
12	1:41.734	44.776	196	26.708	210	30.250	244	251	30	1:41.540	44.278	197	26.724	210	30.538	239	252
13	1:40.373	43.757	196	26.539	210	30.077	244	258	31	1:42.030	45.090	194	26.895	210	30.045	240	252
14	1:40.382	44.139	194	26.476	209	29.767	244	257	32	1:41.424	44.357	196	26.839	211	30.228	240	253
15	1:40.364	43.926	197	26.471	210	29.967	244	258	33	1:41.212	44.477	197	26.510	210	30.225	241	252
16	1:40.415	44.083	197	26.487	209	29.845	243	257	34	1:41.557	44.464	196	26.847	210	30.246	240	254
17	1:41.723	43.858	197	26.968	211	30.897	241	258	35	1:42.066	44.642	196	27.088	211	30.336	239	254
18	1:47.077	43.717	197	26.723	210	36.637	58	256	36	1:42.596	44.757	195	27.246	210	30.593	239	253





ADAC GT Masters

Sector List Race 2



Provisional

Circuit Zandvoort, Length: 4307m

Air temperature: 21.54°C

Track temperature: 25.96°C

Weather condition: Dry

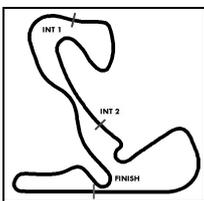
Reg. Nr.: KNAF 0304.19.255

Sunday, August 11, 2019 13:05:00

Lap	Time	SE1	SP1	SE2	SP2	SE3	SP3	TSP	Lap	Time	SE1	SP1	SE2	SP2	SE3	SP3	TSP
4 Hoti, DEU / Tribaudini, FRA									theoretical besttime: 1:39.767								
1	1:55.110	55.888	189	28.260	195	30.962	242	221	19	1:48.582	44.063	194	26.795	209	37.724	57	254
2	1:40.937	44.248	193	26.662	207	30.027	241	251	20	2:57.776	1:59.234	184	27.385	209	31.157	237	
3	1:40.813	44.363	195	26.719	209	29.731	242	242	21	1:43.649	45.339	193	27.180	209	31.130	237	251
4	1:40.978	44.016	197	26.626	210	30.336	242	255	22	1:42.689	44.769	194	26.970	209	30.950	237	251
5	1:39.882	43.892	195	26.354	209	29.636	242	255	23	1:42.648	44.955	195	27.076	208	30.617	238	252
6	1:39.899	43.777	195	26.389	210	29.733	242	255	24	1:42.958	44.997	192	27.096	209	30.865	236	251
7	1:40.643	44.016	194	26.690	209	29.937	243	255	25	1:42.523	45.006	194	26.925	209	30.592	237	251
8	1:44.394	44.215	194	27.851	147	32.328	217	256	26	1:42.390	44.853	194	26.804	209	30.733	236	251
9	2:20.197	1:00.592	77	38.699	145	40.906	123	191	27	1:42.572	44.881	195	27.030	209	30.661	238	251
10	2:28.974	1:05.670	75	39.760	111	43.544	122	121	28	1:42.914	45.194	195	26.968	209	30.752	237	252
11	2:10.931	1:01.191	130	34.318	85	35.422	241	177	29	1:42.401	45.027	196	26.827	209	30.547	237	251
12	1:41.571	44.545	197	26.635	211	30.391	241	255	30	1:42.594	44.958	196	27.036	209	30.600	238	251
13	1:40.418	43.942	195	26.538	210	29.938	241	257	31	1:42.511	44.883	197	27.012	209	30.616	237	252
14	1:40.444	43.972	193	26.598	209	29.874	242	256	32	1:42.250	44.551	197	26.995	209	30.704	237	251
15	1:41.607	44.661	195	26.632	209	30.314	240	257	33	1:42.139	44.744	197	26.817	210	30.578	238	251
16	1:40.946	44.139	194	26.805	208	30.002	239	255	34	1:42.363	44.803	197	27.005	209	30.555	237	251
17	1:41.135	44.341	194	26.897	208	29.897	241	254	35	1:41.968	44.542	197	26.875	209	30.551	237	252
18	1:41.110	44.337	192	26.997	208	29.776	239	255	36	1:42.985	44.940	195	27.238	209	30.807	237	251

Lap	Time	SE1	SP1	SE2	SP2	SE3	SP3	TSP	Lap	Time	SE1	SP1	SE2	SP2	SE3	SP3	TSP
7 Ludwig, DEU / Asch, DEU									theoretical besttime: 1:38.845								
1	1:50.111	52.723	191	27.242	213	30.146	246	210	19	1:40.474	43.723	196	26.478	212	30.273	242	255
2	1:39.153	43.478	199	26.092	214	29.583	245	260	20	1:41.692	44.772	195	26.886	211	30.034	244	254
3	1:39.162	43.552	197	26.032	214	29.578	245	258	21	1:39.957	43.770	195	26.439	213	29.748	242	257
4	1:38.976	43.412	196	26.024	214	29.540	243	257	22	1:40.473	44.060	193	26.456	212	29.957	245	256
5	1:39.090	43.540	197	26.089	213	29.461	246	257	23	1:39.974	43.697	196	26.416	212	29.861	243	255
6	1:39.481	43.586	196	26.265	215	29.630	244	258	24	1:41.320	43.943	197	26.469	211	30.908	242	255
7	1:39.667	43.521	196	26.182	214	29.964	246	258	25	1:40.954	44.093	196	26.555	213	30.306	238	254
8	1:40.453	43.405	197	26.273	213	30.775	186	257	26	1:40.337	43.936	195	26.436	212	29.965	244	252
9	2:24.036	1:05.819	83	37.784	116	40.433	162	151	27	1:41.265	44.749	194	26.507	213	30.009	244	256
10	2:27.125	1:08.076	94	36.496	121	42.553	192	123	28	1:39.937	44.040	194	26.401	213	29.496	242	256
11	2:20.059	1:05.232	117	36.718	90	38.109	244	156	29	1:39.113	43.514	198	26.175	212	29.424	244	255
12	1:39.445	43.500	196	26.266	212	29.679	244	256	30	1:39.122	43.439	196	26.267	212	29.416	244	257
13	1:39.723	43.762	194	26.388	213	29.573	246	256	31	1:39.710	43.736	195	26.423	212	29.551	241	255
14	1:39.664	43.678	197	26.243	212	29.743	246	258	32	1:39.897	43.849	197	26.354	213	29.694	241	255
15	1:39.697	43.537	196	26.087	211	30.073	244	258	33	1:39.661	43.650	195	26.398	213	29.613	243	255
16	1:39.932	43.586	196	26.300	211	30.046	244	257	34	1:39.937	43.869	197	26.381	211	29.687	246	255
17	1:46.228	43.533	196	26.254	212	36.441	59	257	35	1:40.070	43.846	197	26.381	213	29.843	239	257
18	2:48.533	1:52.793	196	26.113	212	29.627	242		36	1:41.826	44.173	194	27.154	215	30.499	230	256

Lap	Time	SE1	SP1	SE2	SP2	SE3	SP3	TSP	Lap	Time	SE1	SP1	SE2	SP2	SE3	SP3	TSP
8 Marschall, DEU / Schreiner, DEU									theoretical besttime: 1:38.795								
1	1:55.872	56.940	191	27.524	195	31.408	238	210	19	1:40.181	44.203	197	26.490	211	29.488	243	256
2	1:40.758	44.366	194	26.346	209	30.046	241	252	20	1:40.480	43.600	196	26.510	210	30.370	239	257
3	1:41.083	44.350	194	26.498	208	30.235	240	251	21	1:39.627	43.720	198	26.401	210	29.506	242	255
4	1:40.757	44.303	196	26.422	209	30.032	241	253	22	1:39.735	43.546	197	26.391	210	29.798	243	256
5	1:40.421	43.968	194	26.404	209	30.049	241	256	23	1:40.183	43.788	196	26.562	210	29.833	242	257
6	1:40.865	44.085	195	26.642	210	30.138	240	255	24	1:39.890	43.556	197	26.653	210	29.681	242	255
7	1:40.725	44.061	196	26.557	210	30.107	241	254	25	1:39.838	43.792	198	26.434	211	29.612	243	255
8	1:43.978	45.044	195	26.891	197	32.043	235	242	26	1:40.023	43.759	197	26.543	211	29.721	244	257
9	2:19.161	59.508	83	39.199	118	40.454	109	203	27	1:40.529	43.738	196	26.574	211	30.217	242	258
10	2:28.945	1:05.439	69	39.797	113	43.709	108	115	28	1:41.160	44.319	196	26.721	211	30.120	243	258
11	2:11.127	1:01.228	139	34.275	95	35.624	238	179	29	1:41.083	44.307	195	26.597	213	30.179	243	258
12	1:41.830	44.714	194	26.691	209	30.425	240	253	30	1:41.846	44.220	195	26.877	211	30.749	240	258
13	1:41.224	44.232	195	26.712	209	30.280	240	255	31	1:41.498	44.800	195	26.701	211	29.997	243	254
14	1:49.952	44.732	195	26.887	210	38.333	58	255	32	1:40.959	44.166	196	26.767	212	30.026	243	257
15	2:47.929	1:52.185	197	26.310	210	29.434	243		33	1:40.942	44.303	194	26.767	213	29.872	244	257
16	1:38.970	43.156	197	26.323	210	29.491	241	256	34	1:40.662	44.091	197	26.697	212	29.874	244	258
17	1:39.213	43.574	198	26.309	210	29.330	243	256	35	1:41.042	44.281	196	26.637	211	30.124	243	257
18	1:39.482	43.517	198	26.408	210	29.557	243	256	36	1:41.314	44.211	197	26.628	213	30.475	244	258



ADAC GT Masters



Sector List Race 2

Provisional

Reg. Nr.: KNAF 0304.19.255

Sunday, August 11, 2019 13:05:00

Circuit Zandvoort, Length: 4307m

Air temperature: 21.54°C

Track temperature: 25.96°C

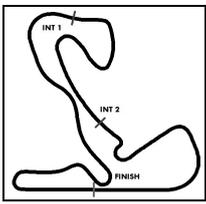
Weather condition: Dry

Lap	Time	SE1	SP1	SE2	SP2	SE3	SP3	TSP	Lap	Time	SE1	SP1	SE2	SP2	SE3	SP3	TSP
11 Erhart, DEU / Kaffer, DEU									theoretical besttime: 1:39.760								
1	1:53.049	54.385	174	27.461	210	31.203	241	221	19	2:51.528	1:54.312	192	26.822	207	30.394	239	
2	1:40.671	44.152	196	26.518	209	30.001	242	254	20	1:41.962	44.925	193	26.711	208	30.326	239	252
3	1:40.024	43.869	197	26.371	209	29.784	243	255	21	1:41.878	44.534	194	26.680	210	30.664	237	253
4	1:40.019	43.901	194	26.410	210	29.708	242	256	22	1:42.224	44.787	192	26.701	209	30.736	239	251
5	1:39.760	43.793	196	26.300	210	29.667	244	255	23	1:42.048	44.903	192	26.867	207	30.278	239	253
6	1:40.447	43.872	197	26.340	211	30.235	240	257	24	1:40.919	44.368	194	26.487	209	30.064	240	252
7	1:40.937	44.484	196	26.633	208	29.820	244	254	25	1:41.102	44.545	193	26.614	209	29.943	239	254
8	1:42.340	44.239	194	26.655	187	31.446	235	249	26	1:40.990	44.575	194	26.456	209	29.959	240	252
9	2:20.917	1:01.091	88	38.677	128	41.149	119	238	27	1:40.664	44.160	194	26.630	208	29.874	239	252
10	2:27.597	1:06.227	83	39.412	136	41.958	137	147	28	1:41.016	44.333	193	26.715	209	29.968	239	253
11	2:14.757	1:03.014	155	35.039	101	36.704	239	176	29	1:40.835	44.282	196	26.533	209	30.020	238	253
12	1:40.584	44.206	195	26.520	210	29.858	243	251	30	1:41.055	44.416	196	26.639	209	30.000	240	254
13	1:40.347	43.939	196	26.495	211	29.913	241	257	31	1:41.593	44.747	194	26.709	209	30.137	239	254
14	1:40.633	44.020	194	26.414	209	30.199	243	255	32	1:41.164	44.467	195	26.515	210	30.182	238	252
15	1:40.512	44.110	196	26.406	209	29.996	241	256	33	1:41.270	44.424	195	26.650	209	30.196	238	252
16	1:40.521	43.870	195	26.646	210	30.005	242	255	34	1:41.211	44.506	194	26.539	209	30.166	240	252
17	1:42.256	44.285	191	27.829	209	30.142	241	257	35	1:40.906	44.223	195	26.534	209	30.149	239	252
18	1:47.784	43.984	195	26.572	208	37.228	58	254	36	1:41.255	44.312	196	26.821	209	30.122	238	252

12 Drudi, ITA / Spengler, DEU									theoretical besttime: 1:39.472								
1	1:53.882	54.737	178	28.633	207	30.512	239	202	19	1:39.872	43.783	195	26.499	208	29.590	243	255
2	1:41.473	43.973	195	26.632	207	30.868	238	252	20	1:42.003	45.591	187	26.735	207	29.677	241	256
3	1:40.179	43.784	194	26.337	207	30.058	240	252	21	1:40.009	43.915	196	26.411	209	29.683	242	254
4	1:39.957	43.777	197	26.429	208	29.751	241	254	22	1:39.693	43.675	196	26.476	209	29.542	244	254
5	1:40.184	43.919	193	26.388	207	29.877	240	254	23	1:39.880	43.756	197	26.446	209	29.678	243	256
6	1:40.426	43.856	193	26.653	208	29.917	239	254	24	1:40.033	43.778	196	26.366	209	29.889	242	256
7	1:40.731	44.135	193	26.397	208	30.199	241	254	25	1:40.617	44.156	194	26.547	211	29.914	240	255
8	1:42.187	44.253	193	26.530	202	31.404	235	252	26	1:40.424	44.033	197	26.506	211	29.885	243	256
9	2:21.771	1:01.993	78	38.595	148	41.183	112	191	27	1:40.897	44.062	195	26.570	211	30.265	242	257
10	2:27.735	1:05.484	87	39.674	121	42.577	154	140	28	1:41.127	44.406	195	26.633	211	30.088	244	254
11	2:13.335	1:02.254	160	34.856	96	36.225	237	123	29	1:41.139	44.398	196	26.692	211	30.049	242	254
12	1:40.762	44.347	194	26.436	208	29.979	241	252	30	1:41.931	44.299	196	26.899	210	30.733	242	257
13	1:40.443	44.160	193	26.430	209	29.853	241	254	31	1:41.380	44.725	194	26.688	212	29.967	242	252
14	1:47.558	44.002	194	26.440	207	37.116	58	254	32	1:40.977	44.207	195	26.639	212	30.131	243	255
15	2:48.766	1:52.583	194	26.405	207	29.778	241		33	1:40.927	44.362	196	26.744	211	29.821	242	255
16	1:39.954	43.717	195	26.436	209	29.801	241	254	34	1:40.750	44.236	195	26.569	210	29.945	242	255
17	1:39.844	43.660	196	26.468	209	29.716	242	254	35	1:41.032	44.369	195	26.652	211	30.011	242	251
18	1:39.732	43.789	196	26.270	209	29.673	242	255	36	1:41.261	44.325	196	26.694	211	30.242	242	255

13 Barth, DEU / Jahn, DEU									theoretical besttime: 1:39.613								
1	1:52.555	55.003	191	27.590	209	29.962	245	238	5	1:40.086	44.099	193	26.223	214	29.764	244	256
2	1:40.431	44.118	197	26.214	211	30.099	244	257	6	1:40.085	43.750	199	26.412	211	29.923	245	252
3	1:39.758	43.689	198	26.166	211	29.903	245	258	7	1:40.206	44.018	199	26.227	214	29.961	238	257
4	1:40.027	44.082	198	26.187	215	29.758	244	258	8								143

14 Sylvest, DNK / Klingmann, DEU									theoretical besttime: 1:39.392								
1	1:51.081	53.509	191	27.369	207	30.203	244	231	13	1:40.055	43.867	198	26.535	212	29.653	245	255
2	1:39.892	44.106	197	26.200	213	29.586	244	246	14	1:40.056	43.887	202	26.466	213	29.703	245	258
3	1:39.642	43.797	196	26.273	212	29.572	244	252	15	1:40.197	43.992	199	26.469	212	29.736	244	257
4	1:39.505	43.742	200	26.313	212	29.450	245	254	16	1:40.599	44.120	200	26.668	211	29.811	244	255
5	1:39.603	43.772	200	26.267	212	29.564	244	256	17	1:40.634	44.119	200	26.634	212	29.881	243	258
6	1:39.940	43.816	200	26.514	212	29.610	244	255	18	1:47.038	44.070	198	26.572	212	36.396	59	256
7	1:39.931	43.778	199	26.504	212	29.649	244	259	19	3:04.948	2:08.006	195	26.817	211	30.125	243	
8	1:40.459	43.863	199	26.450	212	30.146	203	257	20	1:41.445	44.764	196	26.739	213	29.942	244	253
9	2:23.966	1:05.084	87	37.732	89	41.150	164	149	21	1:40.830	44.357	197	26.692	213	29.781	245	256
10	2:27.151	1:06.729	83	37.790	174	42.632	168	125	22	1:40.765	44.154	198	26.624	215	29.987	243	257
11	2:17.437	1:03.693	133	36.258	93	37.486	244	204	23	1:41.095	44.326	196	26.730	213	30.039	245	257
12	1:40.398	44.165	200	26.511	211	29.722	245	248	24	1:51.699	45.932	194	27.181	213	38.586	59	255



ADAC GT Masters

Sector List Race 2

Provisional



Circuit Zandvoort, Length: 4307m

Air temperature: 21.54°C

Track temperature: 25.96°C

Weather condition: Dry

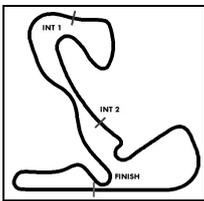
Reg. Nr.: KNAF 0304.19.255

Sunday, August 11, 2019 13:05:00

Lap	Time	SE1	SP1	SE2	SP2	SE3	SP3	TSP	Lap	Time	SE1	SP1	SE2	SP2	SE3	SP3	TSP
17 Bernhard, DEU / Bachler, AUT									theoretical besttime: 1:38.587								
1	1:47.818	51.101	193	26.701	206	30.016	242	224	19	1:39.469	43.692	196	26.286	210	29.491	241	252
2	1:38.877	43.543	198	25.887	211	29.447	242	255	20	1:40.767	44.203	194	26.410	206	30.154	241	254
3	1:38.758	43.345	198	26.058	210	29.355	242	252	21	1:39.957	43.793	197	26.467	210	29.697	241	254
4	1:39.242	43.595	196	26.251	210	29.396	241	254	22	1:40.239	43.832	196	26.750	210	29.657	242	254
5	1:39.134	43.514	196	26.188	209	29.432	241	254	23	1:40.182	43.977	194	26.384	210	29.821	241	255
6	1:39.297	43.490	197	26.284	210	29.523	241	255	24	1:40.504	43.912	196	26.742	210	29.850	242	252
7	1:39.244	43.638	196	26.185	210	29.421	241	255	25	1:40.450	43.946	196	26.579	211	29.925	241	255
8	1:40.050	43.623	195	26.324	209	30.103	235	254	26	1:40.510	44.011	196	26.652	210	29.847	243	251
9	2:22.382	1:05.356	101	37.354	116	39.672	189	139	27	1:40.523	43.974	196	26.563	211	29.986	241	251
10	2:26.944	1:08.719	92	36.898	132	41.327	175	113	28	1:40.695	44.033	195	26.706	209	29.956	241	254
11	2:22.534	1:05.957	142	37.482	90	39.095	242	152	29	1:40.126	43.970	195	26.437	211	29.719	242	254
12	1:40.165	44.114	196	26.472	211	29.579	243	248	30	1:40.247	43.877	197	26.567	210	29.803	241	255
13	1:39.419	43.550	198	26.234	212	29.635	242	255	31	1:40.129	43.961	197	26.501	210	29.667	242	254
14	1:39.555	43.696	195	26.271	210	29.588	242	255	32	1:40.823	44.123	196	26.600	210	30.100	242	255
15	1:39.636	43.745	194	26.352	209	29.539	241	255	33	1:40.362	44.079	197	26.465	210	29.818	241	254
16	1:46.237	43.800	194	26.282	210	36.155	57	254	34	1:40.291	44.010	196	26.466	211	29.815	242	254
17	2:48.339	1:52.457	197	26.218	209	29.664	239		35	1:40.316	43.939	196	26.553	209	29.824	243	251
18	1:39.762	43.864	194	26.228	209	29.670	241	251	36	1:40.364	43.955	194	26.505	210	29.904	242	256

18 de Leener, BEL / Cairoli, ITA									theoretical besttime: 1:38.897								
1	1:50.459	52.998	190	27.183	207	30.278	241	224	19	1:46.168	43.538	194	26.305	208	36.325	58	252
2	1:39.277	43.667	194	26.043	210	29.567	240	251	20	2:51.360	1:54.417	195	26.814	209	30.129	239	
3	1:39.094	43.553	195	26.101	208	29.440	240	253	21	1:41.297	44.966	195	26.476	210	29.855	239	251
4	1:39.101	43.443	197	26.094	210	29.564	239	253	22	1:41.344	44.208	195	26.934	209	30.202	238	252
5	1:39.138	43.621	197	26.016	209	29.501	242	253	23	1:41.344	44.722	194	26.607	209	30.015	240	250
6	1:39.326	43.526	196	26.134	210	29.666	242	254	24	1:41.145	44.467	193	26.600	208	30.078	240	251
7	1:39.641	43.481	197	26.285	209	29.875	241	255	25	1:41.070	44.323	195	26.763	209	29.984	238	252
8	1:40.993	43.620	197	26.271	210	31.102	182	254	26	1:40.520	44.154	197	26.564	209	29.802	240	251
9	2:24.108	1:05.534	81	38.097	105	40.477	161	143	27	1:41.392	44.619	194	26.734	209	30.039	238	252
10	2:27.174	1:08.004	84	37.100	130	42.070	186	106	28	1:41.124	44.423	194	26.596	208	30.105	240	251
11	2:19.461	1:05.051	107	36.563	89	37.847	241	156	29	1:40.914	44.394	194	26.712	208	29.808	240	252
12	1:39.546	43.699	195	26.281	207	29.566	240	254	30	1:42.912	44.583	192	27.385	208	30.944	239	252
13	1:39.597	43.666	198	26.186	211	29.745	242	254	31	1:40.901	44.477	193	26.537	209	29.887	238	252
14	1:39.683	43.655	198	26.249	209	29.779	241	254	32	1:41.146	44.507	195	26.721	210	29.918	240	251
15	1:39.642	43.648	195	26.221	209	29.773	241	254	33	1:40.710	44.260	195	26.674	209	29.776	240	251
16	1:39.842	43.687	198	26.337	207	29.818	242	254	34	1:40.760	44.205	196	26.591	208	29.964	240	252
17	1:39.664	43.651	198	26.232	209	29.781	240	255	35	1:41.011	44.328	197	26.656	208	30.027	238	252
18	1:39.215	43.441	197	26.276	209	29.498	240	254	36	1:41.668	44.388	194	26.782	209	30.498	234	251

19 Beretta, ITA / Mapelli, ITA									theoretical besttime: 1:38.318								
1	1:46.194	50.550	195	26.243	208	29.401	243	221	19	1:39.711	43.543	196	26.435	210	29.733	240	255
2	1:38.889	43.457	194	25.958	209	29.474	244	255	20	1:39.968	43.544	196	26.748	209	29.676	242	254
3	1:38.360	43.022	197	26.000	209	29.338	243	255	21	1:40.243	43.884	196	26.552	211	29.807	242	256
4	1:38.622	43.168	197	26.103	209	29.351	243	256	22	1:40.205	44.014	196	26.446	211	29.745	243	255
5	1:38.817	43.290	195	26.032	209	29.495	242	255	23	1:40.134	43.872	196	26.452	211	29.810	243	252
6	1:39.234	43.388	195	26.291	210	29.555	243	255	24	1:40.179	43.682	196	26.424	212	30.073	241	255
7	1:39.007	43.387	197	26.235	210	29.385	242	256	25	1:40.723	44.105	197	26.639	209	29.979	242	255
8	1:40.376	43.803	196	26.317	209	30.256	191	255	26	1:41.026	44.351	194	26.587	212	30.088	241	257
9	2:22.432	1:05.059	113	37.312	93	40.061	186	170	27	1:40.429	43.932	193	26.621	211	29.876	242	256
10	2:27.237	1:08.747	110	36.377	151	42.113	173	88	28	1:40.382	44.129	197	26.448	211	29.805	242	255
11	2:23.861	1:05.398	109	37.868	98	40.595	241	152	29	1:40.229	43.822	193	26.497	211	29.910	243	255
12	1:39.830	44.134	196	26.178	210	29.518	242	254	30	1:40.146	43.786	195	26.565	211	29.795	241	256
13	1:38.859	43.224	197	26.187	211	29.448	243	255	31	1:40.261	43.985	196	26.522	211	29.754	243	256
14	1:46.086	43.461	196	26.296	209	36.329	59	256	32	1:41.337	44.438	189	26.753	210	30.146	240	257
15	2:47.972	1:52.106	196	26.130	209	29.736	240		33	1:40.105	43.886	196	26.452	211	29.767	242	254
16	1:39.938	43.599	197	26.497	209	29.842	238	254	34	1:39.936	43.681	197	26.527	211	29.728	242	255
17	1:39.968	43.751	198	26.410	209	29.807	241	252	35	1:40.146	43.961	197	26.465	211	29.720	241	255
18	1:39.588	43.554	197	26.425	209	29.609	241	254	36	1:40.802	43.875	196	26.755	209	30.172	231	255



ADAC GT Masters

Sector List Race 2



Provisional

Circuit Zandvoort, Length: 4307m

Air temperature: 21.54°C

Track temperature: 25.96°C

Weather condition: Dry

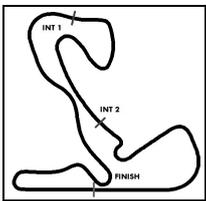
Reg. Nr.: KNAF 0304.19.255

Sunday, August 11, 2019 13:05:00

Lap	Time	SE1	SP1	SE2	SP2	SE3	SP3	TSP	Lap	Time	SE1	SP1	SE2	SP2	SE3	SP3	TSP
20 Wishofer, AUT / Snoeks, NLD									theoretical besttime: 1:39.637								
1	1:51.974	54.141	192	27.301	204	30.532	240	222	19	1:42.367	44.734	190	27.312	209	30.321	242	255
2	1:40.214	44.166	195	26.321	213	29.727	241	255	20	1:41.568	44.248	193	27.015	210	30.305	242	256
3	1:40.024	43.719	197	26.488	210	29.817	239	254	21	1:41.257	44.631	198	26.753	211	29.873	243	256
4	1:39.992	43.822	196	26.463	210	29.707	240	254	22	1:41.605	44.480	194	26.763	211	30.362	240	257
5	1:39.919	43.723	197	26.599	209	29.597	242	255	23	1:42.541	45.027	193	27.444	209	30.070	241	249
6	1:41.662	43.939	191	27.090	207	30.633	237	255	24	1:41.262	44.472	195	26.790	209	30.000	240	254
7	1:40.614	44.131	196	26.549	211	29.934	242	254	25	1:40.749	44.205	194	26.594	211	29.950	240	254
8	1:41.354	44.210	193	26.830	209	30.314	238	248	26	1:41.101	44.475	195	26.771	212	29.855	241	254
9	2:21.156	1:01.884	90	38.569	118	40.703	146	205	27	1:40.611	44.141	196	26.662	211	29.808	241	255
10	2:27.379	1:06.922	82	38.274	120	42.183	159	138	28	1:41.041	44.335	196	26.844	211	29.862	241	255
11	2:15.810	1:03.564	115	35.438	76	36.808	238	130	29	1:40.780	44.384	194	26.732	209	29.664	241	255
12	1:40.614	44.132	196	26.647	211	29.835	243	254	30	1:40.807	44.134	196	26.655	211	30.018	241	254
13	1:40.081	43.908	196	26.480	211	29.693	243	257	31	1:41.192	44.459	196	26.667	211	30.066	241	255
14	1:40.943	44.126	195	26.805	209	30.012	243	256	32	1:41.347	44.557	195	26.766	211	30.024	241	255
15	1:40.373	43.942	196	26.658	211	29.773	241	255	33	1:41.134	44.539	197	26.730	211	29.865	244	252
16	1:40.575	43.969	196	26.829	208	29.777	241	256	34	1:41.064	44.374	193	26.620	211	30.070	241	256
17	1:51.207	44.741	187	28.286	209	38.180	57	256	35	1:40.945	44.291	196	26.641	211	30.013	241	255
18	2:50.747	1:53.620	196	26.993	210	30.134	240		36	1:41.414	44.464	196	26.724	211	30.226	230	254

21 Bleekemolen, NLD / Eriksson, SWE									theoretical besttime: 1:39.393								
1	1:51.568	53.902	192	27.296	209	30.370	239	214	19	1:40.167	43.850	193	26.374	210	29.943	240	254
2	1:39.997	43.987	195	26.258	211	29.752	239	250	20	1:40.091	43.842	195	26.495	210	29.754	240	255
3	1:39.624	43.659	195	26.191	211	29.774	240	254	21	1:40.499	44.007	194	26.533	211	29.959	240	254
4	1:39.604	43.626	195	26.243	211	29.735	237	252	22	1:40.131	43.890	196	26.447	210	29.794	240	254
5	1:39.590	43.701	196	26.190	209	29.699	240	252	23	1:40.489	43.945	195	26.610	210	29.934	240	254
6	1:39.870	43.850	195	26.274	210	29.746	239	254	24	1:41.485	44.244	194	26.545	210	30.696	235	254
7	1:39.970	43.949	193	26.233	211	29.788	240	254	25	1:40.674	44.368	194	26.402	211	29.904	240	250
8	1:41.081	43.864	196	26.320	211	30.897	195	253	26	1:40.387	44.077	196	26.436	210	29.874	241	254
9	2:24.214	1:04.698	83	38.229	99	41.287	138	160	27	1:41.236	44.056	193	26.723	211	30.457	240	255
10	2:26.917	1:06.362	86	38.527	148	42.028	146	137	28	1:40.953	44.212	193	26.546	211	30.195	242	252
11	2:16.832	1:04.029	131	35.436	89	37.367	240	167	29	1:41.181	44.310	194	26.735	211	30.136	241	255
12	1:40.329	44.083	196	26.396	210	29.850	241	253	30	1:42.231	44.305	193	26.660	203	31.266	239	254
13	1:40.013	43.761	194	26.335	211	29.917	240	255	31	1:41.081	44.396	194	26.653	210	30.032	239	253
14	1:40.051	43.790	197	26.428	210	29.833	242	255	32	1:41.075	44.179	194	26.650	211	30.246	239	253
15	1:47.094	44.033	193	26.340	210	36.721	58	255	33	1:40.833	44.250	195	26.607	211	29.976	240	254
16	2:50.143	1:53.421	195	26.592	209	30.130	237		34	1:40.700	44.179	195	26.527	210	29.994	239	254
17	1:40.167	43.993	195	26.442	209	29.732	239	251	35	1:40.942	44.326	195	26.688	210	29.928	241	254
18	1:39.480	43.632	196	26.271	210	29.577	241	253	36	1:41.409	44.449	193	26.686	211	30.274	240	254

24 Ortmann, DEU / Winkelhock, DEU									theoretical besttime: 1:38.373								
1	1:46.883	50.822	191	26.361	205	29.700	242	219	19	1:47.047	43.615	196	26.314	209	37.118	53	254
2	1:38.633	43.100	198	26.028	210	29.505	241	255	20	2:49.525	1:52.955	196	26.799	207	29.771	241	
3	1:38.596	43.111	199	26.207	209	29.278	242	255	21	1:40.039	43.802	195	26.456	209	29.781	242	255
4	1:38.698	43.168	196	26.285	209	29.245	241	255	22	1:40.066	44.063	197	26.498	210	29.505	243	255
5	1:38.750	43.223	198	26.173	209	29.354	242	255	23	1:40.259	44.100	196	26.509	209	29.650	242	256
6	1:39.139	43.376	197	26.251	209	29.512	242	256	24	1:40.566	44.075	196	26.533	210	29.958	241	255
7	1:39.082	43.375	198	26.235	209	29.472	242	255	25	1:40.551	44.083	197	26.687	209	29.781	242	255
8	1:40.955	43.483	193	26.557	209	30.915	188	255	26	1:40.590	44.198	197	26.591	210	29.801	241	255
9	2:22.350	1:05.060	114	37.241	122	40.049	176	160	27	1:40.319	44.127	196	26.549	210	29.643	240	255
10	2:27.211	1:08.965	88	36.406	147	41.840	169	101	28	1:40.493	44.391	196	26.452	210	29.650	242	255
11	2:23.240	1:05.746	117	37.400	98	40.094	238	154	29	1:40.013	43.969	197	26.454	211	29.590	243	256
12	1:40.020	44.225	197	26.297	209	29.498	242	252	30	1:40.300	44.219	196	26.425	211	29.656	242	256
13	1:39.238	43.543	196	26.238	209	29.457	241	255	31	1:40.283	44.108	198	26.460	210	29.715	242	255
14	1:39.282	43.483	197	26.391	208	29.408	241	255	32	1:40.823	44.174	198	26.675	210	29.974	241	255
15	1:39.381	43.485	197	26.281	208	29.615	242	255	33	1:40.386	44.152	197	26.489	211	29.745	242	255
16	1:39.355	43.463	197	26.315	209	29.577	242	255	34	1:40.447	44.191	198	26.557	210	29.699	243	255
17	1:39.457	43.518	197	26.313	208	29.626	241	255	35	1:40.288	43.996	197	26.571	211	29.721	242	256
18	1:39.769	43.781	196	26.395	208	29.593	241	254	36	1:40.455	44.094	196	26.571	209	29.790	222	255



ADAC GT Masters

Sector List Race 2



Provisional

Reg. Nr.: KNAF 0304.19.255

Sunday, August 11, 2019 13:05:00

Circuit Zandvoort, Length: 4307m

Air temperature: 21.54°C

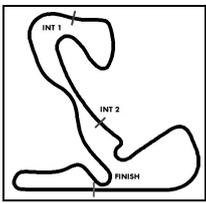
Track temperature: 25.96°C

Weather condition: Dry

Lap	Time	SE1	SP1	SE2	SP2	SE3	SP3	TSP	Lap	Time	SE1	SP1	SE2	SP2	SE3	SP3	TSP
25	Schmidt, CHE / Haase, DEU								theoretical besttime: 1:38.851								
1	1:49.708	52.565	186	27.124	209	30.019	242	216	19	2:49.773	1:53.286	195	26.663	208	29.824	242	
2	1:39.201	43.561	197	26.151	210	29.489	243	253	20	1:41.561	44.613	196	26.929	209	30.019	241	255
3	1:39.173	43.477	197	26.129	211	29.567	242	257	21	1:41.162	44.659	196	26.683	211	29.820	241	255
4	1:38.944	43.339	198	26.028	211	29.577	240	255	22	1:41.121	44.168	197	26.874	209	30.079	241	255
5	1:39.135	43.474	197	26.177	211	29.484	243	255	23	1:41.435	44.800	193	26.657	209	29.978	241	255
6	1:39.462	43.651	197	26.178	211	29.633	242	257	24	1:41.212	44.466	196	26.504	209	30.242	241	254
7	1:39.633	43.522	196	26.358	210	29.753	242	256	25	1:41.065	44.246	196	26.855	210	29.964	241	255
8	1:40.269	43.400	196	26.279	209	30.590	188	255	26	1:40.532	44.147	198	26.656	209	29.729	242	252
9	2:24.015	1:05.738	84	37.777	127	40.500	159	149	27	1:41.675	44.519	196	26.827	210	30.329	240	255
10	2:26.807	1:07.900	87	36.679	124	42.228	192	125	28	1:40.800	44.076	196	26.647	209	30.077	242	255
11	2:20.568	1:05.577	109	36.480	96	38.511	239	150	29	1:40.889	44.370	197	26.803	208	29.716	243	253
12	1:39.492	43.478	197	26.283	211	29.731	243	253	30	1:41.956	44.484	194	27.199	206	30.273	241	257
13	1:39.769	43.805	197	26.387	211	29.577	241	256	31	1:39.980	43.938	197	26.488	209	29.554	241	255
14	1:39.503	43.619	198	26.248	211	29.636	243	255	32	1:40.022	43.731	197	26.661	210	29.630	240	254
15	1:39.856	43.535	197	26.422	211	29.899	240	257	33	1:40.009	43.679	199	26.543	209	29.787	241	254
16	1:39.735	43.546	197	26.455	211	29.734	243	255	34	1:39.875	43.734	199	26.472	210	29.669	242	254
17	1:39.361	43.561	192	26.247	209	29.553	242	257	35	1:39.572	43.663	198	26.384	210	29.525	242	255
18	1:47.069	43.741	195	26.363	209	36.965	53	256	36	1:39.904	43.653	198	26.603	210	29.648	242	255

Lap	Time	SE1	SP1	SE2	SP2	SE3	SP3	TSP	Lap	Time	SE1	SP1	SE2	SP2	SE3	SP3	TSP
26	Rogivue, CHE / Vervisch, BEL								theoretical besttime: 1:38.711								
1	1:48.571	52.006	193	26.575	211	29.990	240	224	19	2:49.999	1:53.132	193	26.766	208	30.101	238	
2	1:39.254	43.551	197	26.020	210	29.683	241	252	20	1:40.743	44.194	196	26.581	207	29.968	239	252
3	1:38.752	43.425	197	26.006	209	29.321	241	254	21	1:40.792	43.957	195	26.569	209	30.266	238	252
4	1:39.143	43.384	196	26.197	209	29.562	240	254	22	1:40.478	44.016	195	26.542	208	29.920	239	252
5	1:39.150	43.563	195	26.215	207	29.372	241	252	23	1:40.490	43.939	195	26.644	206	29.907	239	252
6	1:39.162	43.523	195	26.172	209	29.467	241	254	24	1:41.255	43.824	196	26.741	208	30.690	238	252
7	1:39.365	43.610	196	26.223	209	29.532	241	252	25	1:40.816	44.109	196	26.654	207	30.053	239	251
8	1:40.384	43.573	195	26.256	209	30.555	194	254	26	1:40.571	44.031	197	26.517	207	30.023	237	252
9	2:23.143	1:05.749	83	37.208	133	40.186	154	139	27	1:41.355	44.637	196	26.609	207	30.109	237	251
10	2:26.823	1:08.517	81	36.753	110	41.553	177	104	28	1:41.543	44.901	194	26.638	208	30.004	238	252
11	2:21.344	1:05.979	126	36.913	98	38.452	241	141	29	1:40.700	44.100	196	26.706	208	29.894	240	252
12	1:40.367	44.010	194	26.494	210	29.863	241	251	30	1:40.412	43.787	196	26.722	207	29.903	239	252
13	1:39.226	43.529	196	26.204	210	29.493	240	255	31	1:40.248	44.020	196	26.402	207	29.826	239	252
14	1:39.690	43.702	196	26.350	208	29.638	241	255	32	1:40.994	44.045	195	26.730	208	30.219	236	252
15	1:39.700	43.739	194	26.272	209	29.689	240	255	33	1:40.525	44.029	196	26.560	207	29.936	239	250
16	1:39.988	43.791	195	26.442	209	29.755	241	254	34	1:40.205	43.850	196	26.525	207	29.830	241	251
17	1:39.402	43.535	196	26.404	208	29.463	240	255	35	1:40.286	43.876	196	26.512	207	29.898	239	253
18	1:46.883	43.766	195	26.378	207	36.739	54	255	36	1:40.487	43.987	195	26.479	208	30.021	238	252

Lap	Time	SE1	SP1	SE2	SP2	SE3	SP3	TSP	Lap	Time	SE1	SP1	SE2	SP2	SE3	SP3	TSP
28	Feller, CHE / Vanthoor, BEL								theoretical besttime: 1:37.923								
1	1:43.908	48.608	194	25.948	208	29.352	241	221	19	1:47.743	44.315	196	26.449	211	36.979	59	256
2	1:38.102	43.042	198	25.849	210	29.211	242	253	20	2:48.371	1:52.240	196	26.462	207	29.669	240	
3	1:37.926	42.951	198	25.852	209	29.123	242	255	21	1:39.583	43.719	198	26.277	209	29.587	241	252
4	1:38.264	42.981	198	26.050	210	29.233	242	254	22	1:39.598	43.751	198	26.343	210	29.504	242	254
5	1:38.530	43.243	199	25.895	209	29.392	243	255	23	1:39.611	43.748	198	26.391	209	29.472	242	254
6	1:38.530	43.177	199	26.139	210	29.214	244	255	24	1:39.848	43.664	197	26.425	209	29.759	240	255
7	1:38.979	43.314	198	26.156	210	29.509	242	257	25	1:40.191	43.922	197	26.542	209	29.727	240	254
8	1:39.823	43.370	197	26.163	211	30.290	231	255	26	1:40.350	44.097	197	26.465	209	29.788	241	253
9	2:23.714	1:05.969	103	36.149	158	41.596	151	149	27	1:39.988	44.038	197	26.380	210	29.570	242	254
10	2:26.535	1:07.825	100	36.601	161	42.109	159	98	28	1:39.813	43.906	198	26.274	209	29.633	240	254
11	2:26.960	1:05.337	105	38.835	88	42.788	239	162	29	1:39.751	43.896	198	26.309	211	29.546	242	253
12	1:39.023	43.508	197	26.232	207	29.283	244	254	30	1:39.888	43.715	198	26.405	209	29.768	241	255
13	1:38.831	43.371	197	26.269	210	29.191	243	255	31	1:39.819	43.951	197	26.375	209	29.493	242	254
14	1:38.959	43.544	194	26.082	209	29.333	242	256	32	1:39.416	43.571	197	26.257	211	29.588	242	254
15	1:38.816	43.365	197	26.134	209	29.317	242	255	33	1:39.666	43.632	198	26.327	211	29.707	240	254
16	1:39.395	43.561	198	26.293	210	29.541	245	257	34	1:39.704	43.747	198	26.426	208	29.531	243	253
17	1:39.627	43.776	197	26.291	208	29.560	243	255	35	1:39.824	43.780	198	26.503	211	29.541	242	255
18	1:38.557	43.211	197	26.114	209	29.232	243	255	36	1:40.379	44.027	197	26.428	211	29.924	194	255



ADAC GT Masters

Sector List Race 2



Provisional

Reg. Nr.: KNAF 0304.19.255

Sunday, August 11, 2019 13:05:00

Circuit Zandvoort, Length: 4307m

Air temperature: 21.54°C

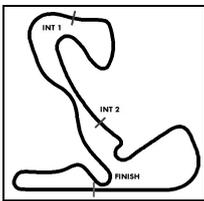
Track temperature: 25.96°C

Weather condition: Dry

Lap	Time	SE1	SP1	SE2	SP2	SE3	SP3	TSP	Lap	Time	SE1	SP1	SE2	SP2	SE3	SP3	TSP
29 Hofer, AUT / Mies, DEU									theoretical besttime: 1:37.900								
1	1:43.523	48.103	197	26.053	209	29.367	241	220	19	1:39.460	43.737	194	26.204	211	29.519	242	254
2	1:37.900	43.011	197	25.747	210	29.142	242	254	20	1:41.095	44.408	197	26.701	209	29.986	240	255
3	1:38.053	43.035	198	25.850	210	29.168	241	254	21	1:40.204	43.757	197	26.489	211	29.958	240	255
4	1:38.295	43.138	197	25.957	209	29.200	241	253	22	1:40.220	43.981	197	26.399	211	29.840	242	255
5	1:38.500	43.293	197	25.969	209	29.238	241	254	23	1:40.150	43.816	196	26.404	211	29.930	242	255
6	1:38.543	43.202	198	26.057	211	29.284	242	255	24	1:40.095	43.805	196	26.417	212	29.873	242	255
7	1:39.061	43.408	198	26.246	210	29.407	242	254	25	1:40.333	43.945	196	26.385	211	30.003	242	256
8	1:39.621	43.379	196	26.172	209	30.070	228	254	26	1:40.095	44.024	195	26.282	212	29.789	242	255
9	2:23.050	1:05.590	102	35.349	133	42.111	152	163	27	1:39.720	43.749	194	26.334	209	29.637	240	255
10	2:26.548	1:07.995	108	35.622	152	42.931	173	107	28	1:39.280	43.478	199	26.253	208	29.549	241	254
11	2:27.765	1:05.410	112	39.336	83	43.019	239	132	29	1:39.230	43.487	198	26.147	211	29.596	242	254
12	1:39.100	43.542	196	26.154	209	29.404	242	251	30	1:39.291	43.558	198	26.160	210	29.573	242	255
13	1:38.748	43.345	198	26.096	210	29.307	240	254	31	1:39.379	43.458	198	26.430	208	29.491	243	255
14	1:38.800	43.275	199	26.074	210	29.451	242	254	32	1:39.546	43.645	198	26.384	211	29.517	242	256
15	1:38.963	43.399	197	26.176	209	29.388	241	254	33	1:39.887	43.541	198	26.475	211	29.871	241	255
16	1:39.534	43.633	196	26.362	210	29.539	243	255	34	1:39.971	43.753	198	26.407	209	29.811	241	253
17	1:45.920	43.672	199	26.266	209	35.982	58	255	35	1:39.908	43.695	198	26.367	210	29.846	241	255
18	2:50.001	1:53.723	194	26.381	209	29.897	240		36	1:40.647	43.937	197	26.364	209	30.346	146	253

31 Niederhauser, CHE / van der Linde, ZAF									theoretical besttime: 1:38.537								
1	1:47.411	51.253	192	26.595	209	29.563	243	222	19	1:46.988	43.575	195	26.452	211	36.961	53	256
2	1:38.734	43.314	197	26.114	210	29.306	243	256	20	2:49.815	1:53.127	194	26.579	211	30.109	242	
3	1:38.614	43.234	198	25.997	210	29.383	243	255	21	1:39.844	43.791	194	26.302	210	29.751	243	257
4	1:38.762	43.257	198	26.116	211	29.389	243	255	22	1:40.184	43.898	194	26.579	212	29.707	243	256
5	1:38.867	43.347	198	26.071	210	29.449	242	257	23	1:40.254	43.831	197	26.425	211	29.998	242	257
6	1:38.981	43.360	198	26.167	211	29.454	243	255	24	1:40.231	43.771	196	26.563	212	29.897	244	255
7	1:39.062	43.403	197	26.248	211	29.411	244	257	25	1:40.833	44.264	194	26.549	210	30.020	241	257
8	1:40.877	43.579	195	26.437	210	30.861	203	255	26	1:40.546	43.979	194	26.435	213	30.132	243	255
9	2:22.451	1:05.336	111	37.281	129	39.834	173	155	27	1:40.197	43.941	195	26.455	213	29.801	244	257
10	2:27.067	1:08.983	84	36.546	152	41.538	167	105	28	1:40.713	44.346	196	26.675	210	29.692	244	257
11	2:23.154	1:05.904	134	37.710	94	39.540	241	148	29	1:39.992	43.828	195	26.460	211	29.704	244	258
12	1:40.000	44.171	196	26.298	209	29.531	243	250	30	1:40.269	43.985	193	26.536	212	29.748	244	258
13	1:39.181	43.446	197	26.299	211	29.436	244	256	31	1:40.120	43.931	194	26.563	210	29.626	243	258
14	1:39.426	43.597	197	26.252	211	29.577	244	257	32	1:40.861	44.165	194	26.569	210	30.127	242	258
15	1:39.311	43.538	196	26.258	210	29.515	243	257	33	1:40.443	44.164	195	26.561	211	29.718	244	256
16	1:39.586	43.589	197	26.549	209	29.448	245	257	34	1:40.347	44.026	196	26.508	211	29.813	244	257
17	1:39.394	43.535	197	26.274	209	29.585	244	257	35	1:40.512	43.983	196	26.625	211	29.904	243	258
18	1:39.641	43.610	197	26.444	210	29.587	244	256	36	1:40.346	43.964	195	26.554	211	29.828	244	256

33 Salaquarda, CZE / Stippler, DEU									theoretical besttime: 1:38.703								
1	1:48.205	51.723	194	26.366	205	30.116	245	210	19	1:46.936	43.483	196	26.537	212	36.916	57	257
2	1:39.182	43.417	198	26.293	210	29.472	244	257	20	2:49.776	1:53.421	193	26.530	211	29.825	242	
3	1:38.703	43.278	198	26.041	211	29.384	244	257	21	1:40.200	43.826	198	26.510	213	29.864	244	257
4	1:39.143	43.389	197	26.312	211	29.442	244	256	22	1:39.994	43.919	197	26.431	213	29.644	243	257
5	1:39.094	43.387	198	26.276	211	29.431	245	257	23	1:39.684	43.700	198	26.295	211	29.689	244	257
6	1:39.262	43.307	198	26.270	212	29.685	244	258	24	1:40.034	43.769	198	26.253	213	30.012	243	258
7	1:39.290	43.497	197	26.324	211	29.469	245	257	25	1:40.369	44.019	199	26.382	213	29.968	245	258
8	1:40.204	43.464	195	26.361	212	30.379	203	257	26	1:40.527	44.059	197	26.812	213	29.656	245	257
9	2:22.751	1:05.365	92	37.389	136	39.997	155	146	27	1:40.515	44.077	199	26.679	213	29.759	245	260
10	2:27.050	1:08.526	73	37.021	120	41.503	168	99	28	1:40.699	44.190	197	26.518	213	29.991	244	258
11	2:21.644	1:05.908	132	36.997	100	38.739	245	159	29	1:40.277	44.091	198	26.345	213	29.841	245	258
12	1:40.419	44.232	195	26.573	211	29.614	244	248	30	1:40.029	43.812	198	26.469	213	29.748	246	258
13	1:39.297	43.533	197	26.127	213	29.637	244	257	31	1:40.379	44.194	198	26.383	213	29.802	244	257
14	1:39.613	43.745	197	26.317	210	29.551	246	255	32	1:40.631	44.194	198	26.468	213	29.969	243	259
15	1:39.800	43.761	197	26.345	211	29.694	243	256	33	1:40.461	44.244	198	26.370	213	29.847	244	255
16	1:39.838	43.771	197	26.329	211	29.738	243	257	34	1:40.940	44.607	195	26.556	212	29.777	243	256
17	1:39.415	43.522	198	26.354	211	29.539	244	258	35	1:40.318	43.833	197	26.639	213	29.846	244	257
18	1:39.383	43.643	197	26.238	211	29.502	243	257	36	1:41.898	44.375	190	27.113	213	30.410	241	257



ADAC GT Masters



Sector List Race 2

Provisional

Reg. Nr.: KNAF 0304.19.255

Sunday, August 11, 2019 13:05:00

Circuit Zandvoort, Length: 4307m

Air temperature: 21.54°C

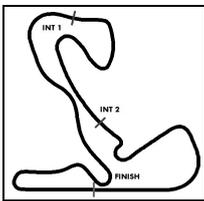
Track temperature: 25.96°C

Weather condition: Dry

Lap	Time	SE1	SP1	SE2	SP2	SE3	SP3	TSP	Lap	Time	SE1	SP1	SE2	SP2	SE3	SP3	TSP
36 Dienst, DEU / Read, AUS									theoretical besttime: 1:39.635								
1	1:54.499	55.415	185	28.135	204	30.949	239	212	19	1:42.348	44.547	187	27.170	206	30.631	241	251
2	1:41.116	44.137	197	26.451	210	30.528	240	252	20	1:41.527	44.154	192	26.825	206	30.548	242	251
3	1:40.421	44.065	194	26.541	209	29.815	241	252	21	1:41.431	44.748	195	26.553	210	30.130	243	253
4	1:40.063	43.976	195	26.400	210	29.687	241	254	22	1:41.329	44.328	194	26.729	209	30.272	241	256
5	1:40.265	43.977	193	26.563	210	29.725	242	255	23	1:42.760	44.994	182	27.488	204	30.278	243	252
6	1:40.128	43.806	196	26.588	210	29.734	241	255	24	1:41.225	44.313	194	26.894	207	30.018	242	254
7	1:40.808	44.143	194	26.773	210	29.892	240	255	25	1:40.745	44.121	193	26.694	211	29.930	243	251
8	1:42.390	44.347	194	26.681	189	31.362	237	254	26	1:41.140	44.421	192	26.710	211	30.009	242	254
9	2:21.775	1:01.883	85	38.815	123	41.077	94	183	27	1:40.626	44.116	194	26.647	211	29.863	242	255
10	2:28.745	1:05.632	89	39.712	126	43.401	134	154	28	1:40.974	44.407	194	26.630	211	29.937	243	253
11	2:11.732	1:01.651	132	34.453	90	35.628	241	138	29	1:41.034	44.312	195	26.843	205	29.879	241	254
12	1:41.601	44.620	195	26.918	211	30.063	242	254	30	1:40.619	44.177	196	26.519	211	29.923	241	254
13	1:40.196	43.630	196	26.767	211	29.799	243	256	31	1:41.103	44.362	192	26.816	211	29.925	241	254
14	1:40.426	43.984	195	26.669	209	29.773	241	254	32	1:41.249	44.504	193	26.798	211	29.947	242	253
15	1:40.479	43.988	192	26.637	210	29.854	241	255	33	1:41.384	44.741	193	26.641	211	30.002	243	251
16	1:40.060	43.891	196	26.564	208	29.605	243	255	34	1:40.930	44.172	194	26.752	211	30.006	242	255
17	1:49.737	44.029	197	27.253	206	38.455	58	254	35	1:41.199	44.288	191	26.792	210	30.119	241	254
18	2:50.522	1:54.031	195	26.464	210	30.027	241		36	1:41.204	44.351	195	26.733	207	30.120	237	252

47 Dontje, NLD / Götz, DEU									theoretical besttime: 1:38.677								
1	1:49.370	52.184	193	26.670	212	30.516	242	219	19	1:41.094	44.228	194	26.566	211	30.300	242	253
2	1:39.174	43.583	196	25.993	213	29.598	241	256	20	1:40.666	44.309	197	26.437	213	29.920	244	255
3	1:39.079	43.544	196	26.082	213	29.453	242	255	21	1:40.854	44.040	197	26.389	211	30.425	239	252
4	1:38.804	43.319	197	25.987	213	29.498	244	255	22	1:47.417	44.060	196	26.546	213	36.811	59	251
5	1:39.366	43.583	196	26.309	212	29.474	244	257	23	1:49.887	54.174	197	26.191	211	29.522	244	
6	1:39.103	43.541	196	26.128	212	29.434	244	257	24	1:39.183	43.607	197	26.151	211	29.425	244	256
7	1:39.383	43.534	197	26.294	213	29.555	244	257	25	1:39.069	43.436	199	26.213	211	29.420	244	257
8	1:40.775	43.585	196	26.292	212	30.898	195	255	26	1:39.241	43.672	199	26.198	211	29.371	244	255
9	2:23.628	1:05.414	88	37.806	118	40.408	140	147	27	1:39.162	43.522	198	26.215	213	29.425	244	254
10	2:26.632	1:08.126	85	36.610	124	41.896	171	120	28	1:39.695	43.673	197	26.409	212	29.613	244	255
11	2:20.706	1:05.943	107	36.566	95	38.197	243	140	29	1:40.079	43.727	198	26.572	210	29.780	245	255
12	1:40.116	43.841	194	26.323	212	29.952	242	248	30	1:41.419	44.127	197	26.838	213	30.454	242	250
13	1:39.478	43.732	195	26.224	214	29.522	244	255	31	1:41.899	45.092	195	26.772	211	30.035	243	249
14	1:39.565	43.593	199	26.413	212	29.559	243	257	32	1:40.972	44.325	196	26.639	213	30.008	243	248
15	1:39.232	43.378	197	26.261	211	29.593	243	256	33	1:40.981	44.367	198	26.590	212	30.024	245	247
16	1:39.922	43.741	198	26.369	211	29.812	244	257	34	1:40.850	44.185	197	26.524	214	30.141	245	255
17	1:46.066	43.705	198	26.344	212	36.017	59	255	35	1:40.919	44.226	199	26.690	212	30.003	244	254
18	2:49.173	1:53.071	196	26.161	210	29.941	239		36	1:41.123	44.384	197	26.640	213	30.099	241	250

48 Vettel, DEU / Ellis, GBR									theoretical besttime: 1:37.994								
1	1:44.309	48.989	193	26.049	209	29.271	242	222	19	1:47.159	44.048	195	26.410	211	36.701	59	256
2	1:38.218	43.215	198	25.833	211	29.170	243	255	20	2:49.259	1:52.814	195	26.681	209	29.764	241	
3	1:38.106	42.991	197	25.916	210	29.199	242	255	21	1:40.275	43.910	195	26.551	209	29.814	242	254
4	1:38.114	43.028	197	25.865	211	29.221	243	255	22	1:40.235	43.915	194	26.554	210	29.766	242	254
5	1:38.695	43.396	198	26.030	210	29.269	245	256	23	1:40.088	43.855	197	26.568	209	29.665	243	254
6	1:38.670	43.267	200	26.194	211	29.209	245	257	24	1:40.228	43.834	196	26.645	210	29.749	240	255
7	1:38.618	43.228	200	26.119	211	29.271	243	256	25	1:40.460	44.003	196	26.490	209	29.967	240	254
8	1:40.587	43.407	195	26.180	211	31.000	211	255	26	1:41.092	43.839	197	26.687	209	30.566	242	253
9	2:23.199	1:05.937	105	36.204	149	41.058	151	160	27	1:40.180	43.984	196	26.555	211	29.641	241	255
10	2:26.915	1:08.236	95	36.592	152	42.087	157	102	28	1:40.048	43.865	197	26.500	209	29.683	241	254
11	2:26.027	1:04.818	105	39.021	89	42.188	241	164	29	1:40.214	44.014	196	26.613	211	29.587	243	254
12	1:39.266	43.737	194	26.108	210	29.421	243	254	30	1:40.166	43.865	197	26.669	210	29.632	242	255
13	1:38.842	43.386	196	26.135	211	29.321	244	256	31	1:40.189	43.857	196	26.617	209	29.715	241	254
14	1:39.101	43.433	197	26.307	210	29.361	243	256	32	1:40.301	43.808	197	26.769	208	29.724	241	254
15	1:38.834	43.376	198	26.166	210	29.292	244	255	33	1:40.185	43.892	196	26.598	211	29.695	241	253
16	1:39.198	43.473	195	26.261	210	29.464	244	256	34	1:39.838	43.730	197	26.519	210	29.589	241	253
17	1:39.657	43.720	196	26.356	210	29.581	243	257	35	1:40.269	43.889	197	26.700	210	29.680	241	254
18	1:39.161	43.517	198	26.348	210	29.296	243	257	36	1:40.031	43.751	198	26.586	210	29.694	240	255



ADAC GT Masters

Sector List Race 2

Provisional



Circuit Zandvoort, Length: 4307m

Air temperature: 21.54°C

Track temperature: 25.96°C

Weather condition: Dry

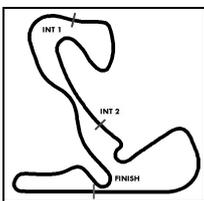
Reg. Nr.: KNAF 0304.19.255

Sunday, August 11, 2019 13:05:00

Lap	Time	SE1	SP1	SE2	SP2	SE3	SP3	TSP	Lap	Time	SE1	SP1	SE2	SP2	SE3	SP3	TSP
63 Bortolotti, ITA / Engelhart, DEU									theoretical besttime: 1:38.270								
1	1:45.868	50.225	194	26.287	207	29.356	242	222	19	1:39.390	43.615	195	26.261	210	29.514	242	255
2	1:38.615	43.445	198	25.930	209	29.240	242	255	20	1:41.265	44.583	194	26.891	209	29.791	242	255
3	1:38.375	43.100	198	26.022	208	29.253	242	254	21	1:40.470	44.003	194	26.539	210	29.928	242	252
4	1:38.648	43.314	196	26.029	209	29.305	242	253	22	1:40.335	44.145	196	26.463	211	29.727	242	254
5	1:38.886	43.489	197	26.067	208	29.330	242	255	23	1:40.034	43.847	196	26.388	210	29.799	244	255
6	1:39.226	43.520	197	26.209	209	29.497	243	255	24	1:40.558	43.945	196	26.508	212	30.105	242	256
7	1:38.924	43.383	198	26.166	209	29.375	241	255	25	1:40.855	43.953	195	26.718	209	30.184	241	252
8	1:39.975	43.349	197	26.150	208	30.476	184	254	26	1:40.880	44.472	194	26.539	211	29.869	242	255
9	2:22.380	1:05.183	111	36.754	119	40.443	190	168	27	1:40.565	44.023	196	26.446	211	30.096	240	255
10	2:26.511	1:08.737	122	36.335	167	41.439	172	90	28	1:39.884	43.906	196	26.353	209	29.625	242	253
11	2:25.382	1:06.352	107	38.031	101	40.999	241	175	29	1:40.349	43.859	196	26.470	211	30.020	243	254
12	1:39.461	43.932	198	26.147	210	29.382	243	254	30	1:40.278	44.073	195	26.463	211	29.742	241	252
13	1:38.777	43.424	197	26.025	209	29.328	243	257	31	1:39.969	44.122	196	26.278	209	29.569	242	254
14	1:39.164	43.420	197	26.261	209	29.483	243	256	32	1:39.941	43.884	197	26.370	209	29.687	241	252
15	1:39.324	43.629	195	26.301	207	29.394	245	256	33	1:39.907	43.857	197	26.302	211	29.748	241	254
16	1:39.448	43.640	196	26.217	210	29.591	241	256	34	1:39.732	43.807	197	26.381	211	29.544	243	253
17	1:46.318	43.474	197	26.404	208	36.440	59	255	35	1:40.054	43.737	196	26.563	211	29.754	243	257
18	2:47.832	1:52.093	196	26.323	209	29.416	242		36	1:40.427	44.005	195	26.477	211	29.945	224	252

Lap	Time	SE1	SP1	SE2	SP2	SE3	SP3	TSP	Lap	Time	SE1	SP1	SE2	SP2	SE3	SP3	TSP
69 Luhr, DEU / Holzer, DEU									theoretical besttime: 1:38.944								
1	1:50.807	53.212	192	27.217	195	30.378	239	216	19	1:40.104	43.954	194	26.395	209	29.755	241	251
2	1:39.549	43.856	194	25.962	212	29.731	242	249	20	1:40.240	43.906	196	26.605	209	29.729	240	251
3	1:39.150	43.579	195	26.107	211	29.464	243	251	21	1:40.097	43.928	197	26.410	210	29.759	240	252
4	1:39.004	43.531	194	26.022	211	29.451	241	253	22	1:40.129	43.885	195	26.429	210	29.815	244	252
5	1:39.394	43.744	193	26.076	209	29.574	241	253	23	1:41.039	44.191	193	26.716	209	30.132	239	251
6	1:39.398	43.636	197	26.210	211	29.552	242	252	24	1:49.477	44.332	194	26.539	210	38.606	58	251
7	1:39.261	43.575	197	26.117	211	29.569	244	255	25	1:51.786	55.072	194	26.598	211	30.116	242	
8	1:41.359	43.896	192	26.190	211	31.273	178	252	26	1:41.027	44.074	194	26.655	211	30.298	240	252
9	2:24.153	1:05.526	85	37.922	102	40.705	172	133	27	1:40.930	44.136	193	26.575	213	30.219	241	251
10	2:27.135	1:07.824	81	37.491	136	41.820	182	110	28	1:40.393	44.375	196	26.351	211	29.667	240	252
11	2:19.117	1:04.707	98	36.514	89	37.896	241	175	29	1:40.016	43.809	197	26.561	211	29.646	239	251
12	1:39.536	43.814	193	26.245	209	29.477	243	249	30	1:40.263	43.922	196	26.433	211	29.908	240	253
13	1:39.572	43.799	196	26.184	211	29.589	244	249	31	1:41.065	44.140	196	26.850	211	30.075	241	252
14	1:47.258	43.905	193	26.375	209	36.978	57	251	32	1:41.192	44.347	193	26.825	212	30.020	243	251
15	2:49.115	1:52.523	194	26.496	209	30.096	238		33	1:41.364	44.599	194	26.660	211	30.105	243	252
16	1:40.987	44.208	193	26.575	209	30.204	238	250	34	1:40.917	44.163	194	26.731	211	30.023	241	253
17	1:40.657	44.027	194	26.528	208	30.102	238	250	35	1:41.263	44.492	189	26.687	211	30.084	240	251
18	1:40.266	43.939	195	26.538	209	29.789	240	251	36	1:41.122	44.286	194	26.723	210	30.113	242	251

Lap	Time	SE1	SP1	SE2	SP2	SE3	SP3	TSP	Lap	Time	SE1	SP1	SE2	SP2	SE3	SP3	TSP
71 Paul, DEU / Tregurtha, GBR									theoretical besttime: 1:39.592								
1	1:53.408	54.862	183	27.657	210	30.889	241	229	19	1:41.790	44.749	190	26.580	208	30.461	238	251
2	1:40.729	44.035	193	26.780	207	29.914	240	255	20	1:41.250	44.570	192	26.618	209	30.062	240	252
3	1:40.458	43.774	195	26.585	210	30.099	241	254	21	1:41.610	44.784	189	26.736	209	30.090	240	253
4	1:40.248	44.228	195	26.277	209	29.743	241	255	22	1:40.836	44.251	194	26.500	210	30.085	240	253
5	1:39.592	43.688	196	26.275	209	29.629	242	254	23	1:42.049	44.356	195	26.783	208	30.910	239	252
6	1:40.064	43.884	193	26.394	211	29.786	241	255	24	1:42.452	45.797	193	26.570	209	30.085	239	234
7	1:41.069	44.598	192	26.524	210	29.947	242	253	25	1:40.990	44.332	193	26.514	210	30.144	240	253
8	1:43.054	44.307	195	26.599	170	32.148	215	237	26	1:40.852	44.046	196	26.520	210	30.286	240	253
9	2:21.247	1:01.486	77	38.698	134	41.063	116	202	27	1:40.938	44.177	194	26.463	211	30.298	240	254
10	2:27.415	1:05.666	88	39.657	125	42.092	130	145	28	1:41.772	44.791	195	26.792	210	30.189	239	254
11	2:14.114	1:02.741	155	35.025	95	36.348	240	141	29	1:41.794	44.280	195	26.611	210	30.903	237	254
12	1:40.446	44.008	193	26.519	211	29.919	241	253	30	1:41.434	44.334	196	26.611	211	30.489	238	251
13	1:40.232	43.976	197	26.470	210	29.786	241	255	31	1:42.576	45.181	192	26.814	210	30.581	237	251
14	1:40.629	44.059	196	26.443	210	30.127	242	254	32	1:41.002	44.528	193	26.452	211	30.022	241	252
15	1:40.542	44.184	195	26.425	211	29.933	242	256	33	1:41.216	44.411	196	26.537	211	30.268	242	254
16	1:40.212	43.824	195	26.395	209	29.993	242	255	34	1:41.591	44.446	196	26.899	211	30.246	240	254
17	1:49.444	44.259	194	27.897	208	37.288	59	257	35	1:43.704	45.760	186	27.036	209	30.908	232	254
18	2:55.469	1:58.372	187	26.741	209	30.356	239		36	1:46.831	46.677	181	27.581	193	32.573	224	242



ADAC GT Masters

Sector List Race 2



Provisional

Circuit Zandvoort, Length: 4307m

Air temperature: 21.54°C

Track temperature: 25.96°C

Weather condition: Dry

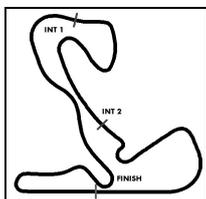
Reg. Nr.: KNAF 0304.19.255

Sunday, August 11, 2019 13:05:00

Lap	Time	SE1	SP1	SE2	SP2	SE3	SP3	TSP	Lap	Time	SE1	SP1	SE2	SP2	SE3	SP3	TSP
77 Pommer, DEU / Kirchhöfer, DEU									theoretical besttime: 1:38.705								
1	1:48.989	52.391	190	26.630	215	29.968	243	225	19	1:39.755	43.736	193	26.368	214	29.651	243	257
2	1:39.203	43.458	199	25.943	214	29.802	244	256	20	1:40.186	43.895	197	26.380	214	29.911	242	255
3	1:38.874	43.384	200	25.957	214	29.533	244	257	21	1:47.721	43.930	196	26.450	215	37.341	59	256
4	1:39.002	43.303	197	26.036	215	29.663	242	257	22	1:50.561	54.553	193	26.377	213	29.631	244	
5	1:39.358	43.591	196	26.206	213	29.561	245	257	23	1:39.489	43.529	198	26.367	212	29.593	245	257
6	1:39.046	43.434	197	26.153	215	29.459	246	258	24	1:39.517	43.568	196	26.339	212	29.610	244	255
7	1:39.353	43.546	197	26.168	215	29.639	244	259	25	1:39.781	43.742	196	26.382	214	29.657	244	257
8	1:40.603	43.562	196	26.274	213	30.767	182	258	26	1:39.766	43.711	197	26.419	213	29.636	244	257
9	2:23.321	1:05.623	83	37.576	126	40.122	146	146	27	1:39.836	43.709	196	26.392	214	29.735	244	258
10	2:26.813	1:08.404	84	36.545	123	41.864	174	107	28	1:40.119	43.949	197	26.421	213	29.749	245	257
11	2:21.027	1:06.056	112	36.870	91	38.101	244	142	29	1:40.512	43.911	196	26.549	211	30.052	245	258
12	1:40.213	43.850	197	26.359	214	30.004	245	258	30	1:41.576	44.220	194	26.784	209	30.572	242	254
13	1:39.426	43.596	197	26.282	214	29.548	243	258	31	1:41.844	45.082	196	26.714	212	30.048	244	237
14	1:45.738	43.565	198	26.274	214	35.899	59	257	32	1:41.042	44.182	193	26.711	215	30.149	243	258
15	2:48.336	1:52.256	195	26.349	212	29.731	240		33	1:40.929	44.268	195	26.589	216	30.072	244	256
16	1:39.366	43.549	197	26.174	211	29.643	243	255	34	1:40.770	44.159	194	26.562	216	30.049	245	258
17	1:39.724	43.697	196	26.301	213	29.726	242	256	35	1:40.985	44.317	196	26.495	213	30.173	240	258
18	1:39.815	43.786	197	26.344	213	29.685	244	256	36	1:41.192	44.392	197	26.634	215	30.166	239	257

82 Ineichen, CHE / Perera, FRA									theoretical besttime: 1:37.920								
1	1:44.800	49.226	196	26.156	211	29.418	244	225	19	1:47.461	44.334	198	26.240	213	36.887	59	260
2	1:38.336	43.261	199	25.785	212	29.290	244	257	20	2:49.722	1:53.136	197	26.577	211	30.009	242	
3	1:38.136	42.936	200	25.876	212	29.324	245	257	21	1:40.422	43.878	197	26.591	211	29.953	243	255
4	1:38.067	42.974	200	25.894	212	29.199	243	258	22	1:40.292	44.118	197	26.372	213	29.802	243	257
5	1:38.662	43.266	199	26.001	212	29.395	244	258	23	1:40.037	43.759	198	26.484	211	29.794	244	258
6	1:38.777	43.167	198	26.136	213	29.474	244	258	24	1:40.525	43.957	198	26.668	212	29.900	244	257
7	1:38.767	43.145	199	26.039	213	29.583	243	257	25	1:40.791	43.957	196	26.898	211	29.936	243	257
8	1:40.438	43.135	199	26.047	213	31.256	202	257	26	1:41.010	44.546	197	26.429	211	30.035	241	256
9	2:23.263	1:06.115	116	36.414	143	40.734	168	153	27	1:40.221	43.926	197	26.526	211	29.769	244	256
10	2:26.876	1:08.513	115	36.424	122	41.939	158	94	28	1:39.942	43.776	198	26.471	211	29.695	244	257
11	2:25.780	1:05.205	123	38.657	90	41.918	244	167	29	1:40.562	44.093	197	26.365	212	30.104	244	257
12	1:39.268	43.602	198	26.130	213	29.536	244	255	30	1:40.066	43.810	197	26.418	211	29.838	242	257
13	1:38.854	43.258	200	26.156	214	29.440	245	258	31	1:39.717	43.678	199	26.435	211	29.604	244	257
14	1:39.131	43.362	200	26.202	212	29.567	244	258	32	1:39.833	43.742	200	26.438	212	29.653	244	257
15	1:38.955	43.378	198	26.189	213	29.388	244	258	33	1:40.014	44.061	197	26.401	212	29.552	245	257
16	1:39.080	43.341	198	26.118	214	29.621	245	259	34	1:39.832	43.681	198	26.427	213	29.724	244	258
17	1:39.570	43.528	195	26.319	213	29.723	244	260	35	1:40.216	43.907	198	26.625	212	29.684	245	258
18	1:39.206	43.405	198	26.310	214	29.491	246	259	36	1:40.097	43.966	197	26.337	212	29.794	242	258

99 Perez Companc, ARG / Keilwitz, DEU									theoretical besttime: 1:39.571								
1	1:52.322	54.474	174	27.445	211	30.403	243	225	19	1:47.502	44.221	198	26.782	209	36.499	59	254
2	1:40.347	44.083	197	26.359	213	29.905	243	255	20	2:53.463	1:55.538	192	27.060	211	30.865	238	
3	1:39.824	43.647	198	26.291	211	29.886	243	256	21	1:45.237	45.527	194	28.709	210	31.001	239	254
4	1:40.053	44.086	199	26.302	213	29.665	242	254	22	1:42.474	45.001	193	26.825	211	30.648	239	252
5	1:40.052	44.063	197	26.259	211	29.730	244	254	23	1:45.226	44.890	193	28.733	199	31.603	239	254
6	1:40.194	43.722	198	26.488	211	29.984	242	257	24	1:46.062	46.771	191	28.203	211	31.088	236	252
7	1:40.698	43.865	197	26.406	210	30.427	243	256	25	1:42.143	44.823	193	26.800	211	30.520	240	251
8	1:41.933	44.556	194	26.464	211	30.913	235	184	26	1:42.672	45.019	193	27.150	211	30.503	240	253
9	2:20.839	1:01.334	87	38.354	96	41.151	132	215	27	1:49.547	44.702	193	26.958	211	37.887	59	254
10	2:26.937	1:06.335	101	38.544	144	42.058	146	128	28	1:53.849	56.316	192	26.996	211	30.537	240	
11	2:16.367	1:03.877	132	35.198	90	37.292	243	148	29	1:42.140	44.647	192	26.960	211	30.533	237	252
12	1:40.386	44.233	197	26.448	211	29.705	244	255	30	1:42.585	44.681	195	27.198	211	30.706	238	251
13	1:39.877	43.727	198	26.406	211	29.744	245	257	31	1:42.515	45.013	191	26.966	212	30.536	238	253
14	1:40.206	43.992	198	26.540	211	29.674	244	253	32	1:43.121	45.339	194	27.198	212	30.584	238	252
15	1:40.242	44.035	197	26.483	212	29.724	242	257	33	1:42.733	44.669	194	27.117	211	30.947	239	251
16	1:40.386	43.973	198	26.649	211	29.764	244	256	34	1:42.492	44.969	194	26.934	211	30.589	240	253
17	1:40.431	44.041	197	26.526	211	29.864	242	258	35	1:42.264	44.784	194	27.210	211	30.270	240	253
18	1:40.659	44.123	196	26.647	211	29.889	242	255	36	1:42.172	44.678	194	27.218	212	30.276	241	255



ADAC GT Masters

Top speed list Race 2

Provisional



Circuit Zandvoort, Length: 4307m

Air temperature: 21.54°C

Track temperature: 25.96°C

Weather condition: Dry

Reg. Nr.: KNAF 0304.19.255

Sunday, August 11, 2019 13:05:00

#	Name (NAT)	Team	Car name	Speed	Lap	Race time
7	Sebastian Asch (DEU)	HB Racing (AUT)	Ferrari 488 GT3	260.24	2	1:52.723
82	Franck Perera (FRA)	ORANGE1 by GRT Grasser (AUT)	Lamborghini Huracan GT3 EVO	260.24	17	28:49.794
33	Filip Salaquarda (CZE)	Team ISR (CZE)	Audi R8 LMS GT3	260.24	27	46:52.414
77	Marvin Kirchhöfer (DEU)	Callaway Competition (DEU)	Corvette C7 GT3-R	259.61	7	10:07.072
14	Jens Klingmann (DEU)	MRS GT-Racing (DEU)	BMW M6 GT3	259.61	7	10:12.263
3	Maximilian Hackländer (DEU)	Aust Motorsport (DEU)	Audi R8 LMS GT3	258.99	13	22:26.434
8	Dennis Marschall (DEU)	HCB-Rutronik-Racing	Audi R8 LMS GT3	258.99	27	47:04.860
13	David Jahn (DEU)	RWT Racing (AUT)	Corvette C7 GT3-R	258.37	3	3:35.595
99	Daniel Keilwitz (DEU)	PROpeak Performance	Aston Martin Vantage AMR GT3	258.37	17	29:03.278
31	Patric Niederhauser (CHE)	HCB-Rutronik-Racing	Audi R8 LMS GT3	258.37	29	50:12.744
25	Christopher Haase (DEU)	BWT Mücke Motorsport (DEU)	Audi R8 LMS GT3	257.75	6	8:28.782
47	Maximilian Götz (DEU)	MANN-FILTER Team HTP (DEU)	Mercedes-AMG GT3	257.75	7	10:07.510
1	Thomas Preining (AUT)	Precote Herberth Motorsport (DEU)	Porsche 911 GT3 R	257.75	15	25:45.019
28	Dries Vanthoor (BEL)	Montaplast by Land-Motorsport (DEU)	Audi R8 LMS GT3	257.75	16	27:09.519
48	Philip Ellis (GBR)	MANN-FILTER Team HTP (DEU)	Mercedes-AMG GT3	257.14	6	8:20.068
11	Pierre Kaffer (DEU)	EFP Car Collection by TECE	Audi R8 LMS GT3	257.14	6	8:36.152
63	Christian Engelhart (DEU)	ORANGE1 by GRT Grasser (AUT)	Lamborghini Huracan GT3 EVO	257.14	13	22:14.879
20	Kelvin Snoeks (NLD)	Team ZAKSPEED BKK Mobil Oil Racing (DEU)	Mercedes-AMG GT3	257.14	13	22:23.337
4	Stephane Tribaudini (FRA)	Aust Motorsport (DEU)	Audi R8 LMS GT3	257.14	13	22:26.960
71	William Tregurtha (GBR)	T3 Motorsport	Audi R8 LMS GT3	257.14	17	29:06.091
19	Michele Beretta (ITA)	ORANGE1 by GRT Grasser (AUT)	Lamborghini Huracan GT3 EVO	257.14	26	45:09.064
12	Mattia Drudi (ITA)	EFP Car Collection by TECE	Audi R8 LMS GT3	257.14	27	47:04.080
24	Markus Winkelhock (DEU)	BWT Mücke Motorsport (DEU)	Audi R8 LMS GT3	256.53	6	8:24.196
36	Aidan Read (AUS)	Schütz Motorsport (DEU)	Mercedes-AMG GT3	256.53	13	22:26.170
29	Max Hofer (AUT)	Montaplast by Land-Motorsport (DEU)	Audi R8 LMS GT3	256.53	25	43:25.782
17	Timo Bernhard (DEU)	KÜS TEAM75 Bernhard (DEU)	Porsche 911 GT3 R	256.53	36	1:01:55.612
2	Maro Engel (DEU)	TOKSPORT WRT (DEU)	Mercedes-AMG GT3	255.92	6	8:21.222
26	Frederic Vervisch (BEL)	BWT Mücke Motorsport (DEU)	Audi R8 LMS GT3	255.92	17	28:56.707
18	Matteo Cairoli (ITA)	KÜS TEAM75 Bernhard (DEU)	Porsche 911 GT3 R	255.92	17	28:58.718
69	Marco Holzer (DEU)	Iron Force Racing	Porsche 911 GT3 R	255.31	7	10:09.945
21	Jimmy Eriksson (SWE)	Team ZAKSPEED BKK Mobil Oil Racing (DEU)	Mercedes-AMG GT3	255.31	13	22:22.237