

ADAC GT Masters

Result List Race 1

Provisional



Red Bull Ring, Length: 4318m

Air temperature: 26.95°C

Track temperature: 31.66°C

Weather condition: Dry

Reg. Nr.: Amf-CR08/2019

Saturday, June 8, 2019 14:45:00

started : 30 classified : 25 not classified : 5

	Drivers	Team	Car	Laps	Total Time	Gap	Kph	Lap	Time	Kph
1	14 N.Sylvest(DNK)(J)/J.Klingmann(DEU)	MRS GT-Racing(DEU)	BMW M6 GT3	40	1:01:42.944		168.0	9	1:30.000	172.7
2	13 S.Barth(DEU)(T)/D.Jahn(DEU)	RWT Racing(AUT)	Corvette C7 GT3-R	40	1:01:43.233	0.289	168.1	9	1:30.179	172.3
3	17 K.Bachler(AUT)/T.Bernhard(DEU)	KÜS TEAM75 Bernhard(DEU)	Porsche 911 GT3 R	40	1:01:44.981	2.037	167.9	10	1:30.160	172.4
4	31 P.Niederhauser(CHE)/ K.van der Linde(ZAF)	HCB-Rutronik-Racing	Audi R8 LMS GT3	40	1:01:48.575	5.631	167.9	28	1:30.342	172.0
5	77 M.Pommer(DEU)/ M.Kirchhöfer(DEU)	Callaway Competition(DEU)	Corvette C7 GT3-R	40	1:01:49.742	6.798	167.8	36	1:30.196	172.3
6	29 M.Hofer(AUT)(J)/ C.Mies(DEU)	MontaplastbyLand-Motorsport(DEU)	Audi R8 LMS GT3	40	1:01:54.077	11.133	167.7	37	1:30.522	171.7
7	1 R.Renauer(DEU)/ T.Preining(AUT)	Precote Herberth Motorsport(DEU)	Porsche 911 GT3 R	40	1:02:02.407	19.463	167.4	29	1:30.137	172.4
8	21 L.Auer(AUT)/J.Eriksson(SWE)	TeamZAKSPEEDBKKMobilOilRacing	Mercedes-AMG GT3	40	1:02:09.468	26.524	167.0	11	1:30.728	171.3
9	25 J.Schmidt(CHE)(J)/ C.Haase(DEU)	BWT Mücke Motorsport(DEU)	Audi R8 LMS GT3	40	1:02:12.175	29.231	166.9	29	1:30.878	171.0
10	7 S.Asch(DEU)/ L.Ludwig(DEU)	HB Racing(AUT)	Ferrari 488 GT3	40	1:02:15.514	32.570	166.8	34	1:30.794	171.2
11	33 F.Salaquarda(CZE)/ F.Stippler(DEU)	Team ISR(CZE)	Audi R8 LMS GT3	40	1:02:17.059	34.115	166.7	39	1:30.913	170.9
12	28 R.Feller(CHE)(J)/ D.Vanthoor(BEL)	MontaplastbyLand-Motorsport(DEU)	Audi R8 LMS GT3	40	1:02:18.996	36.052	166.4	27	1:30.467	171.8
13	48 F.Vettel(DEU)(J)/ P.Ellis(GBR)	MANN-FILTER Team HTP(DEU)	Mercedes-AMG GT3	40	1:02:20.367	37.423	167.1	38	1:30.592	171.5
14	20 M.Wishofer(AUT)(J)/K.Snoeks(NLD)	TeamZAKSPEEDBKKMobilOilRacing	Mercedes-AMG GT3	40	1:02:22.710	39.766	166.5	6	1:30.842	171.1
15	12 M.Drudi(ITA)(J)/F.Spengler(DEU)	EFP Car Collection by TECE	Audi R8 LMS GT3	40	1:02:34.427	51.483	165.9	6	1:30.882	171.0
16	11 E.Erhart(DEU)/P.Kaffer(DEU)	EFP Car Collection by TECE	Audi R8 LMS GT3	40	1:02:35.811	52.867	166.0	6	1:31.119	170.5
17	69 J.Slooten(DEU)(T)/ L.Luhr(DEU)	Iron Force Racing	Porsche 911 GT3 R	40	1:02:36.226	53.282	166.0	32	1:31.031	170.7
18	36 M.Dienst(DEU)(J)/A.Read(AUS)(J)	Schütz Motorsport(DEU)	Mercedes-AMG GT3	40	1:02:37.248	54.304	165.9	12	1:30.967	170.8
19	71 W.Tregurtha(GBR)(J)/ M.Paul(DEU)(J)	T3 Motorsport	Audi R8 LMS GT3	40	1:02:37.748	54.804	165.7	28	1:30.948	170.9
20	4 A.Hoti(DEU)(J)/ S.Tribaudini(FRA)(T)	Aust Motorsport(DEU)	Audi R8 LMS GT3	40	1:03:12.721	1:29.777	164.4	26	1:31.203	170.4
21	19 M.Beretta(ITA)(J)/M.Mapelli(ITA)	ORANGE1 by GRT Grasser(AUT)	LamborghiniHuracanGT3E	38	59:47.513	2 LAPS	165.1	6	1:30.864	171.0
22	24 M.Ortmann(DEU)(J)/ M.Winkelhock(DEU)	BWT Mücke Motorsport(DEU)	Audi R8 LMS GT3	33	54:16.651	7 LAPS	157.7	26	1:30.961	170.8
23	99 D.Keilwitz(DEU)/M.Martin(BEL)	PROpeak Performance	AstonMartinVantageAMR(32	50:11.583	8 LAPS	165.4	6	1:30.908	170.9
24	26 N.Rogivue(CHE)(J)/ F.Vervisch(BEL)	BWT Mücke Motorsport(DEU)	Audi R8 LMS GT3	31	50:00.142	9 LAPS	161.3	28	1:30.855	171.0
25	63 M.Bortolotti(ITA)/ C.Engelhart(DEU)	ORANGE1 by GRT Grasser(AUT)	LamborghiniHuracanGT3E	31	51:08.287	9 LAPS	157.0	23	1:30.744	171.3

Not classified

3	R.Lips(CHE)(T)/M.Hackländer(DEU)	Aust Motorsport(DEU)	Audi R8 LMS GT3	27	48:25.902	13 LAPS	144.3	9	1:31.387	170.0
82	R.Ineichen(CHE)(T)/ F.Perera(FRA)	ORANGE1 by GRT Grasser(AUT)	LamborghiniHuracanGT3E	26	41:46.567	14 LAPS	161.7	24	1:30.815	171.1
18	A.de Leener(BEL)/M.Cairolì(ITA)	KÜS TEAM75 Bernhard(DEU)	Porsche 911 GT3 R	21	33:32.531	19 LAPS	162.9	12	1:30.850	171.1
47	I.Dontje(NLD)/ M.Götz(DEU)	MANN-FILTER Team HTP(DEU)	Mercedes-AMG GT3	20	43:42.809	20 LAPS	116.9	16	1:30.085	172.5
8	D.Marschall(DEU)(J)/C.Schreiner(DEU)(J)	HCB-Rutronik-Racing	Audi R8 LMS GT3	2	3:10.846	38 LAPS	169.5	2	1:31.667	169.5

Fastest lap of the race. Car 14 driver Nicolai Sylvest on lap 9. Time 1:30.000, average speed 172.7 km/h.

Subject to final scrutineering!

Publication time:	Clerk of the Course: Andy Meklau	Timekeeper: Steffen Ruhl
-------------------	----------------------------------	--------------------------

ver: 1.0

www.adac.de/motorsport

Page 1 / 1 printed: 8.6.2019 15:52

ADAC Vorteilswelt

Audi Sport

motorsport

CAMP DAVID

DEKRA

Castrol

Herrenausstatter.de

KÄRCHER

kfzteile24

KÜHNE+NAGEL

IRELLI

postcon

FR RACING

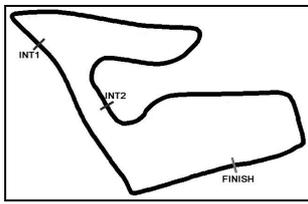
RAVENOL

SPORT Bild

WIM BUSCH

DMSB

2019 INTERNATIONAL SERIES



ADAC GT Masters

Class Result List Race 1



Provisional

Reg. Nr.: Amf-CR08/2019

Saturday, June 8, 2019 14:45:00

Red Bull Ring, Length: 4318m

Air temperature: 26.95°C

Track temperature: 31.66°C

Weather condition: Dry

started : 30 classified : 25 not classified : 5

Drivers	Team	Car	Laps	Time	Gap	Kph	Best Lap
---------	------	-----	------	------	-----	-----	----------

CLASS: Junior

Started: 14

Classified: 13

Not Classified: 1

1	14	N.Sylvest(DNK) /J.Klingmann(DEU)	MRS GT-Racing(DEU)	BMW M6 GT3	40	1:01:42.944	168.0	1:30.000	9	
2	29	M.Hofer(AUT) / C.Mies(DEU)	MontaplastbyLand-Motorsport(DEU)	Audi R8 LMS GT3	40	1:01:54.077	11.133	167.7	1:30.522	37
3	25	J.Schmidt(CHE) / C.Haase(DEU)	BWT Mücke Motorsport(DEU)	Audi R8 LMS GT3	40	1:02:12.175	29.231	166.9	1:30.878	29
4	28	R.Feller(CHE) / D.Vanthoor(BEL)	MontaplastbyLand-Motorsport(DEU)	Audi R8 LMS GT3	40	1:02:18.996	36.052	166.4	1:30.467	27
5	48	F.Vettel(DEU) / P.Ellis(GBR)	MANN-FILTER Team HTP(DEU)	Mercedes-AMG GT3	40	1:02:20.367	37.423	167.1	1:30.592	38
6	20	M.Wishofer(AUT) /K.Snoeks(NLD)	TeamZAKSPEEDBKKMobilOilRac	Mercedes-AMG GT3	40	1:02:22.710	39.766	166.5	1:30.842	6
7	12	M.Drudi(ITA) /F.Spengler(DEU)	EFP Car Collection by TECE	Audi R8 LMS GT3	40	1:02:34.427	51.483	165.9	1:30.882	6
8	36	M.Dienst(DEU) /A.Read(AUS)	Schütz Motorsport(DEU)	Mercedes-AMG GT3	40	1:02:37.248	54.304	165.9	1:30.967	12
9	71	W.Tregurtha(GBR) / M.Paul(DEU)	T3 Motorsport	Audi R8 LMS GT3	40	1:02:37.748	54.804	165.7	1:30.948	28
10	4	A.Hoti(DEU) / S.Tribaudini(FRA)	Aust Motorsport(DEU)	Audi R8 LMS GT3	40	1:03:12.721	1:29.777	164.4	1:31.203	26
11	19	M.Beretta(ITA) /M.Mapelli(ITA)	ORANGE1 by GRT Grasser(AUT)	Lamborghini Huracan GT3 EVO	38	59:47.513	2LAPS	165.1	1:30.864	6
12	24	M.Ortmann(DEU) / M.Winkelhock(DEU)	BWT Mücke Motorsport(DEU)	Audi R8 LMS GT3	33	54:16.651	7LAPS	157.7	1:30.961	26
13	26	N.Rogivue(CHE) / F.Vervisch(BEL)	BWT Mücke Motorsport(DEU)	Audi R8 LMS GT3	31	50:00.142	9LAPS	161.3	1:30.855	28

Not classified

8	D.Marschall(DEU) /C.Schreiner(DEU)	HCB-Rutronik-Racing	Audi R8 LMS GT3	2	3:10.846	38LAPS	169.5	1:31.667	2
---	---	---------------------	-----------------	---	-----------------	--------	-------	----------	---

CLASS: Trophy

Started: 5

Classified: 3

Not Classified: 2

1	13	S.Barth(DEU) /D.Jahn(DEU)	RWT Racing(AUT)	Corvette C7 GT3-R	40	1:01:43.233	168.1	1:30.179	9	
2	69	J.Slooten(DEU) / L.Luhr(DEU)	Iron Force Racing	Porsche 911 GT3 R	40	1:02:36.226	52.993	166.0	1:31.031	32
3	4	A.Hoti(DEU) / S.Tribaudini(FRA)	Aust Motorsport(DEU)	Audi R8 LMS GT3	40	1:03:12.721	1:29.488	164.4	1:31.203	26

Not classified

3	R.Lips(CHE) /M.Hackländer(DEU)	Aust Motorsport(DEU)	Audi R8 LMS GT3	27	48:25.902	13LAPS	144.3	1:31.387	9
82	R.Ineichen(CHE) / F.Perera(FRA)	ORANGE1 by GRT Grasser(AUT)	Lamborghini Huracan GT3 EVO	26	41:46.567	14LAPS	161.7	1:30.815	24

Subject to final scrutineering!

Publication time:

Clerk of the Course: Andy Meklau

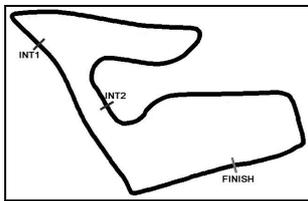
Timekeeper: Steffen Ruhl

ver: 1.0

www.adac.de/motorsport

Page 1/ 1 printed: 8.6.2019 15:52





ADAC GT Masters

Sector List Race 1



Provisional

Reg. Nr.: Amf-CR08/2019

Saturday, June 8, 2019 14:45:00

Red Bull Ring, Length: 4318m

Air temperature: 26.95°C

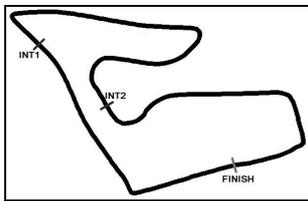
Track temperature: 31.66°C

Weather condition: Dry

Lap	Time	SE1	SP1	SE2	SP2	SE3	SP3	TSP	Lap	Time	SE1	SP1	SE2	SP2	SE3	SP3	TSP
1 Renauer, DEU / Preining, AUT									theoretical besttime: 1:30.047								
1	1:42.224	29.343	230	43.628	149	29.253	203	230	21	1:31.018	23.272	229	40.165	173	27.581	205	229
2	1:33.230	23.633	237	41.241	150	28.356	204	237	22	1:30.787	22.903	234	40.173	166	27.711	207	234
3	1:32.984	23.196	236	41.355	148	28.433	205	236	23	1:31.016	23.067	229	40.405	165	27.544	206	229
4	1:31.335	22.994	236	40.456	155	27.885	204	236	24	1:30.619	22.959	234	39.983	167	27.677	204	234
5	1:31.167	23.057	234	40.296	152	27.814	205	234	25	1:30.542	23.046	233	39.877	169	27.619	205	233
6	1:31.153	22.983	234	40.304	151	27.866	206	234	26	1:30.547	22.989	232	39.857	169	27.701	205	232
7	1:31.338	23.126	232	40.359	157	27.853	204	232	27	1:30.748	23.070	232	39.957	167	27.721	206	232
8	1:31.282	23.073	232	40.397	159	27.812	205	232	28	1:31.084	22.957	231	40.493	166	27.634	205	231
9	1:31.064	22.952	234	40.294	159	27.818	205	234	29	1:30.137	22.906	232	39.832	169	27.399	206	232
10	1:30.959	22.994	233	40.224	159	27.741	204	233	30	1:30.296	22.932	232	39.789	167	27.575	205	232
11	1:31.196	23.029	233	40.402	157	27.765	206	233	31	1:30.959	23.009	232	40.106	167	27.844	205	232
12	1:31.388	23.058	234	40.461	152	27.869	206	234	32	1:30.707	23.062	234	39.973	167	27.672	206	234
13	1:31.331	23.080	235	40.464	156	27.787	206	235	33	1:30.758	23.071	232	39.945	167	27.742	205	232
14	1:31.774	23.007	234	40.808	154	27.959	205	234	34	1:31.085	23.098	232	39.964	168	28.023	201	232
15	1:31.584	23.155	234	40.448	156	27.981	204	234	35	1:31.022	23.227	232	39.901	166	27.894	204	232
16	1:31.322	23.312	233	40.359	160	27.651	206	233	36	1:30.820	23.054	232	40.116	168	27.650	206	232
17	1:35.667	23.080	234	40.472	160	32.115		234	37	1:30.784	23.049	232	39.943	167	27.792	206	232
18	2:35.810	1:28.007	229	40.100	171	27.703	206	229	38	1:30.569	22.995	231	39.839	168	27.735	206	231
19	1:30.325	23.049	231	39.745	175	27.531	206	231	39	1:30.512	22.948	234	39.866	167	27.698	206	234
20	1:30.780	22.954	232	40.048	168	27.778	204	232	40	1:30.484	23.019	232	39.776	167	27.689	205	232

3 Lips, CHE / Hackländer, DEU									theoretical besttime: 1:31.194								
1	1:46.242	30.847	231	45.235	160	30.160	196	231	15	1:31.893	23.486	230	40.373	165	28.034	202	230
2	1:33.099	23.580	233	40.960	165	28.559	201	233	16	1:31.887	23.286	232	40.584	164	28.017	204	232
3	1:32.240	23.311	234	40.565	164	28.364	203	234	17	1:32.017	23.163	231	40.723	162	28.131	201	231
4	1:32.264	23.248	234	40.623	162	28.393	204	234	18	1:36.178	23.398	230	40.727	165	32.053		230
5	1:31.785	23.202	234	40.421	162	28.162	203	234	19	2:36.275	1:27.014	228	40.995	167	28.266	203	228
6	1:31.874	23.136	234	40.609	161	28.129	203	234	20	1:32.283	23.239	232	40.942	167	28.102	204	232
7	1:31.958	23.124	233	40.759	164	28.075	203	233	21	1:31.662	23.132	231	40.504	164	28.026	206	231
8	1:31.529	23.144	231	40.369	167	28.016	204	231	22	1:31.551	23.135	233	40.252	165	28.164	204	233
9	1:31.387	23.130	232	40.302	165	27.955	204	232	23	1:31.621	23.075	233	40.508	162	28.038	204	233
10	1:32.007	23.282	231	40.658	164	28.067	203	231	24	1:31.440	23.117	234	40.304	168	28.019	203	234
11	1:31.925	23.287	231	40.501	167	28.137	204	231	25	1:31.495	23.087	233	40.164	161	28.244	204	233
12	1:31.730	23.267	230	40.397	164	28.066	205	230	26	6:41.120	23.365	231	40.314	160	5:37.441		231
13	1:31.765	23.276	232	40.416	165	28.073	204	232	27	2:04.243	43.703	212	44.984	150	35.556		212
14	1:32.432	23.376	232	40.809	167	28.247	202	232									

4 Hoti, DEU / Tribaudini, FRA									theoretical besttime: 1:31.012								
1	1:45.957	31.222	212	45.089	151	29.646	201	212	21	2:43.693	1:34.641	225	40.804	161	28.248	203	225
2	1:33.730	23.462	232	41.684	169	28.584	201	232	22	1:31.910	23.322	230	40.412	164	28.176	203	230
3	1:33.824	23.484	232	41.328	157	29.012	200	232	23	1:31.613	23.184	230	40.466	162	27.963	203	230
4	1:33.966	23.792	229	41.500	156	28.674	202	229	24	1:31.820	23.494	230	40.333	165	27.993	203	230
5	1:38.924	23.457	230	46.136	148	29.331	200	230	25	1:31.637	23.492	229	40.200	166	27.945	204	229
6	1:33.312	23.689	228	41.042	153	28.581	201	228	26	1:31.203	23.222	229	39.986	168	27.995	204	229
7	1:32.574	23.487	228	40.764	154	28.323	201	228	27	1:31.594	23.437	229	40.151	164	28.006	204	229
8	1:32.930	23.496	228	40.843	150	28.591	202	228	28	1:31.454	23.243	230	40.234	166	27.977	203	230
9	1:32.387	23.506	228	40.585	154	28.296	202	228	29	1:31.753	23.264	230	40.321	167	28.168	204	230
10	1:32.520	23.554	228	40.584	158	28.382	202	228	30	1:31.709	23.246	230	40.286	164	28.177	203	230
11	1:32.649	23.503	228	40.691	152	28.455	203	228	31	1:31.544	23.190	231	40.231	171	28.123	201	231
12	1:32.504	23.350	228	40.866	153	28.288	202	228	32	1:31.353	23.274	231	40.217	165	27.862	204	231
13	1:32.619	23.587	228	40.724	158	28.308	201	228	33	1:33.941	23.219	230	41.681	166	29.041	203	230
14	1:32.183	23.314	230	40.701	154	28.168	202	230	34	1:31.596	23.344	232	40.228	161	28.024	204	232
15	1:33.248	23.628	228	40.998	156	28.622	195	228	35	1:32.239	23.172	231	40.655	164	28.412	204	231
16	1:33.347	23.703	230	41.078	156	28.566	201	230	36	1:32.201	23.466	230	40.665	161	28.070	203	230
17	1:33.161	23.587	229	41.059	156	28.515	201	229	37	1:31.943	23.363	230	40.530	156	28.050	205	230
18	1:32.842	23.577	228	40.951	161	28.314	201	228	38	1:31.853	23.164	231	40.438	168	28.251	203	231
19	1:32.931	23.564	228	40.845	155	28.522	202	228	39	1:32.006	23.338	230	40.453	167	28.215	203	230
20	1:38.213	23.613	228	41.248	155	33.352		228	40	1:31.838	23.207	231	40.604	166	28.027	203	231



ADAC GT Masters



Sector List Race 1

Provisional

Reg. Nr.: Amf-CR08/2019

Saturday, June 8, 2019 14:45:00

Red Bull Ring, Length: 4318m

Air temperature: 26.95°C

Track temperature: 31.66°C

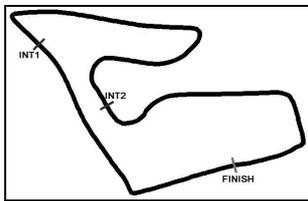
Weather condition: Dry

Lap	Time	SE1	SP1	SE2	SP2	SE3	SP3	TSP	Lap	Time	SE1	SP1	SE2	SP2	SE3	SP3	TSP
7 Asch, DEU / Ludwig, DEU									theoretical besttime: 1:30.529								
1	1:41.812	29.707	207	42.733	163	29.372	202	207	21	1:30.949	23.164	231	40.019	174	27.766	205	231
2	1:33.229	23.801	229	41.090	162	28.338	204	229	22	1:31.065	23.063	232	40.222	171	27.780	204	232
3	1:32.976	23.412	232	41.323	150	28.241	203	232	23	1:31.245	23.080	231	40.277	168	27.888	204	231
4	1:31.202	23.073	234	40.275	167	27.854	202	234	24	1:32.660	23.550	233	40.878	164	28.232	206	233
5	1:31.226	23.126	230	40.264	161	27.836	205	230	25	1:31.426	23.319	230	40.261	167	27.846	204	230
6	1:31.205	22.925	235	40.443	168	27.837	203	235	26	1:31.293	23.204	229	40.182	167	27.907	206	229
7	1:31.252	22.996	235	40.380	167	27.876	204	235	27	1:31.540	23.395	230	40.202	169	27.943	206	230
8	1:31.097	23.090	230	40.212	170	27.795	203	230	28	1:31.365	23.203	231	40.309	167	27.853	205	231
9	1:31.100	23.121	233	40.107	167	27.872	205	233	29	1:31.364	23.175	232	40.261	165	27.928	204	232
10	1:31.112	23.076	234	40.160	168	27.876	204	234	30	1:31.709	23.174	232	40.515	164	28.020	203	232
11	1:31.048	23.091	234	40.285	169	27.672	204	234	31	1:31.919	23.410	231	40.495	169	28.014	203	231
12	1:31.577	23.364	230	40.257	166	27.956	203	230	32	1:31.893	23.310	233	40.709	170	27.874	203	233
13	1:31.394	23.097	233	40.340	166	27.957	204	233	33	1:30.868	23.116	230	39.999	173	27.753	203	230
14	1:31.847	23.191	230	40.524	168	28.132	203	230	34	1:30.794	23.095	232	40.029	173	27.670	206	232
15	1:31.359	23.179	232	40.206	169	27.974	203	232	35	1:31.063	23.222	231	40.022	166	27.819	204	231
16	1:31.357	23.272	231	40.128	166	27.957	203	231	36	1:30.820	23.154	232	40.008	173	27.658	204	232
17	1:35.096	23.207	232	40.242	166	31.647		232	37	1:30.818	23.080	232	40.042	171	27.696	204	232
18	2:37.682	1:29.742	228	40.180	169	27.760	204	228	38	1:30.967	23.149	230	40.077	169	27.741	205	230
19	1:31.018	23.181	230	40.232	169	27.605	206	230	39	1:30.885	23.135	231	40.075	173	27.675	206	231
20	1:30.958	23.097	230	40.131	168	27.730	203	230	40	1:31.324	23.184	230	40.141	167	27.999	203	230

8 Marschall, DEU / Schreiner, DEU									theoretical besttime: 1:31.509								
1	1:39.179	28.547	220	42.258	166	28.374	202	220	3	23.095	232						232
2	1:31.667	23.253	230	40.588	165	27.826	203	230									

11 Erhart, DEU / Kaffer, DEU									theoretical besttime: 1:30.967								
1	1:43.880	30.276	220	43.594	167	30.010	198	220	21	1:31.641	23.333	231	40.262	168	28.046	203	231
2	1:32.177	23.565	231	40.499	163	28.113	203	231	22	1:31.185	23.156	232	40.078	169	27.951	204	232
3	1:32.707	23.142	234	40.985	147	28.580	203	234	23	1:31.368	23.321	231	40.029	175	28.018	202	231
4	1:31.509	23.154	234	40.442	167	27.913	204	234	24	1:31.694	23.259	232	40.151	177	28.284	200	232
5	1:31.506	23.280	233	40.326	166	27.900	204	233	25	1:31.689	23.328	231	40.226	175	28.135	202	231
6	1:31.119	23.250	232	40.037	166	27.832	205	232	26	1:31.950	23.446	230	40.255	169	28.249	202	230
7	1:31.223	23.187	231	40.160	166	27.876	204	231	27	1:31.587	23.364	231	40.193	174	28.030	203	231
8	1:31.531	23.260	231	40.188	166	28.083	204	231	28	1:31.806	23.294	230	40.349	176	28.163	203	230
9	1:32.415	23.317	232	40.999	162	28.099	204	232	29	1:31.214	23.265	231	40.094	167	27.855	204	231
10	1:31.243	23.111	232	40.169	169	27.963	204	232	30	1:31.311	23.247	232	40.039	177	28.025	202	232
11	1:31.547	23.162	232	40.418	169	27.967	204	232	31	1:31.448	23.314	231	40.194	164	27.940	204	231
12	1:31.529	23.408	230	40.239	169	27.882	205	230	32	1:31.143	23.253	234	40.036	171	27.854	204	234
13	1:32.232	23.343	231	40.579	166	28.310	204	231	33	1:31.429	23.237	232	40.138	165	28.054	204	232
14	1:32.835	23.439	232	41.218	162	28.178	204	232	34	1:32.154	23.291	234	40.479	161	28.384	202	234
15	1:32.099	23.380	231	40.684	166	28.035	204	231	35	1:32.924	23.286	233	40.645	160	28.993	198	233
16	1:33.237	23.404	232	40.977	164	28.856	204	232	36	1:32.554	23.930	230	40.652	166	27.972	204	230
17	1:32.140	23.197	232	40.591	168	28.352	203	232	37	1:31.252	23.112	232	40.313	169	27.827	204	232
18	1:37.283	23.458	231	41.164	164	32.661		231	38	1:31.392	23.178	231	40.284	170	27.930	204	231
19	2:37.444	1:28.685	226	40.643	170	28.116	203	226	39	1:31.861	23.346	232	40.345	167	28.170	204	232
20	1:32.729	23.555	222	40.947	167	28.227	203	222	40	1:31.824	23.287	232	40.466	166	28.071	203	232

12 Drudi, ITA / Spengler, DEU									theoretical besttime: 1:30.844								
1	1:41.439	29.481	228	42.107	166	29.851	202	228	21	1:31.542	23.187	230	40.308	166	28.047	204	230
2	1:33.199	23.563	229	41.218	162	28.418	202	229	22	1:36.385	23.192	232	40.684	167	32.509		232
3	1:32.783	23.347	231	41.392	173	28.044	203	231	23	2:36.719	1:27.717	227	40.762	167	28.240	204	227
4	1:31.001	23.054	234	40.107	177	27.840	202	234	24	1:34.353	25.573	231	40.453	167	28.327	202	231
5	1:31.368	23.296	230	40.227	169	27.845	204	230	25	1:33.375	23.783	230	41.494	156	28.098	203	230
6	1:30.882	23.062	232	40.137	175	27.683	204	232	26	1:32.186	23.490	230	40.460	171	28.236	204	230
7	1:31.186	23.125	231	40.149	169	27.912	204	231	27	1:31.854	23.381	230	40.482	164	27.991	204	230
8	1:31.206	23.110	232	40.261	173	27.835	204	232	28	1:32.454	23.370	230	40.646	163	28.438	203	230
9	1:31.080	23.055	232	40.193	173	27.832	205	232	29	1:32.756	23.659	233	40.958	158	28.139	204	233
10	1:31.249	23.152	233	40.234	174	27.863	206	233	30	1:32.188	23.313	232	40.617	161	28.258	203	232
11	1:31.350	23.058	234	40.399	171	27.893	204	234	31	1:32.533	23.426	231	40.942	159	28.165	203	231
12	1:31.231	23.163	231	40.246	173	27.822	205	231	32	1:32.024	23.374	232	40.487	163	28.163	203	232
13	1:31.668	23.214	234	40.377	167	28.077	204	234	33	1:31.922	23.306	231	40.515	164	28.101	203	231
14	1:31.599	23.259	230	40.459	170	27.881	204	230	34	1:32.160	23.352	231	40.628	164	28.180	203	231



ADAC GT Masters

Sector List Race 1



Provisional

Reg. Nr.: Amf-CR08/2019

Saturday, June 8, 2019 14:45:00

Red Bull Ring, Length: 4318m

Air temperature: 26.95°C

Track temperature: 31.66°C

Weather condition: Dry

Lap	Time	SE1	SP1	SE2	SP2	SE3	SP3	TSP	Lap	Time	SE1	SP1	SE2	SP2	SE3	SP3	TSP
15	1:31.576	23.216	233	40.368	171	27.992	203	233	35	1:32.682	23.385	231	41.147	165	28.150	203	231
16	1:31.610	23.184	233	40.436	171	27.990	204	233	36	1:31.869	23.351	232	40.363	162	28.155	203	232
17	1:31.486	23.218	232	40.262	171	28.006	203	232	37	1:31.836	23.376	231	40.429	166	28.031	204	231
18	1:31.469	23.284	231	40.271	171	27.914	203	231	38	1:31.800	23.226	232	40.335	172	28.239	203	232
19	1:31.607	23.292	231	40.300	165	28.015	204	231	39	1:31.459	23.219	231	40.315	168	27.925	204	231
20	1:31.614	23.253	232	40.362	170	27.999	204	232	40	1:31.727	23.199	232	40.505	165	28.023	204	232

13 Barth, DEU / Jahn, DEU

theoretical besttime: 1:30.018

1	1:37.007	27.889	233	40.965	165	28.153	205	233	21	1:30.786	22.935	238	40.023	174	27.828	208	238
2	1:31.035	23.097	235	40.146	172	27.792	206	235	22	1:30.677	22.867	236	39.993	171	27.817	205	236
3	1:30.933	23.081	236	40.107	175	27.745	206	236	23	1:30.574	22.825	237	39.849	175	27.900	207	237
4	1:30.686	22.937	237	40.096	169	27.653	207	237	24	1:30.891	22.967	236	40.023	176	27.901	206	236
5	1:30.691	22.844	237	40.025	170	27.822	206	237	25	1:30.508	22.904	236	39.905	173	27.699	206	236
6	1:30.611	22.842	237	40.013	166	27.756	206	237	26	1:30.296	22.843	235	39.748	177	27.705	208	235
7	1:30.405	22.931	234	39.740	170	27.734	206	234	27	1:30.464	22.868	235	39.846	170	27.750	205	235
8	1:30.460	23.077	234	39.740	176	27.643	207	234	28	1:30.716	22.873	236	40.034	169	27.809	208	236
9	1:30.179	22.931	235	39.642	173	27.606	207	235	29	1:30.666	22.843	235	40.072	168	27.751	208	235
10	1:30.518	22.942	234	39.852	174	27.724	207	234	30	1:30.851	22.939	236	40.092	173	27.820	207	236
11	1:30.344	22.917	232	39.788	177	27.639	208	232	31	1:30.503	22.791	237	39.921	173	27.791	207	237
12	1:30.463	22.933	234	39.846	173	27.684	208	234	32	1:30.761	22.798	239	40.093	169	27.870	208	239
13	1:30.604	22.962	235	39.934	173	27.708	207	235	33	1:30.834	22.866	237	40.149	169	27.819	207	237
14	1:30.419	22.951	235	39.764	174	27.704	206	235	34	1:30.623	22.872	237	39.979	174	27.772	208	237
15	1:30.847	22.987	235	40.019	168	27.841	204	235	35	1:30.528	22.821	238	39.983	174	27.724	208	238
16	1:31.035	22.994	236	40.137	173	27.904	205	236	36	1:30.827	22.851	238	40.263	168	27.713	208	238
17	1:34.520	23.005	234	40.117	171	31.398		234	37	1:31.282	23.009	237	40.361	166	27.912	209	237
18	2:34.897	1:27.093	231	39.948	171	27.856	205	231	38	1:31.126	22.770	238	40.537	175	27.819	208	238
19	1:30.911	23.097	235	40.063	173	27.751	208	235	39	1:31.156	22.901	239	40.391	170	27.864	208	239
20	1:31.110	22.935	236	40.249	166	27.926	209	236	40	1:31.489	22.902	238	40.443	170	28.144	209	238

14 Sylvest, DNK / Klingmann, DEU

theoretical besttime: 1:29.962

1	1:35.676	27.181	233	40.450	176	28.045	204	233	21	1:31.207	23.152	236	40.381	178	27.674	206	236
2	1:31.656	23.446	233	40.147	177	28.063	203	233	22	1:30.956	23.093	237	40.226	175	27.637	206	237
3	1:30.710	22.958	236	40.057	173	27.695	204	236	23	1:30.760	22.986	237	40.163	177	27.611	206	237
4	1:30.523	22.865	236	40.025	176	27.633	207	236	24	1:30.793	22.992	237	40.188	176	27.613	205	237
5	1:30.488	22.859	236	40.009	177	27.620	206	236	25	1:30.795	23.049	236	40.061	175	27.685	205	236
6	1:30.233	22.848	236	39.873	175	27.512	207	236	26	1:30.621	22.971	235	39.973	174	27.677	205	235
7	1:30.352	22.943	235	39.881	174	27.528	207	235	27	1:30.922	23.031	235	40.089	177	27.802	206	235
8	1:30.197	22.909	235	39.850	172	27.438	207	235	28	1:30.609	23.008	236	40.096	176	27.505	207	236
9	1:30.000	22.836	235	39.693	177	27.471	206	235	29	1:30.504	22.949	236	39.964	176	27.591	206	236
10	1:30.246	22.931	234	39.867	177	27.448	207	234	30	1:30.791	22.991	237	40.079	174	27.721	208	237
11	1:30.325	22.857	235	39.838	174	27.630	207	235	31	1:30.846	23.026	237	40.115	176	27.705	206	237
12	1:30.524	22.913	235	40.086	176	27.525	207	235	32	1:30.955	22.962	237	40.118	178	27.875	206	237
13	1:30.439	22.935	235	39.969	174	27.535	207	235	33	1:30.748	22.950	238	40.046	174	27.752	205	238
14	1:30.525	23.018	236	39.929	173	27.578	207	236	34	1:30.684	22.950	238	40.106	172	27.628	207	238
15	1:30.551	22.939	236	40.002	173	27.610	204	236	35	1:30.668	22.962	238	40.171	173	27.535	206	238
16	1:30.660	22.996	237	40.068	171	27.596	207	237	36	1:31.180	22.885	239	40.473	174	27.822	205	239
17	1:30.729	22.955	236	40.081	173	27.693	206	236	37	1:31.122	22.943	238	40.427	172	27.752	208	238
18	1:30.528	22.888	235	39.912	171	27.728	205	235	38	1:31.164	22.955	238	40.453	173	27.756	208	238
19	1:35.047	22.966	236	40.200	174	31.881		236	39	1:31.031	22.857	239	40.433	175	27.741	208	239
20	2:35.441	1:27.174	231	40.419	175	27.848	205	231	40	1:31.738	22.831	239	40.703	175	28.204	206	239

17 Bachler, AUT / Bernhard, DEU

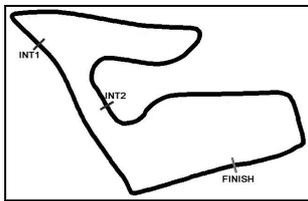
theoretical besttime: 1:29.963

1	1:36.178	27.499	229	40.607	172	28.072	202	229	21	1:31.808	23.309	230	40.565	169	27.934	205	230
2	1:31.511	23.227	232	40.219	169	28.065	202	232	22	1:31.042	23.062	233	40.186	168	27.794	205	233
3	1:30.933	23.112	232	40.052	171	27.769	203	232	23	1:30.745	23.085	232	39.837	170	27.823	205	232
4	1:30.595	23.068	232	39.831	173	27.696	203	232	24	1:30.934	23.119	233	40.061	171	27.754	204	233
5	1:30.548	23.026	232	39.923	173	27.599	203	232	25	1:31.113	23.224	232	39.917	170	27.972	203	232
6	1:30.650	23.165	231	39.836	177	27.649	204	231	26	1:30.916	23.223	230	39.851	171	27.842	204	230
7	1:30.251	23.043	231	39.584	173	27.624	204	231	27	1:30.861	23.304	230	39.742	171	27.815	205	230
8	1:30.201	23.051	230	39.614	175	27.536	204	230	28	1:30.905	23.166	230	39.884	168	27.855	205	230
9	1:30.193	23.072	230	39.672	175	27.449	205	230	29	1:30.525	23.180	231	39.776	172	27.569	206	231
10	1:30.160	23.091	230	39.666	177	27.403	205	230	30	1:30.830	23.128	232	39.826	169	27.876	205	232
11	1:30.520	22.976	230	39.919	178	27.625	204	230	31	1:30.596	23.077	232	39.785	169	27.734	205	232
12	1:30.409	23.084	230	39.773	177	27.552	205	230	32	1:31.052	23.092	233	39.995	168	27.965	204	233

ver: 1.0

www.adac.de/motorsport

Page 3/ 10 printed: 8.6.2019 15:52



ADAC GT Masters



Sector List Race 1

Provisional

Reg. Nr.: Amf-CR08/2019

Saturday, June 8, 2019 14:45:00

Red Bull Ring, Length: 4318m

Air temperature: 26.95°C

Track temperature: 31.66°C

Weather condition: Dry

Lap	Time	SE1	SP1	SE2	SP2	SE3	SP3	TSP	Lap	Time	SE1	SP1	SE2	SP2	SE3	SP3	TSP
13	1:30.375	23.130	230	39.773	176	27.472	205	230	33	1:30.726	23.046	232	39.854	170	27.826	204	232
14	1:30.502	23.043	231	39.836	174	27.623	204	231	34	1:30.878	23.052	232	39.923	170	27.903	205	232
15	1:30.558	23.056	231	39.780	174	27.722	203	231	35	1:30.601	23.136	232	39.794	170	27.671	206	232
16	1:30.669	23.143	231	39.817	175	27.709	203	231	36	1:30.688	23.084	233	39.886	169	27.718	205	233
17	1:30.835	23.103	231	39.974	175	27.758	204	231	37	1:30.877	23.139	233	39.931	168	27.807	206	233
18	1:34.613	23.127	230	39.752	178	31.734		230	38	1:30.839	23.008	232	39.931	170	27.900	204	232
19	2:36.223	1:27.757	227	40.403	172	28.063	203	227	39	1:30.782	23.117	234	39.975	170	27.690	206	234
20	1:31.502	23.281	230	40.342	169	27.879	204	230	40	1:30.837	23.015	234	39.960	171	27.862	205	234

18 de Leener, BEL / Cairoli, ITA

theoretical besttime: 1:30.540

1	1:44.261	30.159	209	43.802	161	30.300	194	209	12	1:30.850	23.073	229	40.148	168	27.629	206	229
2	1:34.074	24.166	229	41.664	158	28.244	204	229	13	1:32.087	23.241	230	40.566	151	28.280	204	230
3	1:32.023	23.315	235	40.674	160	28.034	203	235	14	1:32.134	23.260	236	40.828	166	28.046	203	236
4	1:31.680	23.210	234	40.404	158	28.066	202	234	15	1:31.293	23.208	230	40.207	160	27.878	202	230
5	1:31.474	22.973	236	40.545	163	27.956	203	236	16	1:31.203	23.156	231	40.224	163	27.823	204	231
6	1:31.409	23.313	230	40.273	166	27.823	203	230	17	1:35.578	23.162	229	40.572	159	31.844		229
7	1:31.502	23.187	230	40.241	162	28.074	203	230	18	2:35.878	1:27.742	217	40.239	171	27.897	204	217
8	1:31.451	23.083	231	40.485	162	27.883	202	231	19	1:30.864	23.223	230	39.938	171	27.703	205	230
9	1:31.509	23.104	230	40.179	161	28.226	203	230	20	1:31.872	23.154	230	40.503	167	28.215	204	230
10	1:31.159	23.066	232	40.237	155	27.856	205	232	21	1:38.883	23.383	218	40.270	165	35.230		218
11	1:31.347	23.111	231	40.440	170	27.796	204	231									

19 Beretta, ITA / Mapelli, ITA

theoretical besttime: 1:30.776

1	1:44.510	30.474	214	44.522	156	29.514	201	214	20	1:31.992	23.298	230	40.531	162	28.163	203	230
2	1:32.740	23.912	231	40.595	169	28.233	201	231	21	1:31.541	23.292	231	40.267	166	27.982	203	231
3	1:32.131	23.278	234	40.410	158	28.443	202	234	22	1:31.266	23.286	231	40.045	171	27.935	204	231
4	1:32.083	23.206	234	40.770	160	28.107	203	234	23	1:30.927	23.155	232	40.009	170	27.763	204	232
5	1:31.236	23.044	234	40.216	164	27.976	203	234	24	1:31.302	23.302	233	40.155	168	27.845	205	233
6	1:30.864	23.031	231	40.017	168	27.816	203	231	25	1:31.331	23.004	234	40.428	167	27.899	204	234
7	1:31.113	23.152	231	40.064	166	27.897	203	231	26	1:31.540	23.307	231	40.132	169	28.101	203	231
8	1:31.407	23.231	232	40.202	167	27.974	203	232	27	1:31.228	23.173	232	40.075	171	27.980	204	232
9	1:31.421	23.066	232	40.463	168	27.892	203	232	28	1:31.257	23.117	232	40.097	170	28.043	204	232
10	1:31.285	23.193	231	40.086	172	28.006	203	231	29	1:32.722	23.223	233	41.065	171	28.434	204	233
11	1:31.332	23.273	230	40.171	172	27.888	203	230	30	1:31.499	23.110	232	40.372	166	28.017	204	232
12	1:31.219	23.240	230	40.186	169	27.793	203	230	31	1:31.752	23.219	232	40.368	169	28.165	204	232
13	1:31.304	23.204	231	40.246	170	27.854	203	231	32	1:31.592	23.224	235	40.297	171	28.071	203	235
14	1:31.455	23.235	232	40.302	167	27.918	204	232	33	1:31.410	23.245	232	40.136	170	28.029	203	232
15	1:32.064	23.223	231	40.110	175	28.731	203	231	34	1:31.216	23.120	234	40.138	172	27.958	202	234
16	1:31.762	23.238	232	40.587	167	27.937	203	232	35	1:31.123	23.213	233	40.123	173	27.787	204	233
17	1:35.653	23.259	230	40.298	165	32.096		230	36	1:31.656	23.187	233	40.355	169	28.114	202	233
18	2:36.169	1:27.876	225	40.301	169	27.992	202	225	37	1:37.077	23.122	234	40.437	165	33.518		234
19	1:31.634	23.329	230	40.295	173	28.010	203	230	38	1:53.700	38.832	230	40.561	170	34.307		230

20 Wishofer, AUT / Snoeks, NLD

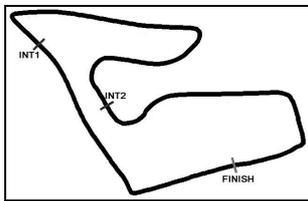
theoretical besttime: 1:30.741

1	1:41.589	28.984	233	43.173	153	29.432	201	233	21	1:32.125	23.142	233	40.378	168	28.605	205	233
2	1:32.615	23.669	235	40.802	167	28.144	204	235	22	1:35.039	23.035	233	40.291	169	31.713		233
3	1:32.695	23.204	235	41.770	173	27.721	206	235	23	2:40.012	1:31.628	230	40.638	169	27.746	204	230
4	1:30.918	22.962	234	40.210	168	27.746	206	234	24	1:31.257	23.251	233	40.319	169	27.687	206	233
5	1:31.443	23.128	234	40.453	162	27.862	205	234	25	1:31.692	23.383	233	40.315	168	27.994	202	233
6	1:30.842	22.981	234	40.192	169	27.669	206	234	26	1:31.246	23.156	232	40.240	168	27.850	205	232
7	1:31.259	23.104	234	40.267	170	27.888	205	234	27	1:31.183	23.286	232	40.110	169	27.787	205	232
8	1:31.210	23.047	233	40.197	162	27.966	204	233	28	1:31.324	23.014	235	40.362	169	27.948	204	235
9	1:31.215	23.048	234	40.236	170	27.931	205	234	29	1:31.167	23.022	235	40.214	170	27.931	203	235
10	1:31.161	23.006	235	40.220	169	27.935	205	235	30	1:31.511	23.030	235	40.416	170	28.065	203	235
11	1:31.349	23.104	234	40.329	166	27.916	204	234	31	1:31.582	23.184	235	40.323	169	28.075	203	235
12	1:31.334	23.032	234	40.231	167	28.071	203	234	32	1:32.025	23.275	236	40.465	171	28.285	204	236
13	1:31.250	23.197	234	40.292	164	27.761	206	234	33	1:32.173	23.391	232	40.882	166	27.900	204	232
14	1:31.265	23.209	233	40.248	168	27.808	205	233	34	1:31.786	23.352	234	40.488	169	27.946	202	234
15	1:31.165	23.101	236	40.221	167	27.843	205	236	35	1:31.383	23.138	235	40.309	168	27.936	204	235
16	1:31.824	23.030	237	40.785	164	28.009	205	237	36	1:31.243	23.054	235	40.400	169	27.789	204	235
17	1:31.315	22.982	235	40.480	172	27.853	206	235	37	1:31.194	23.038	234	40.349	176	27.807	205	234
18	1:31.500	23.281	232	40.447	162	27.772	206	232	38	1:31.424	23.131	233	40.489	170	27.804	206	233
19	1:31.981	23.139	233	40.326	169	28.516	204	233	39	1:32.442	23.218	234	41.083	168	28.141	204	234
20	1:31.080	23.261	233	40.129	169	27.690	207	233	40	1:31.892	23.261	235	40.640	167	27.991	206	235

ver: 1.0

www.adac.de/motorsport

Page 4/ 10 printed: 8.6.2019 15:52



ADAC GT Masters

Sector List Race 1

Provisional



Red Bull Ring, Length: 4318m

Air temperature: 26.95°C

Track temperature: 31.66°C

Weather condition: Dry

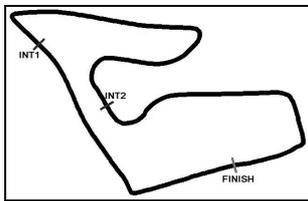
Reg. Nr.: Amf-CR08/2019

Saturday, June 8, 2019 14:45:00

Lap	Time	SE1	SP1	SE2	SP2	SE3	SP3	TSP	Lap	Time	SE1	SP1	SE2	SP2	SE3	SP3	TSP
21 Auer, AUT / Eriksson, SWE									theoretical besttime: 1:30.567								
1	1:40.470	29.465	223	42.374	162	28.631	203	223	21	1:31.525	23.289	230	40.298	167	27.938	204	230
2	1:31.982	23.163	234	40.746	159	28.073	203	234	22	1:31.180	23.273	230	40.069	166	27.838	204	230
3	1:32.090	23.230	234	40.778	157	28.082	204	234	23	1:31.022	23.198	230	40.035	167	27.789	203	230
4	1:31.374	23.242	234	40.224	168	27.908	204	234	24	1:31.126	23.251	231	40.032	168	27.843	203	231
5	1:31.065	23.094	232	40.152	168	27.819	204	232	25	1:31.121	23.236	230	40.116	169	27.769	203	230
6	1:31.129	23.058	232	40.146	166	27.925	204	232	26	1:31.021	23.264	229	39.964	170	27.793	203	229
7	1:30.996	23.031	231	40.064	165	27.901	205	231	27	1:31.006	23.226	230	39.995	170	27.785	205	230
8	1:31.086	23.077	230	40.141	168	27.868	204	230	28	1:32.326	23.175	230	41.079	162	28.072	203	230
9	1:30.920	23.010	230	39.920	169	27.990	205	230	29	1:31.323	23.312	231	40.328	167	27.683	205	231
10	1:31.192	23.133	230	40.155	166	27.904	204	230	30	1:31.300	23.226	231	40.117	165	27.957	204	231
11	1:30.728	23.095	230	39.996	169	27.637	206	230	31	1:31.078	23.281	230	40.065	168	27.732	204	230
12	1:31.296	23.331	229	40.156	165	27.809	205	229	32	1:31.419	23.294	232	40.175	167	27.950	204	232
13	1:30.973	23.109	230	40.068	167	27.796	205	230	33	1:31.230	23.310	231	40.125	168	27.795	204	231
14	1:31.289	23.162	230	40.234	166	27.893	205	230	34	1:31.395	23.199	231	40.369	164	27.827	204	231
15	1:31.387	23.251	230	40.089	168	28.047	203	230	35	1:30.971	23.206	232	40.051	167	27.714	204	232
16	1:31.584	23.317	231	40.335	164	27.932	203	231	36	1:31.013	23.211	232	40.108	168	27.694	205	232
17	1:31.363	23.218	230	40.185	168	27.960	204	230	37	1:31.457	23.315	232	40.275	165	27.867	205	232
18	1:31.403	23.232	230	40.316	167	27.855	204	230	38	1:31.332	23.283	231	40.174	167	27.875	205	231
19	1:35.202	23.221	230	40.017	168	31.964		230	39	1:30.950	23.311	232	39.992	167	27.647	205	232
20	2:37.272	1:28.790	226	40.560	162	27.922	203	226	40	1:30.872	23.122	232	40.008	169	27.742	205	232

Lap	Time	SE1	SP1	SE2	SP2	SE3	SP3	TSP	Lap	Time	SE1	SP1	SE2	SP2	SE3	SP3	TSP
24 Ortmann, DEU / Winkelhock, DEU									theoretical besttime: 1:30.877								
1	1:44.178	29.992	232	44.699	153	29.487	198	232	18	2:35.415	1:26.843	228	40.255	171	28.317	201	228
2	1:32.708	23.916	231	40.609	159	28.183	203	231	19	1:31.519	23.276	230	40.331	168	27.912	203	230
3	1:32.130	23.131	233	40.467	156	28.532	204	233	20	1:31.502	23.255	230	40.222	172	28.025	202	230
4	1:32.146	23.407	235	40.727	169	28.012	203	235	21	1:31.261	23.156	231	40.196	174	27.909	204	231
5	1:32.029	23.111	233	40.777	158	28.141	204	233	22	1:31.303	23.255	230	40.072	175	27.976	203	230
6	1:31.307	23.103	233	40.206	165	27.998	204	233	23	1:35.890	23.220	230	40.279	169	32.391		230
7	1:31.507	23.185	232	40.375	165	27.947	203	232	24	1:48.321	40.098	228	40.345	177	27.878	202	228
8	1:31.471	23.233	231	40.306	163	27.932	203	231	25	1:31.236	23.259	230	40.191	177	27.786	204	230
9	1:31.473	23.182	232	40.278	164	28.013	204	232	26	1:30.961	23.171	230	40.053	173	27.737	204	230
10	1:31.394	23.234	232	40.170	159	27.990	203	232	27	1:31.376	23.152	230	40.211	175	28.013	201	230
11	1:32.831	23.450	231	41.295	155	28.086	204	231	28	1:31.082	23.263	230	40.037	177	27.782	203	230
12	1:36.294	23.190	231	40.321	161	32.783		231	29	1:31.512	23.317	230	40.167	177	28.028	203	230
13	1:48.727	40.066	228	40.471	158	28.190	203	228	30	1:31.869	23.287	231	40.039	178	28.543	193	231
14	1:32.166	23.315	232	40.733	157	28.118	203	232	31	1:38.276	23.394	231	41.426	159	33.456		231
15	1:31.635	23.286	231	40.394	163	27.955	203	231	32	2:55.719	1:45.916	215	41.616	164	28.187	203	215
16	1:32.281	23.353	231	40.729	159	28.199	202	231	33	1:48.129	23.274	231	40.142	166	44.713		231
17	1:37.003	23.353	230	40.512	160	33.138		230									

Lap	Time	SE1	SP1	SE2	SP2	SE3	SP3	TSP	Lap	Time	SE1	SP1	SE2	SP2	SE3	SP3	TSP
25 Schmidt, CHE / Haase, DEU									theoretical besttime: 1:30.670								
1	1:41.300	29.478	231	42.493	164	29.329	198	231	21	1:35.921	23.284	228	40.360	168	32.277		228
2	1:32.609	23.716	231	40.771	166	28.122	203	231	22	2:35.979	1:27.567	227	40.478	166	27.934	205	227
3	1:32.380	23.309	231	41.159	168	27.912	201	231	23	1:31.811	23.030	232	40.740	163	28.041	204	232
4	1:31.239	23.253	230	40.262	168	27.724	202	230	24	1:31.520	23.381	231	40.498	169	27.641	204	231
5	1:31.247	23.206	231	40.325	166	27.716	203	231	25	1:31.225	23.039	231	40.206	172	27.980	203	231
6	1:31.008	23.196	230	40.029	168	27.783	203	230	26	1:30.977	23.127	229	40.046	170	27.804	204	229
7	1:31.160	23.129	230	40.204	168	27.827	203	230	27	1:31.396	23.199	230	40.085	169	28.112	204	230
8	1:31.224	23.167	230	40.180	171	27.877	203	230	28	1:30.913	23.119	230	40.002	170	27.792	204	230
9	1:31.172	23.166	230	40.127	171	27.879	203	230	29	1:30.878	23.131	231	39.999	167	27.748	204	231
10	1:31.082	23.148	231	40.152	169	27.782	204	231	30	1:31.221	23.204	231	40.089	167	27.928	203	231
11	1:31.283	23.186	230	40.221	170	27.876	204	230	31	1:31.057	23.192	231	40.100	166	27.765	204	231
12	1:31.296	23.191	230	40.254	169	27.851	203	230	32	1:31.434	23.189	232	40.334	168	27.911	204	232
13	1:31.409	23.254	230	40.342	169	27.813	203	230	33	1:31.185	23.214	231	40.197	167	27.774	204	231
14	1:31.248	23.192	230	40.219	169	27.837	203	230	34	1:31.139	23.137	231	40.047	166	27.955	204	231
15	1:31.324	23.236	231	40.173	168	27.915	203	231	35	1:31.142	23.270	231	40.057	166	27.815	204	231
16	1:31.611	23.192	232	40.613	168	27.806	203	232	36	1:31.088	23.131	232	40.270	166	27.687	205	232
17	1:31.560	23.226	230	40.320	168	28.014	204	230	37	1:31.111	23.310	232	40.068	168	27.733	205	232
18	1:31.386	23.259	230	40.295	169	27.832	202	230	38	1:31.049	23.139	231	40.062	170	27.848	205	231
19	1:31.465	23.218	230	40.216	169	28.031	202	230	39	1:31.328	23.199	232	40.133	164	27.996	205	232
20	1:31.465	23.394	229	40.275	169	27.796	204	229	40	1:31.333	23.158	231	40.199	163	27.976	205	231



ADAC GT Masters

Sector List Race 1

Provisional



Reg. Nr.: Amf-CR08/2019

Saturday, June 8, 2019 14:45:00

Red Bull Ring, Length: 4318m

Air temperature: 26.95°C

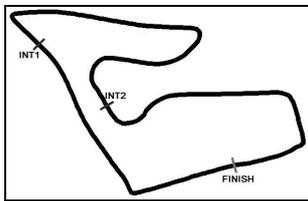
Track temperature: 31.66°C

Weather condition: Dry

Lap	Time	SE1	SP1	SE2	SP2	SE3	SP3	TSP	Lap	Time	SE1	SP1	SE2	SP2	SE3	SP3	TSP
26 Rogivue, CHE / Vervisch, BEL									theoretical besttime: 1:30.829								
1	1:49.484	30.882	213	49.131	93	29.471	201	213	17	1:36.314	23.364	228	40.413	165	32.537		228
2	1:32.528	23.382	230	41.000	163	28.146	201	230	18	2:36.198	1:27.777	227	40.314	171	28.107	202	227
3	1:31.719	23.335	231	40.343	165	28.041	203	231	19	1:31.839	23.385	230	40.423	173	28.031	203	230
4	1:32.264	23.743	231	40.566	172	27.955	200	231	20	1:33.178	23.686	225	40.894	166	28.598	201	225
5	1:31.759	23.371	230	40.315	163	28.073	201	230	21	1:32.013	23.385	230	40.687	169	27.941	203	230
6	1:31.916	23.375	230	40.599	167	27.942	203	230	22	1:31.431	23.293	229	40.389	174	27.749	203	229
7	1:31.410	23.279	228	40.282	165	27.849	203	228	23	1:36.041	23.350	229	40.698	168	31.993		229
8	1:31.619	23.309	228	40.309	164	28.001	202	228	24	1:48.045	40.000	227	40.215	170	27.830	202	227
9	1:31.632	23.314	229	40.323	166	27.995	201	229	25	1:31.565	23.363	227	40.361	170	27.841	200	227
10	1:31.795	23.413	229	40.355	163	28.027	203	229	26	1:31.706	23.551	226	40.246	171	27.909	203	226
11	1:31.839	23.318	228	40.477	167	28.044	203	228	27	1:31.289	23.375	227	40.162	174	27.752	203	227
12	1:31.785	23.413	227	40.306	166	28.066	202	227	28	1:30.855	23.201	229	40.106	174	27.548	204	229
13	1:32.337	23.378	229	40.837	162	28.122	204	229	29	1:31.369	23.196	230	40.475	171	27.698	204	230
14	1:31.985	23.243	230	40.701	162	28.041	201	230	30	1:33.399	23.175	228	41.822	157	28.402	202	228
15	1:32.038	23.502	229	40.378	166	28.158	201	229	31	2:16.746	23.304	228	41.707	154	1:11.735		228
16	1:32.044	23.412	230	40.600	163	28.032	203	230									

Lap	Time	SE1	SP1	SE2	SP2	SE3	SP3	TSP	Lap	Time	SE1	SP1	SE2	SP2	SE3	SP3	TSP
28 Feller, CHE / Vanthoor, BEL									theoretical besttime: 1:30.236								
1	1:37.279	27.627	234	41.228	156	28.424	203	234	21	1:30.977	23.047	235	40.142	174	27.788	206	235
2	1:31.397	23.197	235	40.253	167	27.947	204	235	22	1:34.926	22.939	236	40.161	174	31.826		236
3	1:31.041	23.074	236	40.068	168	27.899	203	236	23	1:46.470	38.557	234	40.281	174	27.632	206	234
4	1:30.721	23.024	234	39.868	168	27.829	204	234	24	1:30.542	23.045	234	39.875	174	27.622	207	234
5	1:30.674	22.993	233	40.011	169	27.670	205	233	25	1:32.138	23.674	233	40.796	174	27.668	205	233
6	1:30.953	23.132	232	40.001	167	27.820	206	232	26	1:31.028	23.430	231	39.945	177	27.653	206	231
7	1:31.921	23.132	232	40.717	158	28.072	204	232	27	1:30.467	23.126	232	39.830	175	27.511	206	232
8	1:31.176	23.186	232	40.170	166	27.820	204	232	28	1:30.782	23.047	235	39.973	177	27.762	206	235
9	1:31.193	23.200	233	40.086	168	27.907	205	233	29	1:31.715	23.090	237	40.719	174	27.906	205	237
10	1:30.996	23.163	232	40.012	167	27.821	206	232	30	1:30.900	23.055	234	40.053	180	27.792	204	234
11	1:30.714	23.058	231	39.861	170	27.795	206	231	31	1:30.627	23.127	235	39.837	174	27.663	206	235
12	1:30.782	23.115	230	40.005	170	27.662	205	230	32	1:31.973	23.113	238	40.587	172	28.273	204	238
13	1:30.850	23.138	231	39.911	174	27.801	205	231	33	1:31.257	23.151	234	40.275	177	27.831	204	234
14	1:30.892	23.133	231	39.983	165	27.776	205	231	34	1:30.631	23.079	235	39.786	172	27.766	208	235
15	1:30.997	23.141	232	40.013	170	27.843	204	232	35	1:30.815	23.031	236	40.094	173	27.690	206	236
16	1:31.240	23.209	232	40.090	167	27.941	203	232	36	1:30.927	22.941	237	40.231	172	27.755	208	237
17	1:35.179	23.193	230	40.119	173	31.867		230	37	1:31.227	23.086	236	40.237	169	27.904	205	236
18	2:36.676	1:28.627	230	40.235	168	27.814	202	230	38	1:31.410	23.071	235	40.215	173	28.124	200	235
19	1:30.774	23.159	232	39.911	175	27.704	204	232	39	1:31.496	23.234	235	40.266	175	27.996	205	235
20	1:31.355	23.035	235	40.439	169	27.881	206	235	40	1:31.878	23.080	235	40.271	171	28.527	204	235

Lap	Time	SE1	SP1	SE2	SP2	SE3	SP3	TSP	Lap	Time	SE1	SP1	SE2	SP2	SE3	SP3	TSP
29 Hofer, AUT / Mies, DEU									theoretical besttime: 1:30.436								
1	1:39.566	28.756	230	42.343	148	28.467	204	230	21	1:30.795	23.166	234	39.974	177	27.655	206	234
2	1:32.088	23.310	236	40.681	169	28.097	203	236	22	1:30.832	22.970	233	40.071	169	27.791	204	233
3	1:31.195	23.036	234	40.350	168	27.809	203	234	23	1:30.706	23.067	233	39.992	174	27.647	206	233
4	1:31.610	23.241	230	40.364	170	28.005	202	230	24	1:30.878	23.098	235	39.957	172	27.823	205	235
5	1:30.984	23.130	234	40.028	164	27.826	202	234	25	1:30.795	23.094	234	39.959	173	27.742	205	234
6	1:30.761	23.039	232	39.991	169	27.731	205	232	26	1:30.872	23.071	232	39.878	171	27.923	203	232
7	1:30.936	23.080	232	40.021	165	27.835	204	232	27	1:30.867	23.112	232	39.975	173	27.780	204	232
8	1:30.890	23.130	232	39.967	169	27.793	204	232	28	1:30.946	23.086	233	40.043	173	27.817	205	233
9	1:30.871	23.067	231	40.004	167	27.800	203	231	29	1:30.705	23.015	234	39.953	166	27.737	205	234
10	1:31.036	23.138	232	40.044	165	27.854	204	232	30	1:30.852	23.122	234	39.919	173	27.811	203	234
11	1:30.931	23.093	233	40.045	169	27.793	205	233	31	1:30.875	23.072	234	40.029	174	27.774	204	234
12	1:30.998	23.168	232	40.021	170	27.809	206	232	32	1:30.849	23.119	234	39.878	174	27.852	205	234
13	1:30.872	23.112	233	39.945	166	27.815	204	233	33	1:30.814	23.144	233	39.993	174	27.677	205	233
14	1:30.739	23.047	232	39.937	168	27.755	204	232	34	1:30.812	23.065	233	40.000	175	27.747	205	233
15	1:31.144	23.167	232	40.054	165	27.923	203	232	35	1:30.611	23.087	233	39.897	176	27.627	205	233
16	1:31.030	23.131	234	40.054	171	27.845	204	234	36	1:30.674	23.115	234	39.839	175	27.720	204	234
17	1:34.771	23.113	234	40.133	165	31.525		234	37	1:30.522	23.019	235	39.844	173	27.659	205	235
18	2:36.037	1:28.240	230	40.111	171	27.686	204	230	38	1:30.896	23.103	233	40.031	171	27.762	204	233
19	1:30.791	23.084	231	39.961	175	27.746	206	231	39	1:30.773	23.032	235	39.966	171	27.775	205	235
20	1:30.978	23.028	233	40.149	172	27.801	206	233	40	1:30.775	23.029	235	39.995	175	27.751	205	235



ADAC GT Masters



Sector List Race 1

Provisional

Reg. Nr.: Amf-CR08/2019

Saturday, June 8, 2019 14:45:00

Red Bull Ring, Length: 4318m

Air temperature: 26.95°C

Track temperature: 31.66°C

Weather condition: Dry

Lap	Time	SE1	SP1	SE2	SP2	SE3	SP3	TSP	Lap	Time	SE1	SP1	SE2	SP2	SE3	SP3	TSP
31 Niederhauser, CHE / van der Linde, ZAF									theoretical besttime: 1:30.213								
1	1:38.087	28.192	230	41.697	159	28.198	203	230	21	1:30.671	23.077	231	39.891	168	27.703	204	231
2	1:31.588	23.259	233	40.324	163	28.005	202	233	22	1:30.589	23.080	231	39.903	168	27.606	205	231
3	1:31.293	23.196	231	40.249	166	27.848	203	231	23	1:30.582	23.073	231	39.802	171	27.707	204	231
4	1:30.694	23.073	232	39.943	170	27.678	204	232	24	1:30.692	23.075	232	39.900	168	27.717	204	232
5	1:30.515	22.971	233	39.826	169	27.718	204	233	25	1:30.695	23.055	231	39.974	170	27.666	204	231
6	1:30.692	22.980	232	39.904	168	27.808	205	232	26	1:30.575	23.148	230	39.749	172	27.678	204	230
7	1:31.646	23.136	231	40.462	161	28.048	204	231	27	1:30.674	23.092	230	39.960	169	27.622	204	230
8	1:31.231	23.192	230	40.184	168	27.855	204	230	28	1:30.342	23.074	231	39.650	172	27.618	204	231
9	1:31.071	23.037	232	40.231	168	27.803	205	232	29	1:30.564	23.040	232	39.829	170	27.695	204	232
10	1:30.966	22.957	232	40.127	164	27.882	205	232	30	1:30.693	23.121	231	39.770	170	27.802	204	231
11	1:30.690	23.004	232	39.957	166	27.729	206	232	31	1:30.700	23.146	232	39.810	172	27.744	204	232
12	1:31.003	22.993	232	40.256	165	27.754	205	232	32	1:30.733	23.051	234	39.882	168	27.800	204	234
13	1:31.271	23.051	232	40.301	167	27.919	203	232	33	1:30.743	23.025	232	39.963	168	27.755	204	232
14	1:31.043	23.395	231	39.834	170	27.814	204	231	34	1:30.595	23.033	232	39.900	170	27.662	205	232
15	1:30.761	23.103	231	39.860	173	27.798	202	231	35	1:30.530	22.993	233	39.833	170	27.704	204	233
16	1:31.010	23.164	232	40.137	169	27.709	204	232	36	1:30.823	23.015	233	40.001	166	27.807	205	233
17	1:35.315	23.061	231	40.054	166	32.200		231	37	1:30.650	23.033	233	39.863	168	27.754	205	233
18	2:35.141	1:27.488	226	40.010	170	27.643	203	226	38	1:30.790	23.022	232	40.040	169	27.728	205	232
19	1:30.500	23.134	230	39.734	175	27.632	204	230	39	1:30.769	23.064	234	39.919	168	27.786	205	234
20	1:30.815	23.045	230	39.997	171	27.773	203	230	40	1:30.833	22.968	232	40.066	171	27.799	205	232

33 Salaquarda, CZE / Stippler, DEU									theoretical besttime: 1:30.762								
1	1:41.938	29.939	217	42.709	160	29.290	203	217	21	1:35.349	23.230	231	40.134	169	31.985		231
2	1:32.942	23.527	237	41.017	160	28.398	203	237	22	2:36.313	1:27.887	230	40.477	169	27.949	203	230
3	1:32.881	23.237	235	41.469	161	28.175	204	235	23	1:31.330	23.080	234	40.038	173	28.212	201	234
4	1:31.075	23.102	234	40.156	170	27.817	204	234	24	1:31.524	23.155	235	40.236	176	28.133	204	235
5	1:31.298	23.030	234	40.407	169	27.861	205	234	25	1:31.717	23.230	235	40.367	172	28.120	204	235
6	1:31.171	23.141	233	40.193	174	27.837	204	233	26	1:31.322	23.146	233	40.028	172	28.148	204	233
7	1:31.330	23.278	231	40.146	167	27.906	204	231	27	1:31.159	23.131	234	40.003	168	28.025	206	234
8	1:31.022	23.175	231	40.047	169	27.800	205	231	28	1:31.621	23.041	237	40.448	170	28.132	204	237
9	1:31.205	23.087	232	40.156	172	27.962	205	232	29	1:31.504	23.177	235	40.243	172	28.084	205	235
10	1:31.090	23.122	232	40.055	172	27.913	205	232	30	1:31.491	23.176	235	40.302	169	28.013	204	235
11	1:31.102	23.114	232	40.060	167	27.928	206	232	31	1:31.739	23.038	237	40.634	170	28.067	205	237
12	1:31.394	23.131	232	40.384	167	27.879	205	232	32	1:32.171	23.120	237	40.792	166	28.259	204	237
13	1:31.465	23.132	233	40.321	171	28.012	206	233	33	1:31.224	23.202	234	40.075	175	27.947	204	234
14	1:31.776	23.161	234	40.616	164	27.999	206	234	34	1:30.971	23.090	234	40.117	171	27.764	205	234
15	1:32.867	23.190	232	41.500	160	28.177	204	232	35	1:30.962	23.095	235	40.037	174	27.830	205	235
16	1:31.375	23.195	234	40.323	166	27.857	204	234	36	1:31.004	23.067	235	40.124	175	27.813	206	235
17	1:31.504	23.075	234	40.312	166	28.117	204	234	37	1:31.036	23.033	235	40.120	173	27.883	204	235
18	1:31.399	23.226	231	40.301	168	27.872	203	231	38	1:31.155	23.191	232	40.040	172	27.924	205	232
19	1:31.273	23.238	231	40.126	166	27.909	204	231	39	1:30.913	23.168	233	39.968	173	27.777	205	233
20	1:31.239	23.247	231	40.110	168	27.882	205	231	40	1:31.208	23.152	234	40.126	175	27.930	204	234

36 Dienst, DEU / Read, AUS									theoretical besttime: 1:30.760								
1	1:44.973	28.392	228	46.850	152	29.731	200	228	21	1:31.405	23.076	229	40.448	167	27.881	204	229
2	1:33.092	23.605	220	41.221	162	28.266	204	220	22	1:35.447	23.094	231	40.299	168	32.054		231
3	1:32.616	23.511	230	41.032	164	28.073	204	230	23	2:36.979	1:27.821	225	41.082	162	28.076	204	225
4	1:31.716	23.344	235	40.263	161	28.109	204	235	24	1:31.820	23.162	229	40.588	164	28.070	203	229
5	1:31.851	23.025	235	40.677	161	28.149	203	235	25	1:31.554	23.091	232	40.492	162	27.971	204	232
6	1:31.587	23.076	234	40.425	161	28.086	204	234	26	1:31.972	23.259	230	40.490	156	28.223	204	230
7	1:31.430	23.071	232	40.450	164	27.909	205	232	27	1:32.574	23.405	231	41.042	154	28.127	204	231
8	1:31.352	23.086	233	40.254	159	28.012	205	233	28	1:31.826	23.192	231	40.594	157	28.040	204	231
9	1:31.348	23.062	234	40.356	161	27.930	205	234	29	1:32.465	23.159	234	41.075	155	28.231	204	234
10	1:30.983	23.034	235	40.213	164	27.736	205	235	30	1:32.186	23.208	234	40.695	158	28.283	203	234
11	1:31.481	22.970	234	40.663	166	27.848	205	234	31	1:32.679	23.175	234	40.942	157	28.562	203	234
12	1:30.967	23.059	231	40.201	168	27.707	206	231	32	1:31.909	23.190	234	40.667	156	28.052	204	234
13	1:31.650	23.140	232	40.392	164	28.118	206	232	33	1:32.021	23.225	232	40.526	159	28.270	203	232
14	1:32.830	23.235	234	41.207	157	28.388	204	234	34	1:32.059	23.243	232	40.669	156	28.147	204	232
15	1:32.072	23.146	232	40.892	166	28.034	204	232	35	1:33.808	23.190	233	41.072	158	29.546	197	233
16	1:32.172	23.138	234	40.908	173	28.126	205	234	36	1:32.984	23.711	228	41.206	153	28.067	205	228
17	1:31.028	22.984	230	40.268	168	27.776	203	230	37	1:31.860	23.191	234	40.438	158	28.231	203	234
18	1:30.999	23.209	230	40.114	168	27.676	205	230	38	1:31.608	23.203	232	40.517	167	27.888	204	232
19	1:31.307	23.127	230	40.189	170	27.991	203	230	39	1:31.560	23.228	232	40.474	163	27.858	205	232

ver: 1.0

www.adac.de/motorsport

Page 7/ 10 printed: 8.6.2019 15:52

ADAC Vorteilswelt

Audi Sport

motorsport

CAMP DAVID

DEKRA

Elfracht

Herrenausstatter.de

KÄRCHER

kfzteile24

KÜHNE+NAGEL

PIRELLI

postcon

FR RACING

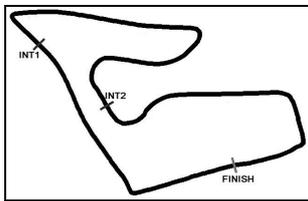
RAVENOL

SPORT Bild

WIMM BUSCH

DMSB

2019 INTERNATIONAL SERIES



ADAC GT Masters



Sector List Race 1

Provisional

Reg. Nr.: Amf-CR08/2019

Saturday, June 8, 2019 14:45:00

Red Bull Ring, Length: 4318m

Air temperature: 26.95°C

Track temperature: 31.66°C

Weather condition: Dry

Lap	Time	SE1	SP1	SE2	SP2	SE3	SP3	TSP	Lap	Time	SE1	SP1	SE2	SP2	SE3	SP3	TSP
20	1:31.156	23.138	230	40.244	167	27.774	204	230	40	1:31.922	23.123	233	40.671	159	28.128	204	233

47 Dontje, NLD / Götz, DEU

theoretical besttime: 1:29.986

1	1:37.615	28.246	234	41.117	156	28.252	204	234	11	1:32.770	23.344	231	41.400	159	28.026	205	231
2	1:31.693	23.207	235	40.409	165	28.077	203	235	12	1:30.810	23.047	233	40.093	165	27.670	206	233
3	1:30.933	23.006	236	40.097	163	27.830	205	236	13	1:34.543	22.974	233	40.111	165	31.458		233
4	1:30.779	22.957	236	40.042	167	27.780	205	236	14	2:34.846	1:27.474	231	39.828	172	27.544	207	231
5	1:30.724	22.965	235	39.928	166	27.831	205	235	15	1:30.149	22.898	234	39.799	175	27.452	207	234
6	1:30.615	22.906	235	39.915	162	27.794	207	235	16	1:30.085	22.861	236	39.872	173	27.352	208	236
7	1:31.175	22.918	235	40.472	165	27.785	206	235	17	1:30.223	22.835	235	39.938	177	27.450	208	235
8	1:31.256	23.050	232	40.406	163	27.800	204	232	18	1:31.621	23.205	225	40.874	174	27.542	208	225
9	1:40.823	23.211	217	44.168	160	33.444		217	19	1:30.448	22.985	234	39.898	174	27.565	208	234
10	13:24.673	12:15.437	221	41.135	166	28.101	203	221	20	1:37.028	22.953	234	39.850	171	34.225		234

48 Vettel, DEU / Ellis, GBR

theoretical besttime: 1:30.393

1	1:52.502	29.731	231	53.898	134	28.873	202	231	21	1:30.647	22.940	232	40.192	166	27.515	207	232
2	1:33.454	23.860	230	40.740	165	28.854	195	230	22	1:30.683	22.975	233	40.129	172	27.579	206	233
3	1:31.881	23.379	231	40.525	162	27.977	204	231	23	1:30.697	22.882	234	40.283	168	27.532	207	234
4	1:31.626	23.214	234	40.492	160	27.920	204	234	24	1:30.774	22.944	235	40.081	170	27.749	206	235
5	1:31.304	23.065	231	40.474	167	27.765	204	231	25	1:30.792	22.940	235	40.248	171	27.604	207	235
6	1:31.263	23.070	230	40.298	159	27.895	204	230	26	1:31.323	22.951	234	40.411	162	27.961	206	234
7	1:31.149	23.130	230	40.122	161	27.897	205	230	27	1:31.529	23.114	231	40.583	159	27.832	206	231
8	1:31.183	23.153	230	40.219	161	27.811	206	230	28	1:31.867	23.113	232	40.530	156	28.224	205	232
9	1:31.069	23.070	231	40.228	160	27.771	206	231	29	1:31.449	23.451	233	40.332	169	27.666	206	233
10	1:31.122	22.999	233	40.277	162	27.846	206	233	30	1:30.745	22.967	234	40.194	167	27.584	206	234
11	1:31.822	23.077	232	40.690	158	28.055	206	232	31	1:31.032	23.042	232	40.108	167	27.882	206	232
12	1:31.857	23.308	232	40.491	162	28.058	204	232	32	1:30.936	22.990	235	40.196	170	27.750	205	235
13	1:31.232	23.025	234	40.324	161	27.883	206	234	33	1:30.862	22.946	234	40.197	167	27.719	204	234
14	1:31.305	22.992	232	40.362	161	27.951	204	232	34	1:30.862	23.055	234	40.163	166	27.644	206	234
15	1:31.898	23.131	233	40.716	157	28.051	204	233	35	1:30.734	22.984	235	40.154	169	27.596	206	235
16	1:31.844	23.172	235	40.594	155	28.078	204	235	36	1:30.840	22.959	235	40.164	166	27.717	208	235
17	1:35.381	23.028	233	40.663	157	31.690		233	37	1:31.215	23.003	237	40.577	163	27.635	208	237
18	2:36.100	1:27.593	227	40.529	168	27.978	204	227	38	1:30.592	22.839	234	40.102	166	27.651	208	234
19	1:31.888	23.126	231	40.741	160	28.021	205	231	39	1:30.849	22.942	236	40.382	167	27.525	208	236
20	1:31.382	23.241	230	40.468	170	27.673	207	230	40	1:30.677	22.797	235	40.311	164	27.569	206	235

63 Bortolotti, ITA / Engelhart, DEU

theoretical besttime: 1:30.519

1	1:39.820	29.178	232	42.250	169	28.392	204	232	17	1:31.253	23.094	232	40.178	165	27.981	204	232
2	1:32.217	23.322	234	40.849	160	28.046	204	234	18	1:30.987	23.223	231	40.167	163	27.597	205	231
3	1:31.111	23.117	235	40.342	163	27.652	205	235	19	1:30.941	23.138	232	40.142	166	27.661	205	232
4	1:31.538	23.080	233	40.455	157	28.003	205	233	20	1:34.948	23.055	232	40.177	159	31.716		232
5	1:31.023	23.229	234	40.091	160	27.703	204	234	21	2:36.239	1:27.916	229	40.416	168	27.907	205	229
6	1:30.882	23.100	232	39.941	162	27.841	205	232	22	1:30.821	23.109	232	40.049	167	27.663	205	232
7	1:30.844	23.125	233	39.992	163	27.727	206	233	23	1:30.744	23.102	232	39.929	166	27.713	204	232
8	1:31.011	23.122	232	40.107	161	27.782	204	232	24	1:30.763	23.024	234	40.061	166	27.678	205	234
9	1:30.819	23.076	233	40.068	166	27.675	205	233	25	1:31.327	23.318	231	40.262	167	27.747	203	231
10	1:30.910	23.008	233	40.163	161	27.739	207	233	26	1:31.003	23.085	231	40.110	169	27.808	204	231
11	1:30.940	23.191	232	40.001	162	27.748	207	232	27	1:30.905	23.129	231	40.101	169	27.675	205	231
12	1:31.004	23.179	232	40.095	162	27.730	206	232	28	1:30.999	23.103	232	40.219	166	27.677	206	232
13	1:30.917	23.092	234	40.119	165	27.706	205	234	29	1:30.992	23.049	232	40.288	165	27.655	205	232
14	1:30.854	23.105	235	40.167	164	27.582	206	235	30	1:31.027	23.064	232	40.148	169	27.815	204	232
15	1:31.040	23.091	234	40.111	163	27.838	204	234	31	4:19.269	23.349	230	1:13.896	64	2:42.024		230
16	1:31.139	23.128	235	40.124	164	27.887	204	235									

69 Slooten, DEU / Luhr, DEU

theoretical besttime: 1:30.700

1	1:44.867	30.993	213	44.608	157	29.266	202	213	21	1:31.173	23.223	229	40.096	173	27.854	204	229
2	1:33.830	23.653	226	41.923	166	28.254	203	226	22	1:31.364	23.146	230	40.232	174	27.986	204	230
3	1:32.449	23.084	236	41.093	162	28.272	205	236	23	1:31.427	23.203	229	40.210	174	28.014	204	229
4	1:32.225	23.286	233	40.627	162	28.312	204	233	24	1:31.436	23.425	230	40.243	171	27.768	204	230
5	1:31.695	23.149	231	40.383	165	28.163	204	231	25	1:31.181	23.104	230	40.314	171	27.763	205	230
6	1:31.835	23.199	230	40.430	162	28.206	205	230	26	1:31.449	23.380	229	39.958	170	28.111	202	229
7	1:31.664	23.160	232	40.434	157	28.070	203	232	27	1:31.161	23.306	230	40.007	174	27.848	205	230
8	1:31.853	23.237	229	40.497	154	28.119	204	229	28	1:31.470	23.190	230	40.400	174	27.880	205	230

ver: 1.0

www.adac.de/motorsport

Page 8/ 10 printed: 8.6.2019 15:52

ADAC Vorteilswelt

Audi Sport

motorsport

CAMP DAVID

DEKRA

Elfracht

Herrenausstatter.de

KÄRCHER

kfzteile24

KÜHNE+NAGEL

PIRELLI

postcon

FR RACING

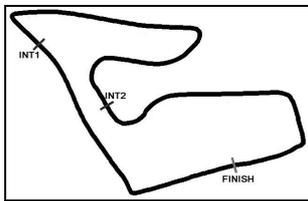
RAVENOL

SPORT Bild

WINN BUSCH

DMSB

2019 INTERNATIONAL SERIES



ADAC GT Masters



Sector List Race 1

Provisional

Reg. Nr.: Amf-CR08/2019

Saturday, June 8, 2019 14:45:00

Red Bull Ring, Length: 4318m

Air temperature: 26.95°C

Track temperature: 31.66°C

Weather condition: Dry

Lap	Time	SE1	SP1	SE2	SP2	SE3	SP3	TSP	Lap	Time	SE1	SP1	SE2	SP2	SE3	SP3	TSP
9	1:31.722	23.285	229	40.326	161	28.111	204	229	29	1:31.371	23.368	230	40.214	173	27.789	205	230
10	1:31.367	23.116	229	40.124	166	28.127	205	229	30	1:31.405	23.305	231	40.148	174	27.952	203	231
11	1:31.631	23.073	229	40.312	162	28.246	205	229	31	1:31.701	23.298	230	40.325	168	28.078	204	230
12	1:31.954	23.146	229	40.576	162	28.232	204	229	32	1:31.031	23.133	231	40.229	174	27.669	206	231
13	1:32.123	23.360	229	40.467	157	28.296	204	229	33	1:31.275	23.188	230	40.243	169	27.844	204	230
14	1:31.975	23.236	230	40.557	161	28.182	203	230	34	1:31.832	23.271	232	40.420	171	28.141	203	232
15	1:31.690	23.260	229	40.224	161	28.206	203	229	35	1:32.709	23.205	232	40.735	167	28.769	202	232
16	1:31.829	23.254	230	40.407	161	28.168	206	230	36	1:32.914	23.901	235	40.878	167	28.135	204	235
17	1:36.098	23.128	228	40.575	162	32.395		228	37	1:31.396	23.205	232	40.177	169	28.014	205	232
18	2:40.412	1:32.290	226	40.332	168	27.790	204	226	38	1:31.440	23.202	230	40.363	168	27.875	205	230
19	1:31.721	23.262	230	40.225	168	28.234	204	230	39	1:31.547	23.174	231	40.402	169	27.971	205	231
20	1:32.058	23.234	229	40.823	175	28.001	204	229	40	1:31.946	23.201	233	40.645	170	28.100	204	233

71 Tregurtha, GBR / Paul, DEU

theoretical besttime: 1:30.655

1	1:40.848	29.239	219	42.118	167	29.491	202	219	21	1:31.601	23.418	230	40.204	165	27.979	203	230
2	1:31.768	23.259	234	40.437	163	28.072	205	234	22	1:31.230	23.280	231	40.019	168	27.931	204	231
3	1:32.219	23.313	235	40.721	162	28.185	204	235	23	1:32.650	23.460	230	41.112	167	28.078	202	230
4	1:31.581	23.186	234	40.350	168	28.045	202	234	24	1:37.266	23.741	231	40.949	171	32.576		231
5	1:31.367	23.272	231	40.216	167	27.879	204	231	25	1:47.272	38.939	228	40.163	166	28.170	201	228
6	1:31.380	23.354	230	40.200	169	27.826	204	230	26	1:31.712	23.367	229	40.030	168	28.315	199	229
7	1:31.198	23.274	230	40.003	167	27.921	204	230	27	1:31.122	23.353	230	39.884	170	27.885	204	230
8	1:31.117	23.287	229	39.897	168	27.933	204	229	28	1:30.948	23.190	230	39.796	173	27.962	203	230
9	1:31.119	23.286	231	39.968	168	27.865	204	231	29	1:31.247	23.275	230	40.004	174	27.968	203	230
10	1:31.019	23.182	231	39.975	166	27.862	205	231	30	1:31.429	23.190	232	40.060	168	28.179	202	232
11	1:31.086	23.212	231	40.124	167	27.750	206	231	31	1:31.522	23.278	232	39.992	171	28.252	204	232
12	1:31.264	23.277	231	40.077	168	27.910	205	231	32	1:31.507	23.325	232	39.968	170	28.214	201	232
13	1:31.261	23.152	231	40.225	168	27.884	204	231	33	1:31.311	23.250	231	39.971	171	28.090	203	231
14	1:31.313	23.239	232	40.206	169	27.868	203	232	34	1:31.178	23.243	231	39.896	178	28.039	203	231
15	1:31.596	23.362	232	40.322	170	27.912	202	232	35	1:31.524	23.464	232	39.964	174	28.096	201	232
16	1:31.578	23.318	232	40.331	166	27.929	204	232	36	1:31.925	23.380	233	40.545	173	28.000	201	233
17	1:31.353	23.190	231	40.226	170	27.937	203	231	37	1:31.179	23.264	233	39.969	170	27.946	204	233
18	1:31.203	23.290	230	40.177	168	27.736	204	230	38	1:31.086	23.123	233	40.007	172	27.956	204	233
19	1:35.242	23.402	229	40.054	168	31.786		229	39	1:31.831	23.191	234	40.370	170	28.270	203	234
20	2:37.026	1:28.056	227	40.373	162	28.597	200	227	40	1:31.670	23.193	233	40.174	167	28.303	202	233

77 Pommer, DEU / Kirchhöfer, DEU

theoretical besttime: 1:30.163

1	1:38.521	28.413	229	41.934	157	28.174	205	229	21	1:30.904	22.927	238	40.099	160	27.878	207	238
2	1:31.612	23.141	237	40.504	157	27.967	205	237	22	1:31.131	23.020	236	40.154	157	27.957	206	236
3	1:31.363	22.906	237	40.515	156	27.942	205	237	23	1:30.539	23.019	235	39.815	156	27.705	205	235
4	1:30.741	22.897	235	40.204	157	27.640	206	235	24	1:30.704	22.965	238	39.956	159	27.783	207	238
5	1:30.866	22.938	236	40.130	157	27.798	205	236	25	1:30.694	22.958	235	39.934	158	27.802	206	235
6	1:30.407	22.906	235	39.922	158	27.579	206	235	26	1:30.872	22.934	233	40.042	158	27.896	205	233
7	1:31.348	22.910	232	40.259	153	28.179	208	232	27	1:30.690	23.064	231	39.886	157	27.740	210	231
8	1:31.283	23.010	235	40.500	161	27.773	207	235	28	1:30.608	22.927	234	39.941	160	27.740	207	234
9	1:31.069	22.892	237	40.453	159	27.724	207	237	29	1:30.436	22.868	235	39.926	153	27.642	209	235
10	1:31.004	22.931	236	40.281	158	27.792	204	236	30	1:30.534	22.883	235	39.852	156	27.799	206	235
11	1:30.962	22.966	235	40.210	161	27.786	207	235	31	1:30.622	22.900	233	39.903	158	27.819	203	233
12	1:30.758	22.935	233	40.150	155	27.673	207	233	32	1:30.930	22.953	236	40.015	157	27.962	206	236
13	1:30.966	22.964	236	40.300	157	27.702	211	236	33	1:30.571	22.891	236	39.907	156	27.773	207	236
14	1:31.491	23.620	234	40.147	157	27.724	207	234	34	1:30.787	22.997	236	40.067	162	27.723	207	236
15	1:30.793	22.923	237	40.091	157	27.779	204	237	35	1:30.466	22.990	238	39.894	161	27.582	206	238
16	1:30.961	22.951	239	40.326	161	27.684	208	239	36	1:30.196	22.869	238	39.716	159	27.611	208	238
17	1:30.985	22.975	235	40.055	161	27.955	204	235	37	1:30.643	22.982	239	39.875	162	27.786	209	239
18	1:31.108	23.241	235	40.268	161	27.599	209	235	38	1:30.678	22.923	233	39.986	157	27.769	209	233
19	1:34.976	23.097	233	40.184	158	31.695		233	39	1:30.626	22.922	235	39.854	160	27.850	206	235
20	2:35.301	1:27.083	230	40.382	154	27.836	208	230	40	1:30.596	22.914	236	39.968	156	27.714	206	236

82 Ineichen, CHE / Perera, FRA

theoretical besttime: 1:30.681

1	1:44.321	30.603	223	44.260	164	29.458	201	223	14	1:32.267	23.367	231	40.645	163	28.255	203	231
2	1:33.656	24.085	232	40.956	171	28.615	203	232	15	1:31.549	23.183	233	40.296	165	28.070	203	233
3	1:32.206	23.541	234	40.469	167	28.196	203	234	16	1:32.022	23.191	235	40.458	161	28.373	204	235
4	1:31.611	23.206	234	40.240	166	28.165	204	234	17	1:32.134	23.118	234	40.584	165	28.432	203	234
5	1:32.118	23.123	237	40.900	163	28.095	204	237	18	1:32.098	23.156	234	40.742	163	28.200	204	234
6	1:31.597	23.247	233	40.353	161	27.997	204	233	19	1:35.774	23.175	232	40.371	166	32.228		232

ver: 1.0

www.adac.de/motorsport

Page 9/ 10 printed: 8.6.2019 15:52

ADAC Vorteilswelt

Audi Sport

motorsport

CAMP DAVID

DEKRA

Elfracht

Herrenausstatter.de

KÄRCHER

kfzteile24

KÜHNE+NAGEL

PIRELLI

postcon

FR RACING

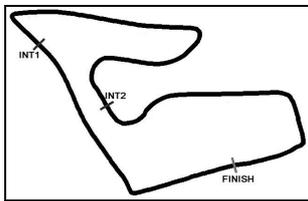
RAVENOL

SPORT Bild

WINN BUSCH

DMSB

2019 INTERNATIONAL SERIES



ADAC GT Masters

Sector List Race 1

Provisional



Red Bull Ring, Length: 4318m

Air temperature: 26.95°C

Track temperature: 31.66°C

Weather condition: Dry

Reg. Nr.: Amf-CR08/2019

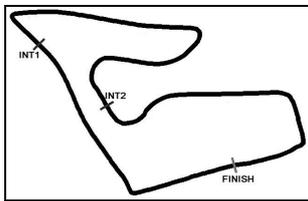
Saturday, June 8, 2019 14:45:00

Lap	Time	SE1	SP1	SE2	SP2	SE3	SP3	TSP	Lap	Time	SE1	SP1	SE2	SP2	SE3	SP3	TSP
7	1:31.363	23.235	232	40.342	164	27.786	204	232	20	2:35.548	1:27.237	227	40.382	162	27.929	206	227
8	1:31.501	23.209	231	40.326	164	27.966	204	231	21	1:31.139	23.051	233	40.201	167	27.887	204	233
9	1:31.308	23.177	233	40.230	163	27.901	204	233	22	1:31.156	23.059	233	40.072	169	28.025	204	233
10	1:32.423	23.184	234	40.932	165	28.307	201	234	23	1:30.971	23.064	234	40.109	162	27.798	204	234
11	1:31.875	23.193	233	40.658	161	28.024	204	233	24	1:30.815	23.052	234	40.031	165	27.732	205	234
12	1:31.714	23.067	232	40.517	163	28.130	204	232	25	1:31.325	22.918	236	40.493	166	27.914	206	236
13	1:31.689	23.199	232	40.452	164	28.038	202	232	26	2:12.387	23.141	235	40.606	163	1:08.640		235

99 Keilwitz, DEU / Martin, BEL

theoretical besttime: 1:30.787

1	1:39.406	28.727	235	42.311	164	28.368	204	235	17	1:35.013	23.190	232	40.301	165	31.522		232
2	1:31.827	23.371	235	40.565	165	27.891	204	235	18	2:37.909	1:29.486	227	40.399	169	28.024	203	227
3	1:32.972	23.027	236	42.086	160	27.859	204	236	19	1:31.428	23.204	230	40.253	171	27.971	204	230
4	1:31.232	23.150	235	40.046	166	28.036	204	235	20	1:31.707	23.188	232	40.479	162	28.040	205	232
5	1:31.188	23.073	235	40.115	168	28.000	203	235	21	1:32.533	23.940	230	40.613	161	27.980	205	230
6	1:30.908	22.997	234	40.070	164	27.841	205	234	22	1:31.294	23.109	234	40.377	166	27.808	206	234
7	1:31.083	23.067	234	40.166	167	27.850	205	234	23	1:31.567	22.963	235	40.522	161	28.082	205	235
8	1:32.035	23.841	230	40.276	163	27.918	204	230	24	1:32.686	23.217	236	41.135	159	28.334	204	236
9	1:31.284	23.184	232	40.228	166	27.872	204	232	25	1:31.202	23.175	234	40.221	167	27.806	204	234
10	1:31.260	23.104	234	40.352	165	27.804	204	234	26	1:31.487	23.136	231	40.290	168	28.061	203	231
11	1:31.121	23.041	234	40.149	166	27.931	206	234	27	1:31.275	23.165	232	40.231	171	27.879	205	232
12	1:31.101	23.076	232	40.247	167	27.778	206	232	28	1:31.492	23.187	232	40.341	168	27.964	204	232
13	1:31.479	23.292	233	40.302	167	27.885	203	233	29	1:31.393	23.134	232	40.367	166	27.892	204	232
14	1:31.351	23.154	233	40.242	166	27.955	203	233	30	1:31.706	23.199	233	40.411	170	28.096	203	233
15	1:31.522	23.302	234	40.283	166	27.937	203	234	31	1:31.909	23.276	232	40.549	168	28.084	203	232
16	1:31.471	23.262	234	40.369	166	27.840	204	234	32	1:35.742	23.207	234	40.328	170	32.207		234



ADAC GT Masters

Pit Stops Race 1



Provisional

Reg. Nr.: Amf-CR08/2019

Saturday, June 8, 2019 14:45:00

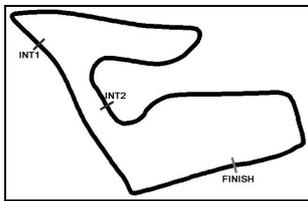
Red Bull Ring, Length: 4318m

Air temperature: 26.95°C

Track temperature: 31.66°C

Weather condition: Dry

Nr	Driver in	Day time in	Time in	Driver out	Day time out	Time out	Nett Time
47	Indy Dontje	14:58:39.220	13:50.151	Indy Dontje	15:10:32.222	25:43.153	11:53.002
24	Mike David Ortmann	15:03:23.615	18:34.546	Mike David Ortmann	15:03:47.014	18:57.945	23.399
13	Sven Barth	15:10:35.223	25:46.154	David Jahn	15:11:45.507	26:56.438	1:10.284
28	Ricardo Feller	15:10:42.478	25:53.409	Dries Vanthoor	15:11:53.971	27:04.902	1:11.493
31	Patric Niederhauser	15:10:43.332	25:54.263	Patric Niederhauser	15:11:53.688	27:04.619	1:10.356
29	Max Hofer	15:10:44.891	25:55.822	Christopher Mies	15:11:56.046	27:06.977	1:11.155
99	Daniel Keilwitz	15:10:50.768	26:01.699	Daniel Keilwitz	15:12:02.737	27:13.668	1:11.969
7	Sebastian Asch	15:10:54.379	26:05.310	Sebastian Asch	15:12:06.649	27:17.580	1:12.270
1	Robert Renauer	15:10:55.366	26:06.297	Thomas Preining	15:12:06.245	27:17.176	1:10.879
19	Michele Beretta	15:10:58.018	26:08.949	Michele Beretta	15:12:08.718	27:19.649	1:10.700
18	Adrien de Leener	15:10:59.447	26:10.378	Adrien de Leener	15:12:10.296	27:21.227	1:10.849
69	Jan-Erik Slooten	15:11:05.205	26:16.136	Lucas Luhr	15:12:20.220	27:31.151	1:15.015
48	Fabian Vettel	15:11:06.676	26:17.607	Fabian Vettel	15:12:17.089	27:28.020	1:10.413
26	Nikolaj Rogivue	15:11:08.632	26:19.563	Nikolaj Rogivue	15:12:19.587	27:30.518	1:10.955
24	Mike David Ortmann	15:11:25.431	26:36.362	Mike David Ortmann	15:12:35.351	27:46.282	1:09.920
17	Klaus Bachler	15:12:04.110	27:15.041	Timo Bernhard	15:13:15.176	28:26.107	1:11.066
11	Elia Erhart	15:12:36.653	27:47.584	Pierre Kaffer	15:13:48.099	28:59.030	1:11.446
3	Remo Lips	15:12:38.412	27:49.343	Maximilian Hackländer	15:13:48.446	28:59.377	1:10.034
14	Nicolai Sylvest	15:13:33.880	28:44.811	Jens Klingmann	15:14:44.131	29:55.062	1:10.251
77	Markus Pommer	15:13:45.715	28:56.646	Marvin Kirchhöfer	15:14:55.902	30:06.833	1:10.187
21	Lucas Auer	15:13:51.961	29:02.892	Lucas Auer	15:15:03.210	30:14.141	1:11.249
71	William Tregurtha	15:13:54.005	29:04.936	William Tregurtha	15:15:03.802	30:14.733	1:09.797
82	Rolf Ineichen	15:14:07.664	29:18.595	Franck Perera	15:15:17.747	30:28.678	1:10.083
63	Mirko Bortolotti	15:15:18.628	30:29.559	Christian Engelhart	15:16:29.645	31:40.576	1:11.017
4	Arlind Hoti	15:16:08.141	31:19.072	Arlind Hoti	15:17:24.835	32:35.766	1:16.694
47	Indy Dontje	15:16:42.881	31:53.812	Maximilian Götz	15:17:53.527	33:04.458	1:10.646
25	Jeffrey Schmidt	15:16:58.551	32:09.482	Christopher Haase	15:18:08.905	33:19.836	1:10.354
33	Filip Salaquarda	15:17:01.099	32:12.030	Frank Stippler	15:18:11.875	33:22.806	1:10.776
18	Matteo Cairoli	15:18:16.934	33:27.865				
20	Mick Wishofer	15:18:30.641	33:41.572	Mick Wishofer	15:19:45.184	34:56.115	1:14.543
12	Mattia Drudi	15:18:32.954	33:43.885	Florian Spengler	15:19:43.468	34:54.399	1:10.514
36	Marvin Dienst	15:18:37.906	33:48.837	Aidan Read	15:19:48.439	34:59.370	1:10.533
28	Dries Vanthoor	15:19:27.160	34:38.091	Dries Vanthoor	15:19:49.022	34:59.953	21.862
26	Frederic Vervisch	15:21:29.332	36:40.263	Frederic Vervisch	15:21:52.642	37:03.573	23.310
24	Markus Winkelhock	15:21:42.304	36:53.235	Markus Winkelhock	15:22:05.706	37:16.637	23.402
71	Maximilian Paul	15:22:43.744	37:54.675	Maximilian Paul	15:23:05.533	38:16.464	21.789
3	Maximilian Hackländer	15:26:01.447	41:12.378	Maximilian Hackländer	15:31:29.369	46:40.300	5:27.922
82	Franck Perera	15:26:27.162	41:38.093				
47	Maximilian Götz	15:28:27.337	43:38.268				
3	Maximilian Hackländer	15:33:10.318	48:21.249				
26	Frederic Vervisch	15:34:08.241	49:19.172				
24	Markus Winkelhock	15:34:16.930	49:27.861	Markus Winkelhock	15:35:45.457	50:56.388	1:28.527
99	Maxime Martin	15:34:56.113	50:07.044				
63	Christian Engelhart	15:35:51.361	51:02.292				
24	Markus Winkelhock	15:38:49.398	54:00.329				



ADAC GT Masters

Pit Stops Race 1

Provisional

Reg. Nr.: Amf-CR08/2019

Saturday, June 8, 2019 14:45:00



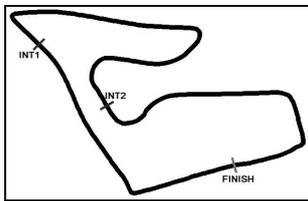
Red Bull Ring, Length: 4318m

Air temperature: 26.95°C

Track temperature: 31.66°C

Weather condition: Dry

Nr	Driver in	Day time in	Time in	Driver out	Day time out	Time out	Nett Time
19	Marco Mapelli	15:42:38.266	57:49.197	Marco Mapelli	15:43:00.231	58:11.162	21.965
19	Marco Mapelli	15:44:31.903	59:42.834				



ADAC GT Masters

Top speed list Race 1

Provisional



Red Bull Ring, Length: 4318m

Air temperature: 26.95°C

Track temperature: 31.66°C

Weather condition: Dry

Reg. Nr.: Amf-CR08/2019

Saturday, June 8, 2019 14:45:00

#	Name (NAT)	Team	Car name	Speed	Lap	Race time
77	Markus Pommer (DEU)	Callaway Competition (DEU)	Corvette C7 GT3-R	239.73	16	23:16.135
14	Jens Klingmann (DEU)	MRS GT-Racing (DEU)	BMW M6 GT3	239.73	39	59:03.032
13	David Jahn (DEU)	RWT Racing (AUT)	Corvette C7 GT3-R	239.20	32	48:27.405
28	Dries Vanthoor (BEL)	Montaplast by Land-Motorsport (DEU)	Audi R8 LMS GT3	238.14	32	49:00.495
33	Filip Salaquarda (CZE)	Team ISR (CZE)	Audi R8 LMS GT3	237.61	2	2:05.465
48	Philip Ellis (GBR)	MANN-FILTER Team HTP (DEU)	Mercedes-AMG GT3	237.61	37	56:40.037
1	Robert Renauer (DEU)	Precote Herberth Motorsport (DEU)	Porsche 911 GT3 R	237.09	2	2:05.857
82	Rolf Ineichen (CHE)	ORANGE1 by GRT Grasser (AUT)	Lamborghini Huracan GT3 EVO	237.09	5	6:44.917
20	Mick Wishofer (AUT)	Team ZAKSPEED BKK Mobil Oil Racing (DEU)	Mercedes-AMG GT3	237.09	16	23:24.340
29	Max Hofer (AUT)	Montaplast by Land-Motorsport (DEU)	Audi R8 LMS GT3	236.57	2	2:02.876
47	Indy Dontje (NLD)	MANN-FILTER Team HTP (DEU)	Mercedes-AMG GT3	236.57	3	3:32.314
69	Jan-Erik Slooten (DEU)	Iron Force Racing	Porsche 911 GT3 R	236.57	3	3:41.781
18	Adrien de Leener (BEL)	KÜS TEAM75 Bernhard (DEU)	Porsche 911 GT3 R	236.57	14	20:28.086
99	Daniel Keilwitz (DEU)	PROpeak Performance	Aston Martin Vantage AMR GT3	236.05	3	3:34.260
24	Mike David Ortmann (DEU)	BWT Mücke Motorsport (DEU)	Audi R8 LMS GT3	235.53	4	5:12.423
7	Sebastian Asch (DEU)	HB Racing (AUT)	Ferrari 488 GT3	235.53	6	8:13.370
63	Mirko Bortolotti (ITA)	ORANGE1 by GRT Grasser (AUT)	Lamborghini Huracan GT3 EVO	235.53	16	23:18.058
71	William Tregurtha (GBR)	T3 Motorsport	Audi R8 LMS GT3	235.02	3	3:35.929
36	Marvin Dienst (DEU)	Schütz Motorsport (DEU)	Mercedes-AMG GT3	235.02	4	5:14.025
19	Marco Mapelli (ITA)	ORANGE1 by GRT Grasser (AUT)	Lamborghini Huracan GT3 EVO	235.02	32	49:02.963
11	Elia Erhart (DEU)	EFP Car Collection by TECE	Audi R8 LMS GT3	234.50	3	3:39.199
21	Lucas Auer (AUT)	Team ZAKSPEED BKK Mobil Oil Racing (DEU)	Mercedes-AMG GT3	234.50	4	5:07.784
3	Remo Lips (CHE)	Aust Motorsport (DEU)	Audi R8 LMS GT3	234.50	4	5:14.829
17	Timo Bernhard (DEU)	KÜS TEAM75 Bernhard (DEU)	Porsche 911 GT3 R	234.50	39	59:06.479
12	Mattia Drudi (ITA)	EFP Car Collection by TECE	Audi R8 LMS GT3	234.00	4	5:10.475
31	Kelvin van der Linde (ZAF)	HCB-Rutronik-Racing	Audi R8 LMS GT3	234.00	32	48:35.160
4	Arlind Hoti (DEU)	Aust Motorsport (DEU)	Audi R8 LMS GT3	232.98	2	2:09.419
25	Jeffrey Schmidt (CHE)	BWT Mücke Motorsport (DEU)	Audi R8 LMS GT3	232.98	16	23:24.173
8	Dennis Marschall (DEU)	HCB-Rutronik-Racing	Audi R8 LMS GT3	232.48	3	3:33.941
26	Nikolaj Rogivue (CHE)	BWT Mücke Motorsport (DEU)	Audi R8 LMS GT3	231.48	3	3:45.347