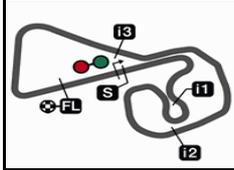


Sachsenring

Results and timing service provided by 

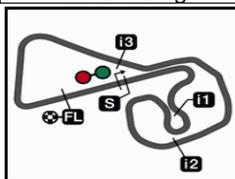
3671 m.

GoPro MOTORRAD GRAND PRIX DEUTSCHLAND**Qualifying Nr. 1****Top Speed & Average****Junior**

Rider	Nation	Motorcycle	Top 5 speeds					Average	Top
81 Guus BOES	NED	KTM	173.1	171.2	170.3	170.2	169.7	170.7	173.1
88 Bibi DAMEN	NED	KTM	172.5	169.0	168.9	168.6	167.4	169.3	172.5
71 Koen MEUFFELS	NED	KTM	170.7	167.7	166.9	164.7	164.5	166.9	170.7
2 Nick FILLER	GER	KTM	170.5	169.2	168.6	167.5	167.2	168.4	170.5
52 Matyás KONECNÝ	CZE	KTM	170.3	169.4	167.7	167.1	166.9	168.3	170.3
4 Max SCHMIDT	GER	KTM	169.9	169.1	168.4	168.3	168.0	168.7	169.9
65 Vasililis KORONAKIS	GRE	KTM	169.8	168.2	167.8	167.6	167.1	168.1	169.8
15 Glenn VAN STRAALLEN	NED	KTM	169.4	168.8	166.2	164.7	164.5	166.7	169.4
98 Rien DEN OUDEN	NED	KTM	169.1	167.8	165.7	164.6	164.1	166.3	169.1
54 Ádám KAKUSZI	HUN	KTM	168.7	168.0	167.7	166.2	166.0	167.3	168.7
6 Marcel BLERSCH	GER	KTM	167.8	167.7	162.8	162.8	161.8	164.6	167.8
1 Till benedikt BELCZYKOWSKI	GER	KTM	167.7	167.2	165.2	163.8	163.4	165.5	167.7
53 Noah LEQUEUX	BEL	KTM	167.7	165.9	164.8	164.6	163.8	165.4	167.7
7 Aaron SCHÄFER	GER	KTM	167.5	166.8	166.4	165.4	165.3	166.3	167.5
44 Milan MERCKELBAGH	NED	KTM	167.3	166.7	166.3	165.7	165.3	166.3	167.3
28 Ryan VOS	NED	KTM	167.3	166.2	165.8	165.0	164.1	165.7	167.3
62 Taric VAN DER MERWE	RSA	KTM	167.2	166.7	165.7	163.3	163.0	165.2	167.2
10 Markus SCHORMAIR	GER	KTM	167.0	165.8	163.3	162.1	161.8	164.0	167.0
50 Andreas KOFLER	AUT	KTM	166.4	165.7	165.1	164.9	164.8	165.4	166.4
85 Ine KOCKELBERGH	BEL	KTM	166.1	164.6	163.5	163.1	162.8	164.0	166.1
56 David KUBÁN	CZE	KTM	165.7	165.7	165.7	163.7	163.0	164.5	165.7
18 Roy VOERMANS	NED	KTM	165.7	162.5	161.2			163.1	165.7
67 Rick KOOISTRA	NED	KTM	164.9	164.5	164.3	164.1	163.7	164.3	164.9
57 Alexander SOMOSI	HUN	KTM	164.7	164.5	163.0	162.1	162.0	163.3	164.7
11 Dominik BLERSCH	GER	KTM	164.1	163.9	163.6	163.4	162.9	163.6	164.1
58 Patrik CARDA	CZE	KTM	164.0	162.6	161.2	160.3	159.7	161.6	164.0
12 Sarah GÖPFERT	GER	KTM	163.8	160.0	159.2			161.0	163.8
51 Marvin MAISLINGER	AUT	KTM	163.7	161.9	161.5	160.9	160.3	161.7	163.7
9 Johann FLAMMANN	GER	KTM	163.2	163.1	163.1	162.7	162.5	162.9	163.2
22 Dennis VAN MELZEN	NED	KTM	162.9	161.1	160.8	160.8	160.4	161.2	162.9
3 Justin HÄNSE	GER	KTM	162.3	162.2	161.7	161.5	161.2	161.8	162.3
64 Kyriakos LIOUTAS	GRE	KTM	161.5	160.9	159.9	159.3	157.9	159.9	161.5
74 Jeroen VAN DE VIJFEIJKE	NED	KTM	161.1	160.7	160.5	160.4	160.0	160.5	161.1
60 Alessandro BARTHELD	GER	KTM	160.4	159.7	159.6	159.1	158.9	159.5	160.4
8 Moritz BENZ	GER	KTM	160.0	159.4	159.2	159.2	158.9	159.3	160.0
66 Bart MEEKES	NED	KTM	142.9					142.9	142.9

DORNA DATA PROCESSING TIMING SERVICE DORNA DATA PROCESSING TIMING SERVICE DORNA DATA PROCESSING TIMING SERVICE DORNA DATA PROCESSING TIMING SERVICE DORNA DATA PROCESSING TIMING SERVICE DORNA DATA PROCESSING TIMING SERVICE DORNA DATA PROCESSING TIMING SERVICE DORNA DATA PROCESSING TIMING SERVICE DORNA DATA PROCESSING TIMING SERVICE DORNA DATA PROCCESSSS

Sachsenring

Results and timing service provided by  TISSOT

3671 m.

GoPro MOTORRAD GRAND PRIX DEUTSCHLAND

Qualifying Nr. 1

Best Partial Times

Junior

IT Ideal Lap Time, sum of the best partial times

BT Best Lap Time

T1		T2		T3		T4				IT	BT	
Pos	Rider	Time	Rider	Time	Rider	Time	Rider	Time	Pos	Rider	IT	BT
1	G.VAN STRAALE	23.378	G.VAN STRAALE	26.603	M.MERCKELBAG	23.344	M.MERCKELBAG	26.602	1	G.VAN STRAA	1'40.246	1'40.341 (1)
2	G.BOES	23.627	M.MERCKELBA	27.010	G.VAN STRAALE	23.592	G.VAN STRAALE	26.673	2	M.MERCKELB	1'41.006	1'41.255 (2)
3	A.SCHÄFER	23.748	B.DAMEN	27.106	G.BOES	23.639	G.BOES	26.695	3	G.BOES	1'41.244	1'41.516 (3)
4	B.DAMEN	23.861	D.VAN MELZEN	27.130	D.KUBÁN	23.685	M.SCHMIDT	26.810	4	B.DAMEN	1'41.585	1'42.031 (5)
5	M.SCHMIDT	23.940	A.SCHÄFER	27.193	K.MEUFFELS	23.732	A.SCHÄFER	26.826	5	A.SCHÄFER	1'41.781	1'41.914 (4)
6	R.DEN OUDEN	24.035	T.BELCZYKOWS	27.269	B.DAMEN	23.749	B.DAMEN	26.869	6	M.SCHMIDT	1'42.004	1'42.073 (6)
7	M.MERCKELBAG	24.050	G.BOES	27.283	M.SCHMIDT	23.777	R.DEN OUDEN	26.924	7	R.DEN OUDEN	1'42.310	1'42.819 (8)
8	K.MEUFFELS	24.133	T.VAN DER MER	27.391	D.VAN MELZEN	23.829	M.KONECNÝ	27.068	8	D.VAN MELZE	1'42.474	1'42.693 (7)
9	N.LEQUEUX	24.196	J.HÄNSE	27.413	D.BLERSCH	23.848	T.BELCZYKOWS	27.102	9	K.MEUFFELS	1'42.582	1'43.214 (10)
10	T.BELCZYKOWS	24.198	J.FLAMMANN	27.470	R.DEN OUDEN	23.873	R.VOS	27.113	10	D.KUBÁN	1'42.933	1'43.076 (9)
11	V.KORONAKIS	24.199	R.KOOISTRA	27.475	J.HÄNSE	23.962	K.MEUFFELS	27.135	11	T.BELCZYKO	1'43.008	1'43.325 (11)
12	D.VAN MELZEN	24.207	M.SCHMIDT	27.477	A.SCHÄFER	24.014	V.KORONAKIS	27.150	12	V.KORONAKIS	1'43.053	1'43.561 (13)
13	N.FILLER	24.240	R.DEN OUDEN	27.478	V.KORONAKIS	24.077	D.KUBÁN	27.195	13	J.HÄNSE	1'43.263	1'43.559 (12)
14	R.KOOISTRA	24.266	K.MEUFFELS	27.582	N.FILLER	24.141	J.FLAMMANN	27.286	14	J.FLAMMANN	1'43.374	1'43.909 (16)
15	D.KUBÁN	24.280	A.SOMOSI	27.606	A.SOMOSI	24.164	R.VOERMANS	27.305	15	R.VOS	1'43.445	1'43.642 (14)
16	T.VAN DER MER	24.291	N.LEQUEUX	27.615	J.FLAMMANN	24.225	D.VAN MELZEN	27.308	16	R.KOOISTRA	1'43.711	1'43.872 (15)
17	Á.KAKUSZI	24.295	V.KORONAKIS	27.627	N.LEQUEUX	24.338	T.VAN DER MER	27.317	17	M.KONECNÝ	1'43.740	1'44.654 (22)
18	R.VOS	24.319	R.VOS	27.632	R.VOS	24.381	R.KOOISTRA	27.367	18	N.FILLER	1'43.753	1'44.301 (20)
19	M.KONECNÝ	24.381	Á.KAKUSZI	27.648	S.GÖPFERT	24.436	Á.KAKUSZI	27.393	19	N.LEQUEUX	1'43.765	1'44.030 (18)
20	J.FLAMMANN	24.393	M.KONECNÝ	27.717	T.BELCZYKOWS	24.439	J.HÄNSE	27.422	20	A.SOMOSI	1'43.782	1'43.920 (17)
21	A.SOMOSI	24.429	D.KUBÁN	27.773	R.VOERMANS	24.502	N.FILLER	27.532	21	T.VAN DER ME	1'43.797	1'44.078 (19)
22	J.HÄNSE	24.466	N.FILLER	27.840	Á.KAKUSZI	24.566	A.SOMOSI	27.583	22	Á.KAKUSZI	1'43.902	1'44.853 (23)
23	D.BLERSCH	24.644	D.BLERSCH	28.208	M.KONECNÝ	24.574	S.GÖPFERT	27.585	23	D.BLERSCH	1'44.411	1'44.447 (21)
24	R.VOERMANS	24.658	J.VAN DE VIJFEI	28.437	R.KOOISTRA	24.603	N.LEQUEUX	27.616	24	R.VOERMANS	1'45.150	1'45.150 (24)

These data/results cannot be reproduced, stored and/or transmitted in whole or in part by any manner of electronic, mechanical, photocopying, recording, broadcasting or otherwise now known or herein after developed without the previous express consent by the copyright owner, except for reproduction in daily press and regular printed publications on sale to the public within 60 days of the event related to those data/results and always provided that copyright symbol appears together as follows below.
© DORNA, 2017



Results and timing service provided by **TISSOT**

Junior

GoPro MOTORRAD GRAND PRIX DEUTSCHLAND

Qualifying Nr. 1

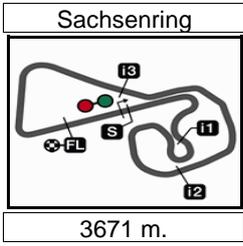
Best Partial Times

IT Ideal Lap Time, sum of the best partial times

BT Best Lap Time

<i>T1</i>			<i>T2</i>			<i>T3</i>			<i>T4</i>				
<i>Pos</i>	<i>Rider</i>	<i>Time</i>	<i>Rider</i>	<i>Time</i>	<i>Rider</i>	<i>Time</i>	<i>Rider</i>	<i>Time</i>	<i>Pos</i>	<i>Rider</i>	<i>IT</i>	<i>BT</i>	
25	S.GÖPFERT	24.706	A.BARTHELD	28.629	T.VAN DER MER	24.798	D.BLERSCH	27.711	25	S.GÖPFERT	1'45.579	1'46.349 (25)	
26	P.CARDA	25.040	P.CARDA	28.642	P.CARDA	24.899	J.VAN DE VIJFEI	27.804	26	J.VAN DE VIJF	1'46.404	1'46.602 (26)	
27	J.VAN DE VIJFEI	25.044	R.VOERMANS	28.685	J.VAN DE VIJFEI	25.119	A.KOFLER	28.200	27	P.CARDA	1'46.963	1'47.423 (27)	
28	A.BARTHELD	25.140	I.KOCKELBERG	28.842	A.KOFLER	25.623	M.BLERSCH	28.338	28	A.BARTHELD	1'48.205	1'48.739 (28)	
29	A.KOFLER	25.289	S.GÖPFERT	28.852	M.SCHORMAIR	25.694	M.SCHORMAIR	28.339	29	M.SCHORMAI	1'48.332	1'48.887 (29)	
30	M.SCHORMAIR	25.290	M.SCHORMAIR	29.009	A.BARTHELD	25.775	P.CARDA	28.382	30	A.KOFLER	1'48.896	1'49.720 (30)	
31	I.KOCKELBERG	25.332	K.LIOUTAS	29.603	K.LIOUTAS	26.044	A.BARTHELD	28.661	31	K.LIOUTAS	1'49.721	1'50.075 (32)	
32	K.LIOUTAS	25.397	A.KOFLER	29.784	M.BLERSCH	26.237	K.LIOUTAS	28.677	32	M.BLERSCH	1'49.903	1'50.987 (33)	
33	M.BLERSCH	25.541	M.BLERSCH	29.787	I.KOCKELBERG	26.547	I.KOCKELBERG	29.207	33	I.KOCKELBER	1'49.928	1'49.928 (31)	
34	M.BENZ	26.228	M.MAISLINGER	29.797	M.MAISLINGER	27.176	M.MAISLINGER	29.572	34	M.MAISLINGE	1'52.903	1'53.860 (34)	
35	M.MAISLINGER	26.358	M.BENZ	30.273	M.BENZ	27.284	M.BENZ	29.590	35	M.BENZ	1'53.375	1'54.194 (35)	
36	B.MEEKES	31.470	B.MEEKES	33.886	B.MEEKES	33.016	B.MEEKES	35.926	-1	B.MEEKES		(-1)	

These data/results cannot be reproduced, stored and/or transmitted in whole or in part by any manner of electronic, mechanical, photocopying, recording, broadcasting or otherwise now known or herein after developed without the previous express consent by the copyright owner, except for reproduction in daily press and regular printed publications on sale to the public within 60 days of the event related to those data/results and always provided that copyright symbol appears together as follows below.
© DORNA, 2017



Junior

GoPro MOTORRAD GRAND PRIX DEUTSCHLAND
Qualifying Nr. 1
Chronological Analysis of Performances

* Lap / Sector time cancelled
P Crossing the finish line in pit lane
T1 Time from finish line to 1st intermediate
T2 Time from 1st intermed. to 2nd intermed.
T3 Time from 2nd intermed. to 3rd intermed.
T4 Time from 3rd intermediate to finish line

Lap	Lap Time	T1	T2	T3	T4	Speed	Lap	Lap Time	T1	T2	T3	T4	Speed	
1st	15	Glenn VAN STRAAL - NED						5	1'45.471	24.361	27.755	25.740	27.615	168.8
							6	1'43.604	24.140	27.746	24.428	27.290	169.7	
							7	1'43.654	24.071	27.703	24.480	27.400	169.2	
							8	1'43.460	24.232	27.344	24.786	27.098	170.3	
							9	1'43.031	23.993	27.564	24.318	27.156	171.2	
							10	1'43.046	24.005	27.546	24.374	27.121	167.3	
							11	1'42.422	23.996	27.440	24.004	26.982	168.0	
							12	1'43.935	23.846	27.531	24.712	27.846	168.6	
							13	1'43.256	24.114	27.356	24.112	27.674	165.6	
							14	1'43.066	23.902	27.488	24.060	27.616	166.8	
							15	1'42.095	23.840	27.337	23.980	26.938	168.1	
							16	1'41.516	23.659	27.437	23.639	26.781	168.6	
							17	1'41.829	23.627	27.283	24.224	26.695	170.2	
							18	1'44.016	23.978	29.126	23.837	27.075	168.4	
							4th	7	Aaron SCHÄFER ADAC Württemberg e GER					

Fastest Lap:	Glenn VAN STRAAL	-	NED	1'40.341	23.378	26.603	23.687	26.673
---------------------	------------------	---	-----	-----------------	--------	--------	--------	--------

DORNA DATA PROCESSING TIMING SERVICE DORNA DATA PROCESSING TIMING SERVICE DORNA DATA PROCESSING TIMING SERVICE DORNA DATA PROCESSING TIMING SERVICE DORNA DATA PROCESSING TIMING SERVICE DORNA DATA PROCESSING TIMING SERVICE DORNA DATA PROCESSING TIMING SERVICE DORNA DATA PROCESSES

Qualifying Nr. 1

Junior

Lap	Lap Time	T1	T2	T3	T4	Speed	Lap	Lap Time	T1	T2	T3	T4	Speed
12	1'43.790	24.014	27.338	24.662	27.776	169.0	8	2'30.430	1'10.175	28.701	24.547	27.007	
13	1'44.618 P	24.264	27.262	24.010	29.082	163.2	9	1'42.819	24.152	27.835	23.908	26.924	169.1
14	2'08.905	50.695	27.106	24.023	27.081		10	1'43.287	24.042	27.540	23.873	27.832	165.7
15	1'44.144 P	24.336	27.326	24.014	28.468	167.1	unfinished		24.137				167.8
16	2'18.874	1'00.660	27.193	24.152	26.869		9th 56 David KUBÁN - CZE						
17	1'42.031	23.920	27.343	23.749	27.019	164.1	Runs=2 Total laps=17 Full laps=13						
6th 4 Max SCHMIDT - GER													
		Runs=3	Total laps=16	Full laps=11									
1	2'13.689	45.547	31.635	27.448	29.059		1	2'11.474	42.828	31.741	27.160	29.745	
2	1'47.076	25.297	28.543	25.356	27.880	168.4	2	1'48.782	25.310	29.151	25.792	28.529	161.1
3	1'44.880	25.046	28.254	24.330	27.250	168.0	3	1'46.252	25.275	28.819	24.534	27.624	162.0
4	1'45.255	24.124	28.022	25.422	27.687	169.1	4	1'45.257	24.680	28.450	24.150	27.977	163.7
5	1'45.108	24.343	27.745	25.468	27.552	169.9	5	1'45.433	24.571	28.039	24.948	27.875	165.7
6	1'50.933 P	24.446	28.201	25.014	33.272	163.1	6	1'45.552	24.483	28.090	25.284	27.695	165.7
7	3'10.238	1'49.739	28.195	25.030	27.274		7	1'45.250	24.758	27.793	24.929	27.770	163.0
8	1'44.103	24.051	28.125	24.401	27.526	168.3	8	1'46.966	25.577	28.837	24.821	27.731	165.7
9	1'43.425	24.242	27.853	24.383	26.947	164.4	9	1'47.610	24.589	28.784	26.291	27.946	162.0
10	1'44.358	24.423	28.157	24.183	27.595	166.1	10	1'44.660	24.734	27.919	24.337	27.670	157.2
11	1'53.521 P	24.644	29.483	26.642	32.752	161.2	11	1'47.967 P	25.044	28.097	24.501	30.325	159.7
12	3'20.491	2'00.672	27.895	24.477	27.447		12	2'32.778	1'12.188	28.179	24.783	27.628	
13	1'43.410	24.149	28.060	24.127	27.074	166.6	13	1'44.252	24.417	28.248	24.362	27.225	161.0
14	1'42.073	23.940	27.477	23.777	26.879	163.1	14	1'43.991	24.478	28.394	23.924	27.195	163.0
15	1'42.553	23.959	27.533	23.987	27.074	164.8	15	1'43.076	24.381	27.773	23.685	27.237	162.6
16	1'43.246	24.491	27.998	23.947	26.810	161.6	16	1'44.154	24.280	28.062	24.144	27.668	160.6
							17	1'48.511 P	24.729	28.357	25.749	29.676	160.8
7th 22 Dennis VAN MELZE WvM-Design.com NED							10th 71 Koen MEUFFELS - NED						
		Runs=1	Total laps=18	Full laps=17		Runs=1 Total laps=17 Full laps=16							
1	2'07.118	37.493	32.437	27.266	29.922		1	2'54.785	1'26.373	32.247	27.318	28.846	
2	1'47.638	25.672	28.871	24.839	28.256	157.4	2	1'48.980	25.990	29.916	24.982	28.092	161.2
3	1'45.337	25.043	27.929	24.264	28.101	158.7	3	1'48.047	24.941	29.253	25.979	27.874	164.2
4	1'45.739	25.011	27.899	24.931	27.898	160.1	4	1'45.296	24.646	28.377	24.753	27.520	164.5
5	1'45.914	24.600	27.847	25.068	28.399	160.8	5	1'45.940	24.659	28.446	25.035	27.800	163.5
6	1'44.945	24.608	27.692	24.721	27.924	160.1	6	1'47.600	24.598	28.263	25.304	29.435	163.4
7	1'45.682	24.837	27.848	24.728	28.269	160.0	7	1'48.870	24.722	28.308	24.726	31.114	162.2
8	1'44.235	24.522	27.652	24.244	27.817	158.8	8	1'45.450	24.386	28.451	25.210	27.403	170.7
9	1'43.931	24.609	27.565	24.258	27.499	159.7	9	1'44.045	24.351	27.921	23.732	28.041	164.4
10	1'43.901	24.362	27.395	24.344	27.800	161.1	10	1'45.421	24.879	28.414	24.335	27.793	158.4
11	1'43.226	24.390	27.297	23.892	27.647	160.2	11	1'44.480	24.698	28.337	24.310	27.135	160.9
12	1'43.999	24.446	27.606	24.447	27.500	159.9	12	1'43.859	24.293	27.721	24.080	27.765	164.7
13	1'44.132	24.473	27.618	24.379	27.662	159.8	13	1'45.665	24.512	28.023	25.285	27.845	166.9
14	1'42.693	24.347	27.130	23.908	27.308	160.8	14	1'45.872	24.468	27.919	24.415	29.070	161.7
15	1'43.306	24.439	27.448	23.829	27.590	162.9	15	1'43.214	24.223	27.582	24.088	27.321	162.4
16	1'44.041	24.329	27.941	24.269	27.502	159.3	16	1'46.235	25.263	28.643	24.298	28.031	160.2
17	1'43.038	24.207	27.347	24.096	27.388	159.9	17	1'47.486	24.133	28.553	26.193	28.607	167.7
18	1'43.589	24.408	27.530	24.282	27.369	160.4	11th 1 Till benedikt BELCZ AMC Albgau Ettlingen GER						
		Runs=2	Total laps=11	Full laps=7		Runs=2 Total laps=16 Full laps=13							
1	2'27.343	57.061	31.924	28.687	29.671		1	2'56.723	1'20.724	35.341	29.582	31.076	
2	1'47.191	24.753	29.032	25.300	28.106	164.6	2	1'54.116	27.039	30.418	26.933	29.726	162.2
3	1'46.087	24.834	28.509	24.839	27.905	163.5	3	1'51.978	25.523	29.423	28.088	28.944	163.4
4	1'44.746	24.217	28.329	24.468	27.732	164.0	4	1'49.962	25.882	29.325	26.331	28.424	162.7
5	1'44.224	24.104	27.787	24.382	27.951	163.4	5	1'48.714	24.918	28.544	26.530	28.722	165.2
6	1'43.624	24.035	27.478	24.244	27.867	164.1	6	1'54.957 P	24.925	28.233	27.844	33.955	163.2
7	1'49.254 P	24.231	29.321	24.024	31.678	164.0	7	3'03.779	1'35.221	32.778	27.370	28.410	
							8	1'47.156	25.093	28.213	25.937	27.913	161.6
							9	1'45.862	25.037	28.133	24.951	27.741	160.0

Fastest Lap: Glenn VAN STRAALEN - NED 1'40.341 23.378 26.603 23.687 26.673

DORNA DATA PROCESSING TIMING SERVICE DORNA DATA PROCESSING TIMING SERVICE DORNA DATA PROCESSING TIMING SERVICE DORNA DATA PROCESSING TIMING SERVICE DORNA DATA PROCESSING TIMING SERVICE DORNA DATA PROCESSING TIMING SERVICE DORNA DATA PROCESSING TIMING SERVICE DORNA DATA PROCCESSS

Qualifying Nr. 1

Junior

Lap	Lap Time	T1	T2	T3	T4	Speed	Lap	Lap Time	T1	T2	T3	T4	Speed
10	1'44.562	24.850	27.674	24.445	27.593	161.2	7	1'47.023	24.514	28.569	25.209	28.731	167.3
11	1'44.394	24.562	27.680	24.517	27.635	163.8	8	1'45.918	24.538	28.613	25.094	27.673	165.8
12	1'47.213	24.874	28.118	26.245	27.976	163.1	9	1'44.668	24.595	27.932	24.607	27.534	165.0
13	1'45.121	24.510	27.749	24.439	28.423	167.7	10	1'45.068	24.426	28.499	24.659	27.484	163.2
14	1'43.325	24.476	27.269	24.478	27.102	162.4	11	1'44.666	24.591	28.262	24.700	27.113	164.1
15	1'44.090	24.198	27.657	24.605	27.630	167.2	12	1'43.642	24.319	27.632	24.381	27.310	164.0
16	1'50.159	25.160	29.059	26.294	29.646	159.0	13	1'46.166	24.448	27.983	25.849	27.886	166.2

12th 3 Justin HÄNSE ADAC Hessen-Thürin GER

Runs=2	Total laps=17	Full laps=14				
1	2'26.905	56.833	31.994	27.525	30.553	
2	1'49.689	26.825	29.078	25.139	28.647	156.9
3	1'45.629	25.205	28.066	24.206	28.152	159.2
4	1'44.712	24.783	27.669	24.285	27.975	161.5
5	1'44.959	24.784	27.481	24.063	28.631	160.4
6	1'44.206	24.747	27.703	24.145	27.611	162.2
7	1'44.989	25.370	27.986	24.108	27.525	159.6
8	1'43.722	24.498	27.525	24.141	27.558	161.7
9	1'47.047	24.814	29.995	24.413	27.825	162.3
10	1'44.472	24.466	27.641	23.962	28.403	160.1
11	1'43.835	24.589	27.453	24.056	27.737	160.5
12	1'44.122	24.794	27.575	24.090	27.663	159.9
13	1'43.559	24.657	27.413	24.035	27.454	159.2
14	1'43.875	24.474	27.625	24.354	27.422	161.2
15	1'44.887	24.708	27.668	24.376	28.135	158.5
16	1'49.340	24.932	27.472	24.633	32.303	157.4
17	2'25.316	1'02.510	28.596	25.815	28.395	

13th 65 Vasililis KORONAKI KTM South East Euro GRE

Runs=1	Total laps=17	Full laps=16				
1	2'07.730	37.765	32.579	27.571	29.815	
2	1'48.663	25.407	29.166	25.611	28.479	162.9
3	1'47.883	24.950	28.928	25.275	28.730	163.5
4	1'46.801	24.605	28.499	25.848	27.849	165.2
5	1'45.756	24.985	27.904	25.232	27.635	169.8
6	1'45.292	24.365	28.318	24.986	27.623	166.8
7	1'45.688	24.660	28.253	25.088	27.687	167.6
8	1'46.434	24.579	28.490	25.412	27.953	166.6
9	1'49.013	24.641	29.656	26.769	27.947	167.1
10	1'44.340	24.451	28.007	24.480	27.402	166.1
11	1'44.463	24.426	28.142	24.371	27.524	168.2
12	1'43.808	24.677	27.627	24.077	27.427	164.1
13	1'43.690	24.216	27.730	24.507	27.237	165.7
14	1'44.194	24.318	28.256	24.439	27.181	167.8
15	1'43.561	24.230	27.882	24.178	27.271	166.4
16	1'43.917	24.315	27.986	24.466	27.150	165.1
17	1'44.482	24.199	27.683	24.958	27.642	164.7

14th 28 Ryan VOS Vos-oss Motoren NED

Runs=2	Total laps=16	Full laps=13				
1	2'52.745	1'20.933	34.071	27.491	30.250	
2	1'50.215	26.321	29.252	26.095	28.547	158.3
3	1'49.270	25.403	29.495	26.055	28.317	159.1
4	1'46.791	24.831	28.407	25.315	28.238	162.4
5	1'46.423	24.721	28.208	25.286	28.208	161.1
6	1'46.606	24.782	28.312	25.289	28.223	163.1

15th 67 Rick KOOISTRA - NED

Runs=3	Total laps=16	Full laps=11				
1	2'49.019	1'14.253	34.602	29.767	30.397	
2	1'54.524	26.584	30.894	27.420	29.626	161.7
3	1'50.884	25.566	29.039	28.022	28.257	163.2
4	1'48.209	25.477	28.229	26.063	28.440	160.0
5	1'47.635	25.188	28.361	25.878	28.208	161.9
6	1'45.922	24.880	27.915	25.483	27.644	163.1
7	2'09.026	43.583	31.244	25.992	28.207	164.5
8	1'48.938	25.036	27.772	25.940	30.190	164.1
9	2'49.481	1'27.490	28.641	25.564	27.786	
10	1'46.017	25.139	28.561	24.950	27.367	161.2
11	1'50.447	25.118	28.751	26.111	30.467	164.9
12	2'25.423	1'03.691	28.480	25.320	27.932	
13	1'44.134	24.354	27.486	24.665	27.629	163.7
14	1'43.872	24.396	27.503	24.603	27.370	164.3
15	1'44.309	24.266	27.475	24.963	27.605	162.1
16	1'44.193	24.459	27.534	24.703	27.497	162.6

16th 9 Johann FLAMMAN ADAC Niedersachsen GER

Runs=2	Total laps=15	Full laps=12				
1	2'27.848	59.403	31.849	26.924	29.672	
2	1'49.924	26.206	30.063	25.133	28.522	160.4
3	1'46.314	25.010	28.142	25.188	27.974	160.4
4	1'46.465	25.050	28.380	24.824	28.211	161.9
5	1'48.812	25.612	28.717	25.845	28.638	159.4
6	1'46.762	24.910	28.884	25.177	27.791	162.5
7	1'45.532	24.957	27.862	24.684	28.029	159.6
8	1'53.828	24.880	28.304	25.436	35.208	159.1
9	4'10.218	2'43.016	30.971	27.648	28.583	
10	2'03.996	30.335	38.239	27.263	28.159	156.1
11	1'44.032	24.625	27.488	24.232	27.687	163.1
12	1'44.071	24.911	27.470	24.404	27.286	161.8
13	1'44.391	24.393	28.135	24.368	27.495	163.2
14	1'43.909	24.625	27.600	24.225	27.459	162.7
15	1'56.025	24.600	32.385	29.380	29.660	163.1

17th 57 Alexander SOMOSI - HUN

Runs=2	Total laps=16	Full laps=13				
1	2'13.665	46.069	31.519	26.828	29.249	
2	1'48.690	25.694	29.134	25.393	28.469	164.7
3	1'46.819	25.235	28.871	24.617	28.096	162.0
4	1'46.226	24.889	28.468	24.640	28.229	161.8
5	1'48.535	24.903	29.932	24.859	28.841	163.0
6	1'45.861	24.729	28.084	24.849	28.199	161.9

Fastest Lap: Glenn VAN STRAALEN	-	NED	1'40.341	23.378	26.603	23.687	26.673
--	---	-----	----------	--------	--------	--------	--------

DORNA DATA PROCESSING TIMING SERVICE DORNA DATA PROCESSING TIMING SERVICE DORNA DATA PROCESSING TIMING SERVICE DORNA DATA PROCESSING TIMING SERVICE DORNA DATA PROCESSING TIMING SERVICE DORNA DATA PROCESSING TIMING SERVICE DORNA DATA PROCESSING TIMING SERVICE DORNA DATA PROCESSING TIMING SERVICE DORNA DATA PROCCESSSS

Qualifying Nr. 1

Junior

Lap	Lap Time	T1	T2	T3	T4	Speed	Lap	Lap Time	T1	T2	T3	T4	Speed
7	1'49.215	25.281	29.042	25.368	29.524	160.0	5	1'47.388	25.022	28.717	25.020	28.629	166.4
8	1'44.667	24.429	27.804	24.604	27.830	164.5	6	1'46.620	25.235	28.491	24.687	28.207	166.0
9	1'58.878	P 25.279	31.090	27.353	35.156	161.2	7	1'47.193	25.073	28.260	25.706	28.154	164.5
10	3'11.638	1'50.312	28.402	24.886	28.038		8	1'51.050	25.233	30.949	26.241	28.627	167.2
11	1'44.873	24.665	27.795	24.642	27.771	160.1	9	1'50.247	26.158	29.989	25.895	28.205	165.7
12	1'45.338	24.580	27.666	25.212	27.880	159.0	10	1'45.605	24.857	28.318	24.563	27.867	166.5
13	1'47.904	24.573	27.955	26.966	28.410	160.1	11	1'46.122	24.923	28.292	24.892	28.015	164.3
14	1'45.084	24.661	28.367	24.347	27.709	162.1	12	1'44.772	25.191	27.871	24.162	27.548	165.7
15	1'43.920	24.567	27.606	24.164	27.583	161.2	13	1'46.564	24.240	28.342	25.715	28.267	170.5
16	1'50.781	24.861	28.755	28.032	29.133	158.9	14	1'44.301	24.299	27.840	24.343	27.819	169.2

18th 53 Noah LEQUEUX MOTOSMICH RACIN BEL
Runs=3 Total laps=16 Full laps=11

1	2'09.430	38.119	32.815	28.626	29.870	
2	1'51.512	25.713	30.000	26.466	29.333	161.4
3	1'47.722	25.366	28.891	25.241	28.224	167.7
4	1'46.384	24.859	28.430	25.032	28.063	
5	1'47.248	24.624	29.176	25.293	28.155	163.8
6	1'50.701	P 24.743	28.419	25.473	32.066	163.3
7	2'30.417	1'09.838	27.881	25.033	27.665	
8	1'45.568	24.366	27.748	25.020	28.434	164.6
9	1'44.883	24.241	28.000	24.959	27.683	164.8
10	2'14.731	P 49.648	28.458	24.963	31.662	163.0
11	2'36.113	1'15.082	28.043	25.050	27.938	
12	1'47.891	24.488	27.681	25.678	30.044	161.7
13	1'46.393	25.010	28.823	24.944	27.616	165.9
14	1'45.778	24.828	27.825	25.473	27.652	161.6
15	1'45.687	24.464	28.119	25.349	27.755	161.0
16	1'44.030	24.196	27.615	24.338	27.881	162.4

19th 62 Taric VAN DER ME RSA
Runs=1 Total laps=17 Full laps=16

1	2'55.558	1'21.523	34.185	29.451	30.399	
2	1'54.712	25.500	31.219	27.721	30.272	160.2
3	1'52.832	25.238	30.907	28.152	28.535	162.5
4	1'49.221	25.205	28.940	26.838	28.238	167.2
5	1'48.200	24.856	28.440	26.815	28.089	163.0
6	1'49.615	25.000	28.647	27.791	28.177	161.4
7	1'48.977	24.925	29.201	26.526	28.325	162.7
8	1'47.165	25.023	28.294	25.972	27.876	162.2
9	1'46.849	25.333	27.952	25.866	27.698	162.3
10	1'47.788	25.055	28.273	26.468	27.992	162.0
11	1'46.523	24.929	28.031	25.932	27.631	162.2
12	1'47.510	24.769	28.405	26.189	28.147	161.7
13	1'47.908	25.009	29.116	25.860	27.923	163.3
14	1'45.269	24.831	27.923	25.149	27.366	161.8
15	1'44.365	24.291	27.422	24.798	27.854	166.7
16	1'45.614	24.374	27.582	25.690	27.968	160.5
17	1'44.078	24.462	27.391	24.908	27.317	165.7

20th 2 Nick FILLER ADAC Hessen-Thürin GER
Runs=1 Total laps=17 Full laps=16

1	2'34.253	1'02.620	33.013	28.150	30.470	
2	1'51.463	26.480	29.875	25.993	29.115	164.3
3	1'49.507	25.584	29.767	25.352	28.804	167.5
4	1'48.269	25.381	29.204	25.193	28.491	167.2

21st 11 Dominik BLERSCH ADAC Württemberg e GER
Runs=1 Total laps=17 Full laps=16

1	2'34.378	1'07.185	31.182	26.414	29.597	
2	1'50.393	25.557	29.688	26.199	28.949	164.1
3	1'47.273	25.061	28.877	24.762	28.573	162.4
4	1'47.278	25.099	29.175	24.591	28.413	162.9
5	1'46.401	24.984	28.522	24.312	28.583	161.7
6	1'46.538	24.763	28.611	24.580	28.584	161.3
7	1'45.960	24.923	28.415	24.342	28.280	162.6
8	1'46.846	24.829	28.765	24.851	28.401	162.4
9	1'51.103	25.380	30.732	25.934	29.057	162.2
10	1'47.426	25.014	28.924	25.109	28.379	161.1
11	1'45.786	24.894	28.711	24.298	27.883	160.7
12	1'47.367	24.829	29.198	25.260	28.080	163.4
13	1'47.381	26.079	28.630	24.489	28.183	162.3
14	1'45.558	25.041	28.212	24.115	28.190	163.9
15	1'44.447	24.644	28.208	23.884	27.711	163.6
16	1'44.954	24.937	28.353	23.848	27.816	162.4
17	1'51.847	25.790	32.065	25.681	28.311	162.2

22nd 52 Matyás KONECNÝ MK racing team CZE
Runs=1 Total laps=17 Full laps=16

1	2'48.954	1'13.188	35.407	29.840	30.519	
2	1'55.001	27.241	30.889	27.201	29.670	159.8
3	1'49.424	25.784	29.004	26.718	27.918	167.1
4	1'46.531	25.160	28.441	25.225	27.705	166.9
5	1'45.338	24.824	28.102	24.813	27.599	167.7
6	1'46.089	24.818	27.915	25.318	28.038	164.1
7	1'47.827	25.097	28.927	25.502	28.301	170.3
8	1'47.925	27.024	28.087	24.861	27.953	166.3
9	1'44.913	24.797	27.987	24.574	27.555	166.2
10	1'45.558	24.713	28.112	25.178	27.555	165.7
11	1'44.775	24.481	27.717	25.124	27.453	166.2
12	1'45.857	24.650	28.155	25.304	27.748	165.0
13	1'45.467	24.968	28.433	24.998	27.068	161.3
14	1'44.654	24.381	28.199	24.637	27.437	169.4
15	1'45.135	24.647	28.400	24.653	27.435	165.9
16	1'45.110	24.645	28.196	24.800	27.469	161.4
17	1'45.461	24.678	28.082	25.130	27.571	163.8

Fastest Lap: Glenn VAN STRAALEN - NED 1'40.341 23.378 26.603 23.687 26.673

DORNA DATA PROCESSING TIMING SERVICE DORNA DATA PROCESSING TIMING SERVICE DORNA DATA PROCESSING TIMING SERVICE DORNA DATA PROCESSING TIMING SERVICE DORNA DATA PROCESSING TIMING SERVICE DORNA DATA PROCESSING TIMING SERVICE DORNA DATA PROCESSING TIMING SERVICE DORNA DATA PROCESSING TIMING SERVICE DORNA DATA PROCESSES

Qualifying Nr. 1

Junior

Lap	Lap Time	T1	T2	T3	T4	Speed	Lap	Lap Time	T1	T2	T3	T4	Speed
3	1'56.357	26.730	31.741	27.820	30.066	162.0	5	3'40.513	2'12.765	30.970	26.602	30.176	
4	1'54.654	26.024	32.310	26.870	29.450	164.7	6	1'53.181	26.378	30.666	26.747	29.390	161.0
5	1'54.036	26.061	31.098	26.930	29.947	166.4	7	1'51.913	26.148	29.997	26.392	29.376	161.4
6	2'35.093 P	51.832	37.033	29.473	36.755	160.4	8	1'51.965	25.981	30.223	26.519	29.242	160.3
7	5'16.036	3'42.682	35.883	27.654	29.817		9	1'51.489	26.143	29.833	26.237	29.276	161.0
8	1'53.065	26.423	31.201	26.521	28.920	164.9	10	1'51.828	25.739	29.787	27.003	29.299	161.8
9	1'51.939	26.040	30.675	26.537	28.687	163.5	11	1'50.987	25.541	30.164	26.944	28.338	162.8
10	1'52.838	25.289	31.986	26.777	28.786	165.7	12	2'15.959 P	38.853	31.139	28.729	37.238	167.8
11	1'50.219	25.673	30.376	25.640	28.530	163.4	13	3'50.993	2'22.649	31.707	26.812	29.825	
12	1'50.255	25.626	30.425	26.004	28.200	164.8							
13	1'49.720	25.375	29.784	25.623	28.938	165.1							
14	1'51.198	25.758	29.983	25.975	29.482	160.5							

31st 85 Ine KOCKELBERG De Fred BEL

Runs=2 Total laps=15 Full laps=12

1	2'51.512	1'13.404	35.458	30.487	32.163	
2	2'00.248	27.509	32.340	28.308	32.091	161.5
3	1'56.761	27.343	30.935	27.631	30.852	160.1
4	1'58.032	26.652	32.464	27.832	31.084	162.8
5	1'56.687	27.018	31.805	27.348	30.516	160.4
6	1'55.248	26.599	30.763	27.502	30.384	161.6
7	1'53.435	25.936	30.089	27.391	30.019	164.6
8	1'53.248	25.867	29.986	27.198	30.197	163.5
9	1'51.741	25.976	29.325	26.715	29.725	163.1
10	1'51.786	25.676	29.689	26.820	29.601	166.1
11	1'52.026	26.133	29.763	26.711	29.419	159.6
12	1'51.273	25.677	29.298	26.675	29.623	160.0
13	1'52.448 P	25.385	29.319	26.721	31.023	160.9
14	3'16.977	1'50.884	29.796	26.965	29.332	
15	1'49.928	25.332	28.842	26.547	29.207	162.6

32nd 64 Kyriakos LIOUTAS KTM South East Euro GRE

Runs=1 Total laps=16 Full laps=15

1	2'38.982	59.189	35.302	31.756	32.735	
2	2'05.094	28.730	34.330	31.219	30.815	155.4
3	2'01.690	27.668	33.291	30.004	30.727	161.5
4	2'01.416	28.141	33.769	29.268	30.238	157.2
5	1'59.934	27.699	33.064	28.650	30.521	159.9
6	1'59.679	27.122	32.512	30.094	29.951	156.4
7	1'55.380	26.610	30.921	27.837	30.012	157.2
8	1'54.965	26.538	31.192	27.207	30.028	155.1
9	1'54.501	26.206	31.193	27.417	29.685	156.2
10	1'53.554	26.137	30.198	27.874	29.345	156.4
11	1'52.678	26.391	30.762	26.844	28.681	156.4
12	1'51.053	25.531	29.838	26.499	29.185	160.9
13	1'50.075	25.637	29.645	26.044	28.749	157.9
14	1'50.786	25.510	29.866	26.397	29.013	159.3
15	1'50.444	25.397	29.603	26.217	29.227	156.6
16	1'50.918	26.118	29.981	26.142	28.677	154.9

33rd 6 Marcel BLERSCH ADAC Württemberg e GER

Runs=3 Total laps=13 Full laps=8

1	3'02.270	1'27.207	34.497	29.178	31.388	
2	1'55.490	26.804	31.000	27.686	30.000	159.9
3	1'54.963	26.216	31.091	27.759	29.897	162.8
4	2'25.625 P	45.568	32.542	29.950	37.565	167.7

34th 51 Marvin MAISLINGE - AUT

Runs=1 Total laps=15 Full laps=13

1	3'20.300	1'35.185	37.946	34.198	32.971	
2	2'08.168	29.455	34.666	32.207	31.840	145.0
3	2'02.487	28.603	32.294	30.465	31.125	152.5
4	2'00.776	27.690	31.793	30.397	30.896	157.9
5	1'59.810	27.735	31.584	30.028	30.463	160.3
6	1'58.474	27.216	31.315	29.529	30.414	157.5
7	1'59.650	27.350	31.300	30.360	30.640	159.6
8	1'56.347	26.358	30.542	28.841	30.606	163.7
9	1'58.655	28.184	31.273	28.843	30.355	157.6
10	1'58.745	27.412	31.872	29.329	30.132	157.8
11	1'55.746	26.957	30.354	28.217	30.218	158.6
12	1'54.566	26.641	30.584	27.769	29.572	160.9
13	1'53.860	26.689	30.049	27.304	29.818	161.5
14	1'54.291	26.481	29.962	27.897	29.951	159.2
unfinished		26.841	29.797	27.176		161.9

35th 8 Moritz BENZ - GER

Runs=1 Total laps=15 Full laps=14

1	3'07.209	1'28.363	34.854	30.990	33.002	
2	2'06.137	28.418	34.879	30.884	31.956	154.4
3	2'02.677	27.987	33.379	29.213	32.098	157.4
4	2'00.423	28.295	31.598	28.706	31.824	157.9
5	1'58.047	27.160	31.672	28.561	30.654	159.4
6	1'57.798	27.030	31.177	28.065	31.526	158.9
7	1'56.577	26.751	30.701	28.556	30.569	158.5
8	1'56.388	27.160	30.935	27.995	30.298	158.2
9	1'54.902	26.763	30.534	28.015	29.590	157.2
10	1'55.943	26.228	30.983	28.077	30.655	160.0
11	1'56.919	27.071	31.055	28.510	30.283	156.3
12	1'54.194	26.732	30.273	27.534	29.655	157.6
13	1'55.310	26.624	30.748	27.983	29.955	159.2
14	1'54.807	26.410	30.998	27.284	30.115	159.2
15	1'54.715	26.573	30.597	27.355	30.190	157.2

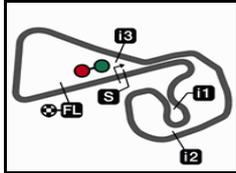
36th 66 Bart MEEKES - NED

Runs=1 Total laps=2 Full laps=0

1	7'16.556	5'27.272	39.174	34.184	35.926	
unfinished		31.470	33.886	33.016		142.9

Fastest Lap: Glenn VAN STRAALEN - NED **1'40.341** 23.378 26.603 23.687 26.673

DORNA DATA PROCESSING TIMING SERVICE DORNA DATA PROCESSING TIMING SERVICE DORNA DATA PROCESSING TIMING SERVICE DORNA DATA PROCESSING TIMING SERVICE DORNA DATA PROCESSING TIMING SERVICE DORNA DATA PROCESSING TIMING SERVICE DORNA DATA PROCESSES



3671 m.

GoPro MOTORRAD GRAND PRIX DEUTSCHLAND

Qualifying Nr. 2

Classification

	Rider	Nation	Team	Motorcycle	Time	Lap Total	Gap	Top Speed
1	7 Aaron SCHÄFER	GER	ADAC Württemberg e.V.	KTM	1'39.994	17 17		170.1
2	15 Glenn VAN STRAALLEN	NED	-	KTM	1'40.033	9 17	0.039 0.039	167.0
3	44 Milan MERCKELBAGH	NED	Indenhof	KTM	1'40.052	15 18	0.058 0.019	170.3
4	4 Max SCHMIDT	GER	-	KTM	1'40.071	9 17	0.077 0.019	170.4
5	81 Guus BOES	NED	-	KTM	1'40.560	15 18	0.566 0.489	174.5
6	88 Bibi DAMEN	NED	Maton Groep b.v.	KTM	1'40.757	13 17	0.763 0.197	171.5
7	71 Koen MEUFFELS	NED	-	KTM	1'41.045	16 18	1.051 0.288	168.8
8	65 Vasililis KORONAKIS	GRE	KTM South East Europe	KTM	1'41.111	9 18	1.117 0.066	171.0
9	12 Sarah GÖPFERT	GER	ADAC Sachsen e.V.	KTM	1'41.222	15 16	1.228 0.111	168.0
10	56 David KUBÁN	CZE	-	KTM	1'41.916	12 17	1.922 0.694	167.8
11	67 Rick KOOISTRA	NED	-	KTM	1'41.934	11 17	1.940 0.018	172.4
12	53 Noah LEQUEUX	BEL	MOTOSMICH RACING TEAM	KTM	1'42.007	9 18	2.013 0.073	168.5
13	62 Taric VAN DER MERWE	RSA	-	KTM	1'42.185	9 17	2.191 0.178	171.7
14	11 Dominik BLERSCH	GER	ADAC Württemberg e.V.	KTM	1'42.219	15 16	2.225 0.034	166.9
15	3 Justin HÄNSE	GER	ADAC Hessen-Thüringen e.V.	KTM	1'42.398	18 18	2.404 0.179	164.6
16	22 Dennis VAN MELZEN	NED	WvM-Design.com	KTM	1'42.536	14 17	2.542 0.138	166.6
17	9 Johann FLAMMANN	GER	ADAC Niedersachsen/Sachsen	KTM	1'42.675	13 17	2.681 0.139	165.6
18	1 Till benedikt BELCZYKO	GER	AMC Albgau Ettlingen	KTM	1'42.754	10 16	2.760 0.079	164.0
19	18 Roy VOERMANS	NED	-	KTM	1'43.026	15 16	3.032 0.272	166.8
20	28 Ryan VOS	NED	Vos-oss Motoren	KTM	1'43.073	13 17	3.079 0.047	167.1
21	54 Ádám KAKUSZI	HUN	220 Volt H-Moto Team	KTM	1'43.202	15 16	3.208 0.129	169.9
22	52 Matyás KONECNÝ	CZE	MK racing team	KTM	1'43.397	11 16	3.403 0.195	172.1
23	2 Nick FILLER	GER	ADAC Hessen-Thüringen e.V.	KTM	1'43.709	13 17	3.715 0.312	168.4
24	57 Alexander SOMOSI	HUN	-	KTM	1'43.802	16 16	3.808 0.093	166.8
25	74 Jeroen VAN DE VIJFEIJK	NED	JVV-Engineering	KTM	1'45.386	17 17	5.392 1.584	164.0
26	98 Rien DEN OUDEN	NED	RDO Racing	KTM	1'45.900	3 7	5.906 0.514	166.9
27	58 Patrik CARDA	CZE	Brno Circuit JRT	KTM	1'45.972	15 16	5.978 0.072	163.8
28	50 Andreas KOFLER	AUT	MSV-Schwanenstadt	KTM	1'46.620	10 16	6.626 0.648	169.4
29	64 Kyriakos LIOUTAS	GRE	KTM South East Europe	KTM	1'46.691	5 17	6.697 0.071	165.2
30	85 Ine KOCKELBERGH	BEL	De Fred	KTM	1'47.512	10 17	7.518 0.821	167.1
31	60 Alessandro BARTHELD	GER	-	KTM	1'47.584	15 16	7.590 0.072	162.0
32	10 Markus SCHORMAIR	GER	-	KTM	1'48.023	10 15	8.029 0.439	165.0
33	6 Marcel BLERSCH	GER	ADAC Württemberg e.V.	KTM	1'49.283	8 16	9.289 1.260	163.8
34	66 Bart MEEKES	NED	-	KTM	1'50.762	8 12	10.768 1.479	161.9
35	8 Moritz BENZ	GER	-	KTM	1'51.407	10 14	11.413 0.645	162.8
36	51 Marvin MAISLINGER	AUT	-	KTM	1'53.942	9 13	13.948 2.535	165.6

Practice condition: Dry

Air: 20°

Humidity: 49%

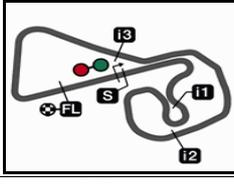
Ground: 27°

Fastest Lap:	Lap: 17	Aaron SCHÄFER	1'39.994	132.1 Km/h
Circuit Record Lap:	2016	Finn DE BRUIN	1'40.076	132.0 Km/h
Circuit Best Lap:	2017	Aaron SCHÄFER	1'39.994	132.1 Km/h

The results are provisional until the end of the limit for protest and appeals.

Time limit for protest expires 30' after publication of the results - Time:

DORNA DATA PROCESSING TIMING SERVICE DORNA DATA PROCESSING TIMING SERVICE DORNA DATA PROCESSING TIMING SERVICE DORNA DATA PROCESSING TIMING SERVICE DORNA DATA PROCESSING TIMING SERVICE DORNA DATA PROCESSING TIMING SERVICE DORNA DATA PROCESSING TIMING SERVICE DORNA DATA PROCESSING TIMING SERVICE DORNA DATA PROCESSING TIMING SERVICE DORNA DATA PROCCESSS



3671 m.

GoPro MOTORRAD GRAND PRIX DEUTSCHLAND

Qualifying Nr. 2

Top Speed & Average

Rider	Nation	Motorcycle	Top 5 speeds					Average	Top
81 Guus BOES	NED	KTM	174.5	173.4	173.3	171.9	171.7	173.0	174.5
67 Rick KOOISTRA	NED	KTM	172.4	171.2	171.1	170.4	170.1	171.0	172.4
52 Matyáš KONECŇY	CZE	KTM	172.1	166.6	166.4	166.0	166.0	167.4	172.1
62 Taric VAN DER MERWE	RSA	KTM	171.7	168.6	167.3	167.2	167.1	168.4	171.7
88 Bibi DAMEN	NED	KTM	171.5	171.4	170.2	170.0	169.4	170.5	171.5
65 Vasilis KORONAKIS	GRE	KTM	171.0	168.5	167.7	167.4	167.4	168.4	171.0
4 Max SCHMIDT	GER	KTM	170.4	169.4	168.1	166.7	166.5	168.2	170.4
44 Milan MERCKELBAGH	NED	KTM	170.3	169.7	167.2	167.2	166.7	168.2	170.3
7 Aaron SCHÄFER	GER	KTM	170.1	169.5	168.3	167.3	166.4	168.3	170.1
54 Ádám KAKUSZI	HUN	KTM	169.9	167.1	166.4	165.1	165.0	166.7	169.9
50 Andreas KOFLER	AUT	KTM	169.4	167.2	166.8	165.3	164.9	166.4	169.4
71 Koen MEUFFELS	NED	KTM	168.8	167.1	166.6	166.5	166.5	167.1	168.8
53 Noah LEQUEUX	BEL	KTM	168.5	165.5	165.2	165.1	165.0	165.9	168.5
2 Nick FILLER	GER	KTM	168.4	168.4	167.8	167.7	167.6	167.9	168.4
12 Sarah GÖPFERT	GER	KTM	168.0	166.5	166.3	166.2	165.6	166.4	168.0
56 David KUBÁN	CZE	KTM	167.8	167.1	166.4	165.2	165.1	166.3	167.8
28 Ryan VOS	NED	KTM	167.1	166.3	165.1	162.7	162.6	164.8	167.1
85 Ine KOCKELBERGH	BEL	KTM	167.1	166.9	166.7	166.0	163.9	166.1	167.1
15 Glenn VAN STRAALLEN	NED	KTM	167.0	165.4	165.1	164.4	164.3	165.1	167.0
98 Rien DEN OUDEN	NED	KTM	166.9	163.9	163.6	162.2	161.1	163.5	166.9
11 Dominik BLERSCH	GER	KTM	166.9	165.6	164.9	164.7	164.6	165.3	166.9
57 Alexander SOMOSI	HUN	KTM	166.8	164.5	164.4	163.4	163.1	164.4	166.8
18 Roy VOERMANS	NED	KTM	166.8	166.5	164.6	163.9	163.8	165.1	166.8
22 Dennis VAN MELZEN	NED	KTM	166.6	165.2	164.4	163.6	163.3	164.6	166.6
9 Johann FLAMMANN	GER	KTM	165.6	164.4	163.9	163.0	162.3	163.8	165.6
51 Marvin MAISLINGER	AUT	KTM	165.6	162.6	162.6	161.8	161.0	162.7	165.6
64 Kyriakos LIOUTAS	GRE	KTM	165.2	163.3	160.1	159.3	159.0	161.0	165.2
10 Markus SCHORMAIR	GER	KTM	165.0	163.5	163.3	162.6	162.3	163.3	165.0
3 Justin HÄNSE	GER	KTM	164.6	163.7	163.2	161.4	161.2	162.8	164.6
1 Till benedikt BELCZYKOWSKI	GER	KTM	164.0	163.5	163.0	162.9	162.8	163.2	164.0
74 Jeroen VAN DE VIJFEIJKE	NED	KTM	164.0	163.0	162.8	162.3	162.1	162.8	164.0
6 Marcel BLERSCH	GER	KTM	163.8	163.2	162.8	162.4	161.9	162.8	163.8
58 Patrik CARDA	CZE	KTM	163.8	163.6	163.5	163.1	162.7	163.3	163.8
8 Moritz BENZ	GER	KTM	162.8	161.6	161.0	160.9	160.4	161.3	162.8
60 Alessandro BARTHELD	GER	KTM	162.0	161.8	161.7	161.7	161.6	161.8	162.0
66 Bart MEEKES	NED	KTM	161.9	161.6	161.3	160.7	160.4	161.2	161.9



Results and timing service provided by **TISSOT**

Junior

GoPro MOTORRAD GRAND PRIX DEUTSCHLAND

Qualifying Nr. 2

Best Partial Times

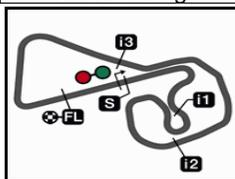
IT Ideal Lap Time, sum of the best partial times

BT Best Lap Time

T1		T2		T3		T4				IT		BT
Pos	Rider	Time	Rider	Time	Rider	Time	Rider	Time	Pos	Rider	IT	BT
1	G.VAN STRAALÉ	23.292	G.VAN STRAALÉ	26.488	M.MERCKELBAG	22.815	M.SCHMIDT	26.286	1	G.VAN STRAA	1'39.591	1'40.033 (2)
2	A.SCHÄFER	23.318	A.SCHÄFER	26.646	M.SCHMIDT	23.038	A.SCHÄFER	26.320	2	A.SCHÄFER	1'39.648	1'39.994 (1)
3	G.BOES	23.321	M.MERCKELBAG	26.730	K.MEUFFELS	23.136	M.MERCKELBAG	26.468	3	M.MERCKELB	1'39.649	1'40.052 (3)
4	V.KORONAKIS	23.464	B.DAMEN	26.835	S.GÖPFERT	23.221	G.VAN STRAALÉ	26.476	4	M.SCHMIDT	1'39.963	1'40.071 (4)
5	M.SCHMIDT	23.526	K.MEUFFELS	26.926	V.KORONAKIS	23.314	G.BOES	26.486	5	G.BOES	1'40.158	1'40.560 (5)
6	B.DAMEN	23.560	G.BOES	26.959	G.VAN STRAALÉ	23.335	B.DAMEN	26.649	6	B.DAMEN	1'40.425	1'40.757 (6)
7	M.MERCKELBAG	23.636	S.GÖPFERT	27.042	A.SCHÄFER	23.364	V.KORONAKIS	26.659	7	V.KORONAKIS	1'40.540	1'41.111 (8)
8	D.KUBÁN	23.711	V.KORONAKIS	27.103	B.DAMEN	23.381	R.KOOISTRA	26.718	8	K.MEUFFELS	1'40.680	1'41.045 (7)
9	K.MEUFFELS	23.774	M.SCHMIDT	27.113	G.BOES	23.392	S.GÖPFERT	26.761	9	S.GÖPFERT	1'41.026	1'41.222 (9)
10	R.KOOISTRA	23.809	N.LEQUEUX	27.120	D.BLERSCH	23.497	T.VAN DER MER	26.769	10	R.KOOISTRA	1'41.548	1'41.934 (11)
11	Á.KAKUSZI	23.840	R.KOOISTRA	27.121	D.VAN MELZEN	23.656	K.MEUFFELS	26.844	11	D.KUBÁN	1'41.559	1'41.916 (10)
12	N.LEQUEUX	23.847	R.VOS	27.154	D.KUBÁN	23.700	J.HÄNSE	26.848	12	N.LEQUEUX	1'41.850	1'42.007 (12)
13	T.VAN DER MER	23.855	T.BELCZYKOWS	27.157	J.FLAMMANN	23.797	N.LEQUEUX	26.891	13	J.HÄNSE	1'41.974	1'42.398 (15)
14	S.GÖPFERT	24.002	D.KUBÁN	27.166	J.HÄNSE	23.832	M.KONECNÝ	26.931	14	T.VAN DER ME	1'41.982	1'42.185 (13)
15	A.SOMOSI	24.067	J.HÄNSE	27.175	N.FILLER	23.879	J.FLAMMANN	26.945	15	D.BLERSCH	1'42.089	1'42.219 (14)
16	D.VAN MELZEN	24.079	T.VAN DER MER	27.190	A.SOMOSI	23.887	D.KUBÁN	26.982	16	D.VAN MELZE	1'42.141	1'42.536 (16)
17	M.KONECNÝ	24.111	D.VAN MELZEN	27.193	R.KOOISTRA	23.900	D.BLERSCH	27.062	17	Á.KAKUSZI	1'42.352	1'43.202 (21)
18	J.HÄNSE	24.119	J.FLAMMANN	27.347	R.VOERMANS	23.946	T.BELCZYKOWS	27.136	18	J.FLAMMANN	1'42.368	1'42.675 (17)
19	R.VOS	24.126	Á.KAKUSZI	27.365	T.BELCZYKOWS	23.985	Á.KAKUSZI	27.137	19	M.KONECNÝ	1'42.495	1'43.397 (22)
20	D.BLERSCH	24.162	D.BLERSCH	27.368	N.LEQUEUX	23.992	R.VOERMANS	27.169	20	T.BELCZYKO	1'42.511	1'42.754 (18)
21	N.FILLER	24.208	A.SOMOSI	27.392	Á.KAKUSZI	24.010	D.VAN MELZEN	27.213	21	R.VOS	1'42.623	1'43.073 (20)
22	T.BELCZYKOWS	24.233	M.KONECNÝ	27.440	M.KONECNÝ	24.013	R.VOS	27.220	22	A.SOMOSI	1'42.884	1'43.802 (24)
23	R.VOERMANS	24.251	R.VOERMANS	27.557	R.VOS	24.123	N.FILLER	27.387	23	R.VOERMANS	1'42.923	1'43.026 (19)
24	J.FLAMMANN	24.279	J.VAN DE VIJFEI	27.817	T.VAN DER MER	24.168	A.SOMOSI	27.538	24	N.FILLER	1'43.308	1'43.709 (23)

These data/results cannot be reproduced, stored and/or transmitted in whole or in part by any manner of electronic, mechanical, photocopying, recording, broadcasting or otherwise now known or herein after developed without the previous express consent by the copyright owner, except for reproduction in daily press and regular printed publications on sale to the public within 60 days of the event related to those data/results and always provided that copyright symbol appears together as follows below.
© DORNA, 2017

Sachsenring

Results and timing service provided by  TISSOT

3671 m.

GoPro MOTORRAD GRAND PRIX DEUTSCHLAND

Qualifying Nr. 2

Best Partial Times

Junior

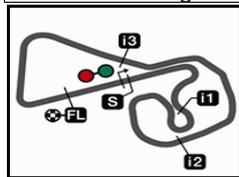
IT Ideal Lap Time, sum of the best partial times*BT* Best Lap Time

<i>T1</i>		<i>T2</i>		<i>T3</i>		<i>T4</i>				<i>IT</i>	<i>BT</i>	
<i>Pos</i>	<i>Rider</i>	<i>Time</i>	<i>Rider</i>	<i>Time</i>	<i>Rider</i>	<i>Time</i>	<i>Rider</i>	<i>Time</i>	<i>Pos</i>	<i>Rider</i>		
25	R.DEN OUDEN	24.309	N.FILLER	27.834	R.DEN OUDEN	24.196	J.VAN DE VIJFEI	27.582	25	R.DEN OUDEN	1'44.258	1'45.900 (26)
26	J.VAN DE VIJFEI	24.572	R.DEN OUDEN	27.959	P.CARDA	24.460	A.KOFLER	27.606	26	J.VAN DE VIJF	1'44.637	1'45.386 (25)
27	P.CARDA	24.633	I.KOCKELBERG	28.200	J.VAN DE VIJFEI	24.666	P.CARDA	27.715	27	P.CARDA	1'45.347	1'45.972 (27)
28	K.LIOUTAS	24.759	P.CARDA	28.539	A.KOFLER	24.943	K.LIOUTAS	27.773	28	K.LIOUTAS	1'46.264	1'46.691 (29)
29	A.KOFLER	24.809	A.BARTHELD	28.545	K.LIOUTAS	25.034	R.DEN OUDEN	27.794	29	A.KOFLER	1'46.297	1'46.620 (28)
30	I.KOCKELBERG	24.836	K.LIOUTAS	28.698	M.SCHORMAIR	25.108	I.KOCKELBERG	28.141	30	I.KOCKELBER	1'46.682	1'47.512 (30)
31	A.BARTHELD	24.875	M.SCHORMAIR	28.931	A.BARTHELD	25.329	A.BARTHELD	28.320	31	A.BARTHELD	1'47.069	1'47.584 (31)
32	M.SCHORMAIR	25.130	A.KOFLER	28.939	I.KOCKELBERG	25.505	M.SCHORMAIR	28.346	32	M.SCHORMAI	1'47.515	1'48.023 (32)
33	B.MEEKES	25.577	M.BLERSCH	29.266	M.BLERSCH	25.545	M.BLERSCH	28.562	33	M.BLERSCH	1'49.013	1'49.283 (33)
34	M.BENZ	25.604	B.MEEKES	29.368	M.BENZ	26.369	B.MEEKES	28.726	34	B.MEEKES	1'50.208	1'50.762 (34)
35	M.BLERSCH	25.640	M.BENZ	29.697	B.MEEKES	26.537	M.BENZ	28.771	35	M.BENZ	1'50.441	1'51.407 (35)
36	M.MAISLINGER	26.550	M.MAISLINGER	30.051	M.MAISLINGER	26.798	M.MAISLINGER	29.773	36	M.MAISLINGE	1'53.172	1'53.942 (36)

Sachsenring

Results and timing service provided by 

Junior



GoPro MOTORRAD GRAND PRIX DEUTSCHLAND

Qualifying Nr. 2

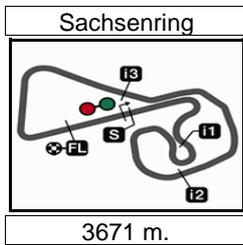
Fastest Laps Sequence

3671 m.

<i>Practice Time</i>	 <i>Rider</i>	<i>Nation</i>	<i>Motorcycle</i>	<i>Time</i>	<i>Km/h</i>	<i>Rider's Lap</i>
3'37.023	53 Noah LEQUEUX	BEL	KTM	1'45.922	124.7	2
3'38.192	81 Guus BOES	NED	KTM	1'44.423	126.5	2
3'38.356	65 Vasililis KORONAKIS	GRE	KTM	1'44.174	126.8	2
3'52.591	3 Justin HÄNSE	GER	KTM	1'44.029	127.0	2
4'11.936	44 Milan MERCKELBAGH	NED	KTM	1'42.363	129.1	2
5'53.151	44 Milan MERCKELBAGH	NED	KTM	1'41.215	130.5	3
12'04.170	15 Glenn VAN STRAALEN	NED	KTM	1'40.895	130.9	6
13'44.859	15 Glenn VAN STRAALEN	NED	KTM	1'40.689	131.2	7
15'25.523	15 Glenn VAN STRAALEN	NED	KTM	1'40.664	131.2	8
PoleP. 15'44.133	4 Max SCHMIDT	GER	KTM	1'40.071	132.0	9
PoleP. 17'05.556	15 Glenn VAN STRAALEN	NED	KTM	1'40.033	132.1	9
PoleP. 29'57.294	7 Aaron SCHÄFER	GER	KTM	1'39.994	132.1	17

DORNA DATA PROCESSING TIMING SERVICE DORNA DATA PROCESSING TIMING SERVICE DORNA DATA PROCESSING TIMING SERVICE DORNA DATA PROCESSING TIMING SERVICE DORNA DATA PROCESSING TIMING SERVICE DORNA DATA PROCESSING TIMING SERVICE DORNA DATA PROCCEESSS

Sachsenring, Friday, June 30, 2017



Results and timing service provided by **TISSOT**

Junior

GoPro MOTORRAD GRAND PRIX DEUTSCHLAND

Qualifying Nr. 2

Chronological Analysis of Performances

* Lap / Sector time cancelled T1 Time from finish line to 1st intermediate T3 Time from 2nd intermed. to 3rd intermed.
P Crossing the finish line in pit lane T2 Time from 1st intermed. to 2nd intermed. T4 Time from 3rd intermediate to finish line

Lap	Lap Time	T1	T2	T3	T4	Speed	Lap	Lap Time	T1	T2	T3	T4	Speed	
1st 7 Aaron SCHÄFER ADAC Württemberg e GER														
		Runs=1		Total laps=17		Full laps=16								
1	2'30.785	57.387	34.760	28.417	30.221		5	1'42.370	23.976	28.031	23.358	27.005	165.7	
2	1'46.786	26.057	29.019	24.520	27.190	162.2	6	1'46.398 P	24.345	28.056	23.544	30.453	164.5	
3	1'43.532	24.689	27.629	24.117	27.097	170.1	7	2'03.230	45.602	27.670	23.313	26.645		
4	1'41.563	23.758	27.245	23.622	26.938	169.5	8	1'41.293	23.892	27.414	23.262	26.725	165.4	
5	1'42.584	24.107	27.661	23.903	26.913	164.5	9	1'40.593	24.012	26.943	23.020	26.618	164.7	
6	1'45.434	25.505	28.217	23.786	27.926	166.1	10	1'40.616	24.217	27.040	22.891	26.468	169.7	
7	1'44.353	25.167	27.739	23.563	27.884	166.4	11	1'41.271	23.696	27.744	23.233	26.598	170.3	
8	1'43.046	23.959	27.772	24.231	27.084	167.3	12	1'41.263	24.030	27.262	23.324	26.647	163.5	
9	1'42.587	24.055	27.432	23.485	27.615	165.2	13	1'41.143	23.978	27.209	23.101	26.855	163.2	
10	1'41.022	23.654	26.914	23.576	26.878	163.4	14	1'40.785	23.857	27.156	23.283	26.489	165.8	
11	1'41.149	23.614	26.992	23.794	26.749	164.6	15	1'40.052	23.859	26.786	22.815	26.592	163.7	
12	1'41.209	23.538	27.183	23.680	26.808	164.9	16	1'40.270	23.728	26.730	22.881	26.931	163.7	
13	1'44.018	23.860	27.958	25.071	27.129	163.5	17	1'41.023	23.950	27.271	23.163	26.639	167.2	
14	1'43.321	23.877	27.403	23.881	28.160	164.8	18	1'42.384	24.942	27.404	23.041	26.997	163.5	
15	1'45.591	27.839	27.241	23.543	26.968	142.3	4th 4 Max SCHMIDT - GER							
16	1'40.320	23.318	26.818	23.445	26.739	168.3			Runs=2		Total laps=17		Full laps=14	
17	1'39.994	23.664	26.646	23.364	26.320	166.1	1	2'03.599	38.188	30.885	26.023	28.503		
2nd 15 Glenn VAN STRAAL - NED														
		Runs=2		Total laps=17		Full laps=14								
1	2'31.759	1'04.901	30.241	26.757	29.860		2	1'45.267	25.310	27.999	24.286	27.672	161.5	
2	1'45.452	25.691	28.444	24.220	27.097	165.1	3	1'43.096	24.486	27.982	23.716	26.912	161.6	
3	1'43.525	24.508	27.928	24.175	26.914	164.4	4	1'43.228	23.840	27.235	25.131	27.022	166.5	
4	1'47.262 P	23.799	27.075	24.031	32.357	164.3	5	1'42.516	23.798	27.397	23.626	27.695	166.7	
5	2'35.277	1'17.311	27.029	23.848	27.089		6	1'42.961	23.925	27.737	24.073	27.226	165.6	
6	1'40.895	23.822	26.707	23.639	26.727	163.5	7	1'42.029	23.781	27.339	23.708	27.201	165.4	
7	1'40.689	23.684	26.686	23.580	26.739	162.3	8	1'41.366	24.197	27.113	23.300	26.756	161.9	
8	1'40.664	23.623	26.730	23.733	26.578	161.7	9	1'40.071	23.526	27.127	23.132	26.286	168.1	
9	1'40.033	23.611	26.569	23.377	26.476	162.5	10	1'52.069 P	24.203	28.231	26.025	33.610	170.4	
10	1'42.395	23.292	26.727	23.525	28.851	165.4	11	3'51.188	2'33.412	27.354	23.659	26.763		
11	1'43.247	25.588	27.285	23.805	26.569	151.1	12	1'42.415	23.793	27.417	23.937	27.268	164.8	
12	1'42.152	23.714	27.018	23.847	27.573	161.5	13	1'40.996	23.622	27.431	23.330	26.613	165.6	
13	1'40.487	23.588	26.860	23.510	26.529	161.2	14	1'42.151	23.880	27.438	24.079	26.754	163.2	
14	1'40.442	23.404	26.620	23.335	27.083	164.3	15	1'41.216	23.831	27.250	23.222	26.913	164.7	
15	1'41.752	23.611	28.017	23.590	26.534	162.0	16	1'41.410	24.268	27.200	23.038	26.904	164.5	
16	1'42.306	24.045	27.237	23.865	27.159	164.0	17	1'40.483	23.534	27.319	23.118	26.512	169.4	
17	1'41.291	23.450	26.488	24.370	26.983	167.0	5th 81 Guus BOES - NED							
		Runs=1		Total laps=18		Full laps=17								
1	1'53.769	30.304	29.444	25.444	28.577		1	1'53.769	30.304	29.444	25.444	28.577		
2	1'44.423	24.177	28.236	24.354	27.656	171.7	2	1'44.423	24.177	28.236	24.354	27.656	171.7	
3	1'44.234	24.089	27.788	24.087	28.270	166.1	3	1'44.234	24.089	27.788	24.087	28.270	166.1	
4	1'43.843	24.093	27.869	24.100	27.781	169.4	4	1'43.843	24.093	27.869	24.100	27.781	169.4	
5	1'45.137	23.797	28.314	25.203	27.823	174.5	5	1'45.137	23.797	28.314	25.203	27.823	174.5	
6	1'44.648	24.675	27.602	24.327	28.044	166.5	6	1'44.648	24.675	27.602	24.327	28.044	166.5	
7	1'42.207	23.632	27.286	24.156	27.133	173.4	7	1'42.207	23.632	27.286	24.156	27.133	173.4	
8	1'42.230	23.460	27.242	24.554	26.974	173.3	8	1'42.230	23.460	27.242	24.554	26.974	173.3	
9	1'41.080	23.499	27.161	23.681	26.739	169.4	9	1'41.080	23.499	27.161	23.681	26.739	169.4	
3rd 44 Milan MERCKELBA Indenhof NED														
		Runs=2		Total laps=18		Full laps=15								
1	2'29.573	1'05.096	30.130	26.483	27.864									
2	1'42.363	24.196	27.543	23.541	27.083	163.5								
3	1'41.215	23.847	27.235	23.349	26.784	166.7								
4	1'41.821	23.636	27.722	23.766	26.697	167.2								
Fastest Lap: Aaron SCHÄFER ADAC Württemberg e GER 1'39.994 23.664 26.646 23.364 26.320														

DORNA DATA PROCESSING TIMING SERVICE DORNA DATA PROCESSING TIMING SERVICE DORNA DATA PROCESSING TIMING SERVICE DORNA DATA PROCESSING TIMING SERVICE DORNA DATA PROCESSING TIMING SERVICE DORNA DATA PROCESSING TIMING SERVICE DORNA DATA PROCESSING TIMING SERVICE DORNA DATA PROCESSES

Qualifying Nr. 2

Junior

Lap	Lap Time	T1	T2	T3	T4	Speed	Lap	Lap Time	T1	T2	T3	T4	Speed
10	1'41.371	23.482	27.336	23.592	26.961	168.9	4	1'43.338	23.789	27.942	24.093	27.514	171.0
11	1'43.156	23.886	28.200	23.836	27.234	168.4	5	1'45.218	23.957	29.029	25.087	27.145	166.4
12	1'41.386	23.480	27.303	23.628	26.975	171.9	6	1'43.597	24.172	28.013	24.212	27.200	165.7
13	1'41.897	23.703	27.380	23.641	27.173	170.7	7	1'43.286	24.798	27.267	24.155	27.066	166.0
14	1'40.650	23.655	26.985	23.397	26.613	168.3	8	1'42.883	23.956	27.242	24.867	26.818	166.5
15	1'40.560	23.419	26.959	23.442	26.740	169.2	9	1'41.111	23.568	27.103	23.436	27.004	167.4
16	1'41.020	23.559	27.110	23.392	26.959	168.8	10	1'41.316	23.464	27.542	23.651	26.659	167.7
17	1'41.558	23.321	27.175	23.794	27.268	171.0	11	1'42.204	23.833	27.650	23.850	26.871	167.4
18	1'40.582	23.336	27.355	23.405	26.486	169.7	12	1'41.823	23.871	27.402	23.632	26.918	164.4

6th 88 Bibi DAMEN Maton Groep b.v. NED
Runs=2 Total laps=17 Full laps=14

1	2'31.459	1'04.058	30.998	26.359	30.044	
2	1'45.993	25.826	28.375	24.364	27.428	165.9
3	1'44.382	25.053	27.605	24.837	26.887	170.0
4	1'42.406	24.368	27.243	23.608	27.187	171.4
5	1'42.428	23.965	27.329	24.092	27.042	168.1
6	1'41.883	24.233	27.199	23.620	26.831	167.7
7	1'42.615	24.074	27.756	23.896	26.889	169.4
8	1'42.759	24.043	27.278	24.248	27.190	165.5
9	1'46.985 P	24.389	27.196	24.200	31.200	163.6
10	2'45.675	1'27.529	27.385	23.962	26.799	
11	1'41.004	23.560	26.867	23.706	26.871	169.0
12	1'42.235	23.989	27.213	23.483	27.550	171.5
13	1'40.757	23.854	26.835	23.381	26.687	170.2
14	1'41.097	23.679	27.166	23.426	26.826	166.9
15	1'40.812	23.842	26.875	23.446	26.649	165.3
16	1'42.040	23.778	27.181	23.969	27.112	167.9
17	1'42.359	24.697	27.091	23.677	26.894	167.1

7th 71 Koen MEUFFELS - NED
Runs=1 Total laps=18 Full laps=17

1	2'30.817	1'05.395	30.010	26.115	29.297	
2	1'46.179	25.576	28.343	24.362	27.898	160.1
3	1'44.606	24.503	28.183	24.750	27.170	163.0
4	1'42.452	24.127	27.470	23.534	27.321	165.5
5	1'43.072	24.458	27.569	23.860	27.185	164.2
6	1'42.026	24.158	27.373	23.566	26.929	167.1
7	1'45.045	24.262	27.666	24.990	28.127	166.6
8	1'42.954	24.028	27.694	23.668	27.564	168.8
9	1'43.698	24.244	27.630	23.944	27.880	163.7
10	1'41.892	24.013	27.296	23.474	27.109	164.4
11	1'42.172	23.979	27.341	23.533	27.319	165.0
12	1'43.041	24.032	27.615	23.982	27.412	163.6
13	1'42.067	24.058	27.112	23.975	26.922	163.3
14	1'41.578	23.774	27.439	23.474	26.891	166.5
15	1'42.713	24.162	27.418	23.870	27.263	161.7
16	1'41.045	23.799	26.926	23.136	27.184	166.5
17	1'41.500	24.119	26.947	23.473	26.961	162.1
18	1'41.550	23.860	27.424	23.422	26.844	165.3

8th 65 Vasililis KORONAKI KTM South East Euro GRE
Runs=1 Total laps=18 Full laps=17

1	1'54.182	30.956	29.971	25.407	27.848	
2	1'44.174	24.539	27.808	24.130	27.697	168.5
3	1'44.151	24.425	27.808	23.868	28.050	164.8

9th 12 Sarah GÖPFERT ADAC Sachsen e.V. GER
Runs=2 Total laps=16 Full laps=13

1	2'34.780	1'09.703	30.667	25.742	28.668	
2	1'46.599	25.295	28.903	24.920	27.481	162.6
3	1'43.832	24.483	28.023	23.664	27.662	165.6
4	1'44.359	24.849	27.875	24.294	27.341	168.0
5	1'42.494	24.286	27.428	23.766	27.014	165.3
6	1'49.011 P	24.002	27.419	24.065	33.525	166.5
7	3'35.942	2'13.545	28.025	25.965	28.407	
8	1'42.242	24.261	27.438	23.549	26.994	164.7
9	1'41.466	24.105	27.095	23.415	26.851	164.6
10	1'44.632	24.665	28.128	24.212	27.627	166.2
11	1'45.653	24.031	27.241	26.863	27.518	164.6
12	1'45.405	24.131	27.599	25.169	28.506	164.6
13	1'42.172	24.199	27.161	23.693	27.119	162.9
14	1'41.258	24.117	27.042	23.338	26.761	163.7
15	1'41.222	24.047	27.069	23.221	26.885	166.3
16	1'42.623	24.300	27.044	23.955	27.324	165.6

10th 56 David KUBÁN - CZE
Runs=1 Total laps=17 Full laps=16

1	2'31.779	1'01.756	32.261	27.015	30.747	
2	1'47.771	26.043	29.083	24.644	28.001	166.4
3	1'44.217	24.527	28.078	24.217	27.395	167.1
4	1'43.775	24.289	27.708	24.291	27.487	163.2
5	1'43.927	24.326	27.570	24.375	27.656	161.6
6	1'43.064	24.104	27.439	24.209	27.312	163.6
7	1'44.119	24.583	27.698	24.348	27.490	165.1
8	1'44.369	24.183	28.167	24.347	27.672	161.5
9	1'43.229	24.586	27.491	24.105	27.047	161.1
10	1'42.958	24.072	27.613	24.291	26.982	162.6
11	1'43.899	24.266	27.974	24.334	27.325	165.2
12	1'41.916	23.711	27.166	24.000	27.039	167.8
13	1'42.177	23.895	27.368	23.719	27.195	161.1
14	1'42.804	24.357	27.287	23.795	27.365	161.4
15	1'42.442	24.302	27.326	23.816	26.998	160.0
16	1'42.039	24.096	27.231	23.700	27.012	161.0
17	1'47.288	24.028	29.535	25.905	27.820	161.2

Fastest Lap: Aaron SCHÄFER ADAC Württemberg e GER **1'39.994** 23.664 26.646 23.364 26.320

DORNA DATA PROCESSING TIMING SERVICE DORNA DATA PROCESSING TIMING SERVICE DORNA DATA PROCESSING TIMING SERVICE DORNA DATA PROCESSING TIMING SERVICE DORNA DATA PROCESSING TIMING SERVICE DORNA DATA PROCESSING TIMING SERVICE DORNA DATA PROCESSES

Qualifying Nr. 2

Junior

Lap	Lap Time	T1	T2	T3	T4	Speed	Lap	Lap Time	T1	T2	T3	T4	Speed
11th 67	Rick KOOISTRA		-	NED			14	1'43.998	24.318	27.496	24.837	27.347	164.2
		Runs=2	Total laps=17	Full laps=14			15	1'44.395	24.343	27.494	24.666	27.892	163.3
1	1'53.495	29.809	29.513	25.742	28.431		16	1'44.119	24.257	27.496	24.782	27.584	162.7
2	1'44.896	25.437	27.945	24.442	27.072	163.6	17	1'43.249	24.170	27.190	24.388	27.501	162.1
3	1'44.678	24.773	27.522	24.393	27.990	167.0	14th 11 Dominik BLERSCH ADAC Württemberg e GER						
4	1'42.943	24.088	27.804	24.158	26.893	171.1		Runs=2	Total laps=16	Full laps=13			
5	1'45.957	24.284	28.650	25.668	27.355	170.1	1	2'31.192	58.525	33.770	28.490	30.407	
6	1'43.815	24.486	27.477	24.652	27.200	171.2	2	1'48.107	26.509	29.127	24.476	27.995	163.9
7	1'42.871	24.194	27.191	24.415	27.071	166.3	3	1'45.697	25.180	28.471	24.011	28.035	163.6
8	2'00.199	38.978	28.595	25.130	27.496	170.4	4	1'44.736	24.637	28.216	24.107	27.776	164.6
9	1'48.030 P	24.717	27.649	25.727	29.937	163.3	5	1'44.163	24.553	27.817	23.958	27.835	164.7
10	2'59.872	1'39.486	29.062	24.249	27.075		6	1'43.789	24.457	28.030	23.862	27.440	164.0
11	1'41.934	23.809	27.121	23.984	27.020	172.4	7	1'44.687	24.506	28.014	24.535	27.632	162.9
12	1'42.020	24.186	27.216	23.900	26.718	166.5	8	1'43.959	24.590	27.975	23.968	27.426	162.6
13	1'43.152	24.326	27.788	24.071	26.967	167.3	9	1'43.303	24.707	27.740	23.794	27.062	161.3
14	1'43.440	24.445	27.165	24.144	27.686	161.4	10	1'44.843	24.643	28.484	23.948	27.768	165.6
15	1'44.724	24.605	27.592	25.068	27.459	161.2	11	1'53.108 P	25.051	28.985	24.880	34.192	162.0
16	1'43.372	24.578	27.269	24.295	27.230	162.8	12	3'02.973	1'41.527	29.136	24.548	27.762	
17	1'42.944	24.413	27.568	24.081	26.882	163.2	13	1'43.643	24.221	27.780	24.264	27.378	164.9
12th 53 Noah LEQUEUX MOTOSMICH RACIN BEL							14	1'42.563	24.163	27.431	23.798	27.171	166.9
		Runs=1	Total laps=18	Full laps=17			15	1'42.219	24.162	27.368	23.497	27.192	162.9
1	1'51.101	28.449	29.049	25.411	28.192		16	1'43.517	24.332	27.912	23.907	27.366	163.3
2	1'45.922	24.345	28.623	25.064	27.890	161.2	15th 3 Justin HÄNSE ADAC Hessen-Thürin GER						
3	1'45.763	24.241	28.048	24.731	28.743	162.0		Runs=1	Total laps=18	Full laps=17			
4	1'43.697	24.101	28.318	24.159	27.119	165.0	1	2'08.562	45.609	29.053	25.581	28.319	
5	1'45.329	24.015	28.606	25.356	27.352	168.5	2	1'44.029	24.800	27.666	24.003	27.560	161.2
6	1'43.062	24.009	27.517	24.444	27.092	165.2	3	1'43.539	24.407	27.426	24.249	27.457	163.2
7	1'43.620	23.847	27.378	24.954	27.441	165.5	4	1'42.675	24.170	27.238	23.877	27.390	163.7
8	1'43.192	24.044	27.120	24.735	27.293	165.1	5	1'43.292	24.119	27.272	24.266	27.635	164.6
9	1'42.007	23.973	27.151	23.992	26.891	164.8	6	1'45.570	24.204	28.699	24.758	27.909	161.4
10	2'04.416	45.357	27.794	24.159	27.106	163.0	7	1'43.754	24.611	27.290	24.163	27.690	160.1
11	1'43.470	24.753	27.283	24.208	27.226	160.4	8	1'43.327	24.369	27.349	24.174	27.435	160.4
12	1'43.127	24.165	27.468	24.345	27.149	163.1	9	1'43.295	24.421	27.330	24.158	27.386	160.8
13	1'43.488	24.209	27.521	24.712	27.046	161.7	10	1'44.435	24.544	27.437	25.098	27.356	159.5
14	1'42.697	23.924	27.234	24.476	27.063	162.5	11	1'42.798	24.236	27.259	23.832	27.471	160.3
15	1'43.541	24.124	27.525	24.605	27.287	162.8	12	1'43.441	24.528	27.412	24.108	27.393	160.0
16	1'42.743	23.943	27.333	24.379	27.088	162.7	13	1'42.893	24.246	27.195	24.054	27.398	159.6
17	1'42.750	23.950	27.399	24.240	27.161	163.5	14	1'44.250	24.441	27.369	24.415	28.025	160.9
18	1'43.089	24.182	27.259	24.434	27.214	162.7	15	1'43.284	24.328	27.246	24.359	27.351	159.5
13th 62 Taric VAN DER ME RSA							16	1'43.469	24.263	27.354	24.353	27.499	160.7
		Runs=1	Total laps=17	Full laps=16			17	1'43.045	24.489	27.385	23.933	27.238	159.0
1	2'34.843	1'09.930	30.663	25.700	28.550		18	1'42.398	24.166	27.175	24.209	26.848	160.8
2	1'47.302	24.747	29.177	25.846	27.532	165.8	16th 22 Dennis VAN MELZE WvM-Design.com NED						
3	1'43.405	24.046	27.910	24.339	27.110	167.3		Runs=1	Total laps=17	Full laps=16			
4	1'46.808	25.331	29.143	24.839	27.495	171.7	1	2'20.895	51.373	32.433	27.030	30.059	
5	1'44.108	24.140	27.660	24.573	27.735	165.1	2	1'50.577	25.853	30.156	25.670	28.898	159.3
6	1'43.336	24.095	27.349	24.551	27.341	164.9	3	1'47.143	25.280	28.708	24.870	28.285	158.0
7	1'43.429	24.368	27.219	24.386	27.456	163.6	4	1'45.857	24.734	28.075	24.872	28.176	160.6
8	1'43.313	23.989	27.823	24.279	27.222	165.4	5	1'44.618	24.559	27.943	24.367	27.749	163.6
9	1'42.185	23.855	27.275	24.286	26.769	167.1	6	1'45.161	24.489	27.847	24.775	28.050	162.0
10	1'43.855	24.961	27.440	24.168	27.286	168.6	7	1'44.590	24.587	27.802	24.453	27.748	159.6
11	1'44.143	24.154	27.880	24.630	27.479	165.1	8	1'44.365	24.336	28.111	24.177	27.741	164.4
12	1'47.725	24.326	29.224	26.576	27.599	167.2	9	1'43.316	24.193	27.529	24.200	27.394	165.2
13	1'43.574	24.410	27.460	24.458	27.246	162.6							
Fastest Lap: Aaron SCHÄFER							ADAC Württemberg e GER		1'39.994	23.664	26.646	23.364	26.320

DORNA DATA PROCESSING TIMING SERVICE DORNA DATA PROCESSING TIMING SERVICE DORNA DATA PROCESSING TIMING SERVICE DORNA DATA PROCESSING TIMING SERVICE DORNA DATA PROCESSING TIMING SERVICE DORNA DATA PROCESSING TIMING SERVICE DORNA DATA PROCCESSS

Qualifying Nr. 2

Junior

Lap	Lap Time	T1	T2	T3	T4	Speed	Lap	Lap Time	T1	T2	T3	T4	Speed
10	1'43.677	24.348	27.546	24.357	27.426	163.3	7	1'44.486	24.620	27.865	24.313	27.688	163.9
11	1'43.425	24.079	27.544	24.343	27.459	162.7	8	1'47.074	24.576	29.335	25.400	27.763	164.6
12	1'45.466	24.330	27.868	25.475	27.793	166.6	9	1'45.159	24.801	28.349	24.498	27.511	162.9
13	1'42.563	24.301	27.275	23.656	27.331	158.7	10	1'44.444	24.695	27.722	24.235	27.792	162.2
14	1'42.536	24.263	27.399	23.661	27.213	161.3	11	1'44.393	24.647	28.080	24.415	27.251	162.5
15	1'46.909	24.835	27.845	26.543	27.686	158.7	12	1'47.757 P	24.652	27.994	24.372	30.739	162.2
16	1'42.578	24.186	27.193	23.860	27.339	160.6	13	2'47.685	1'27.565	28.210	24.491	27.419	
17	1'43.796	24.384	27.723	24.274	27.415	161.9	14	1'44.116	24.581	28.064	24.234	27.237	162.6

17th 9 Johann FLAMMAN ADAC Niedersachsen GER
Runs=2 Total laps=17 Full laps=14

1	2'09.713	45.950	30.236	25.323	28.204	
2	1'46.046	25.136	28.396	24.662	27.852	163.0
3	1'44.257	24.841	27.837	24.075	27.504	160.0
4	1'44.343	24.598	28.073	24.208	27.464	162.3
5	1'54.703	24.612	27.877	31.433	30.781	161.3
6	1'44.670	24.468	27.962	24.162	28.078	165.6
7	1'44.868	24.756	28.161	24.262	27.689	159.9
8	1'47.994	25.722	29.217	24.667	28.388	159.8
9	1'50.341	25.377	31.277	26.318	27.369	159.5
10	1'48.032 P	24.307	27.547	24.559	31.619	164.4
11	2'54.969	1'34.961	28.241	24.344	27.423	
12	1'43.612	24.786	27.444	24.147	27.235	159.6
13	1'42.675	24.586	27.347	23.797	26.945	161.0
14	1'43.382	24.279	27.681	23.883	27.539	163.9
15	1'44.419	24.727	27.729	24.381	27.582	161.0
16	1'47.523	24.859	30.228	24.240	28.196	157.2
17	1'48.633	29.280	27.935	23.980	27.438	152.4

18th 1 Till benedikt BELCZ AMC Albgau Ettlingen GER
Runs=2 Total laps=16 Full laps=13

1	3'00.727	1'25.791	34.324	29.296	31.316	
2	1'51.175	26.504	29.962	25.888	28.821	162.8
3	1'48.679	25.026	28.579	26.191	28.883	164.0
4	1'45.012	24.583	28.144	24.745	27.540	163.5
5	1'44.858	24.580	27.783	24.752	27.743	162.8
6	1'43.954	24.374	27.371	24.556	27.653	162.5
7	1'51.098 P	24.478	27.265	25.646	33.709	161.1
8	3'01.557	1'41.457	28.051	24.468	27.581	
9	1'44.845	24.573	27.251	24.672	28.349	160.8
10	1'42.754	24.247	27.386	23.985	27.136	162.6
11	1'43.081	24.416	27.157	24.189	27.319	162.0
12	1'43.645	24.522	27.435	24.300	27.388	161.8
13	1'47.052	24.577	28.691	26.267	27.517	163.0
14	1'45.052	24.388	27.232	25.494	27.938	161.4
15	1'44.332	24.233	27.262	25.118	27.719	162.9
16	1'43.521	24.480	27.323	24.398	27.320	160.1

19th 18 Roy VOERMANS - NED
Runs=2 Total laps=16 Full laps=13

1	2'57.473	1'28.216	32.390	28.273	28.594	
2	1'47.345	25.089	29.138	24.964	28.154	162.6
3	1'46.161	25.094	28.224	24.901	27.942	162.4
4	1'45.870	24.865	28.351	24.823	27.831	162.8
5	1'45.195	24.821	28.129	24.720	27.525	163.6
6	1'44.816	24.657	28.165	24.555	27.439	163.8

20th 28 Ryan VOS Vos-oss Motoren NED
Runs=1 Total laps=17 Full laps=16

1	2'18.118	51.576	31.280	26.518	28.744	
2	1'48.309	26.255	28.747	25.468	27.839	161.1
3	1'46.868	24.744	28.736	25.332	28.056	166.3
4	1'44.331	24.701	27.733	24.436	27.461	160.4
5	1'45.125	24.480	27.777	24.999	27.869	162.6
6	1'45.379	24.863	27.615	24.500	28.401	160.6
7	1'45.686	24.725	27.751	25.582	27.628	162.3
8	1'44.642	25.044	27.835	24.503	27.260	161.5
9	1'45.265	24.854	28.485	24.311	27.615	162.0
10	1'44.909	24.772	27.556	24.925	27.656	158.5
11	1'44.763	24.433	28.280	24.539	27.511	165.1
12	1'46.022	24.379	27.905	25.768	27.970	167.1
13	1'43.073	24.389	27.341	24.123	27.220	161.7
14	1'43.108	24.126	27.154	24.568	27.260	162.7
15	1'43.560	24.324	27.320	24.433	27.483	160.9
16	1'44.060	24.278	27.480	24.676	27.626	160.4
17	1'44.669	24.580	27.921	24.571	27.597	160.9

21st 54 Ádám KAKUSZI 220 Volt H-Moto Tea HUN
Runs=2 Total laps=16 Full laps=13

1	2'04.617	36.850	31.098	27.177	29.492	
2	1'46.889	24.854	28.349	25.265	28.421	163.4
3	1'45.168	24.404	28.430	24.761	27.573	165.0
4	1'44.380	24.410	27.952	24.586	27.432	169.9
5	1'50.187	24.318	30.047	27.034	28.788	167.1
6	1'45.619	24.537	27.990	24.981	28.111	162.8
7	1'48.044	24.276	27.798	26.996	28.974	164.0
8	1'45.923	24.469	28.236	25.162	28.056	162.8
9	1'53.985 P	24.637	29.365	26.476	33.507	162.8
10	3'32.543	2'11.576	28.122	24.605	28.240	
11	1'47.520	24.047	29.092	26.501	27.880	166.4
12	1'44.859	24.301	28.047	24.696	27.815	163.8
13	1'44.471	24.354	27.784	24.419	27.914	164.7
14	1'43.541	24.208	27.683	24.235	27.415	164.7
15	1'43.202	23.840	27.365	24.565	27.432	164.9
16	1'43.258	24.628	27.483	24.010	27.137	165.1

22nd 52 Matyás KONECNY MK racing team CZE
Runs=2 Total laps=16 Full laps=14

1	2'37.124 P	1'06.691	29.761	26.838	33.834	
2	3'51.535	2'29.579	29.117	25.385	27.454	
3	1'46.187	24.983	28.530	25.047	27.627	163.9
4	1'46.416	25.598	28.401	24.720	27.697	164.2

Fastest Lap: Aaron SCHÄFER ADAC Württemberg e GER **1'39.994** 23.664 26.646 23.364 26.320

DORNA DATA PROCESSING TIMING SERVICE DORNA DATA PROCESSING TIMING SERVICE DORNA DATA PROCESSING TIMING SERVICE DORNA DATA PROCESSING TIMING SERVICE DORNA DATA PROCESSING TIMING SERVICE DORNA DATA PROCESSING TIMING SERVICE DORNA DATA PROCESSESS

Qualifying Nr. 2

Junior

Lap	Lap Time	T1	T2	T3	T4	Speed	Lap	Lap Time	T1	T2	T3	T4	Speed
5	1'45.023	24.709	28.270	24.746	27.298	164.7	3	1'48.188	25.418	28.847	25.315	28.608	159.5
6	1'44.342	24.353	28.037	24.726	27.226	165.7	4	1'45.935	25.056	28.316	24.981	27.582	162.8
7	1'48.303	24.341	31.497	25.187	27.278	165.9	5	1'49.003	24.755	28.841	25.943	29.464	163.0
8	1'46.541	25.068	29.028	24.928	27.517	166.4	6	1'47.074	25.129	28.228	25.374	28.343	159.7
9	1'43.591	24.521	27.440	24.519	27.111	162.8	7	1'47.079	24.970	28.496	25.257	28.356	160.7
10	1'43.493	24.370	28.018	24.174	26.931	166.0	8	1'50.969	25.238	29.827	26.808	29.096	159.9
11	1'43.397	24.237	27.588	24.429	27.143	166.6	9	1'46.937	25.424	28.178	24.936	28.399	161.0
12	1'44.075	24.111	28.025	24.523	27.416	165.1	10	1'46.716	25.583	28.139	24.952	28.042	160.3
13	1'43.613	24.287	27.867	24.414	27.045	165.5	11	1'46.517	24.572	28.197	25.010	28.738	164.0
14	1'47.794	27.949	28.229	24.455	27.161	165.0	12	1'48.718	24.839	28.635	26.810	28.434	161.0
15	1'43.675	24.291	27.626	24.013	27.745	166.0	13	1'51.477	26.727	29.796	26.299	28.655	161.9
16	1'47.305	24.844	29.543	25.266	27.652	172.1	14	1'47.849	25.639	28.087	25.907	28.216	162.3
15	1'46.207	24.888	28.104	24.809	28.406	158.6	15	1'46.207	24.888	28.104	24.809	28.406	158.6
16	1'46.714	25.031	28.230	25.207	28.246	158.3	16	1'46.714	25.031	28.230	25.207	28.246	158.3
17	1'45.386	24.782	27.817	24.666	28.121	162.1	17	1'45.386	24.782	27.817	24.666	28.121	162.1

23rd 2 Nick FILLER ADAC Hessen-Thürin GER
Runs=1 Total laps=17 Full laps=16

1	2'18.977	52.522	31.395	26.427	28.633	
2	1'47.307	25.722	28.796	24.755	28.034	166.0
3	1'45.494	24.561	28.468	24.633	27.832	164.8
4	1'44.499	24.511	28.191	24.403	27.394	167.6
5	1'45.128	24.499	28.043	24.787	27.799	167.8
6	1'45.411	24.667	28.162	24.087	28.495	167.6
7	1'47.124	25.056	28.457	25.566	28.045	167.7
8	1'44.571	24.707	27.909	24.262	27.693	166.3
9	1'45.968	24.946	29.261	24.363	27.398	168.4
10	1'43.933	24.429	27.930	24.176	27.398	168.4
11	1'44.602	24.416	28.110	24.637	27.439	165.8
12	1'43.792	24.586	27.940	23.879	27.387	166.3
13	1'43.709	24.284	27.834	24.118	27.473	166.3
14	1'43.889	24.208	28.138	23.972	27.571	166.2
15	1'44.997	24.388	27.992	24.503	28.114	166.0
16	1'44.518	24.578	28.143	24.132	27.665	163.9
17	1'44.146	24.558	27.912	24.042	27.634	167.3

24th 57 Alexander SOMOSI - HUN
Runs=2 Total laps=16 Full laps=13

1	2'06.835	38.634	30.127	28.971	29.103	
2	1'44.784	24.628	27.655	24.275	28.226	160.4
3	1'44.466	24.530	27.809	24.553	27.574	166.8
4	1'43.807	24.464	27.603	24.202	27.538	162.0
5	2'04.652	26.784	36.265	31.186	30.417	163.4
6	1'43.935	24.472	27.590	24.099	27.774	161.4
7	1'47.419	24.682	27.765	25.469	29.503	164.4
8	1'48.331	24.448	27.392	23.887	32.604	164.5
9	3'42.334	2'21.667	28.087	24.888	27.692	
10	1'45.067	24.473	27.932	24.458	28.204	160.4
11	1'44.293	24.466	27.534	24.436	27.857	159.2
12	1'44.684	24.718	27.841	24.371	27.754	160.6
13	1'45.700	24.448	28.007	25.016	28.229	161.2
14	1'45.539	24.714	27.825	24.737	28.263	163.1
15	1'43.935	24.067	27.603	24.438	27.827	162.0
16	1'43.802	24.334	27.394	24.199	27.875	158.8

25th 74 Jeroen VAN DE VIJ JVV-Engineering NED
Runs=1 Total laps=17 Full laps=16

1	1'59.902	33.472	31.155	26.583	28.692	
2	1'48.996	25.365	29.286	25.899	28.446	161.3

26th 98 Rien DEN OUDEN RDO Racing NED
Runs=2 Total laps=7 Full laps=3

1	2'51.985	1'25.761	30.558	26.932	28.734	
2	1'46.318	24.841	28.822	24.757	27.898	161.1
3	1'45.900	24.616	28.568	24.796	27.920	162.2
4	1'46.069	24.382	29.231	24.662	27.794	163.9
5	1'49.006	24.309	28.456	24.770	31.471	163.6
6	2'56.994	1'36.487	28.361	24.196	27.950	
7	1'55.161	24.606	27.959	24.241	38.355	166.9

27th 58 Patrik CARDA Brno Circuit JRT CZE
Runs=3 Total laps=16 Full laps=11

1	2'09.381	42.225	31.750	26.525	28.881	
2	1'47.243	25.175	28.622	25.351	28.095	162.5
3	1'46.719	24.809	28.845	24.912	28.153	163.1
4	1'47.218	24.871	29.176	24.888	28.283	163.5
5	1'48.315	24.977	28.797	26.199	28.342	161.8
6	1'47.728	25.216	28.543	25.051	28.918	162.7
7	1'48.929	25.000	28.654	25.718	29.557	159.0
8	1'54.279	24.633	28.606	26.625	34.415	163.6
9	2'53.897	1'30.408	29.497	25.825	28.167	
10	1'46.939	24.926	28.653	24.905	28.455	160.2
11	1'47.982	24.905	29.502	25.183	28.392	160.2
12	1'52.915	27.036	31.716	25.497	28.666	159.1
13	1'51.493	24.794	29.009	25.232	32.458	161.2
14	2'30.895	1'09.162	28.920	24.710	28.103	
15	1'45.972	24.710	28.878	24.460	27.924	162.4
16	1'45.985	24.689	28.539	25.042	27.715	163.8

28th 50 Andreas KOFLER MSV-Schwanenstadt AUT
Runs=2 Total laps=16 Full laps=13

1	2'32.195	1'01.027	34.010	27.871	29.287	
2	1'51.183	25.984	30.030	26.431	28.738	166.8
3	1'50.389	25.603	30.504	25.803	28.479	164.9
4	1'49.899	25.516	30.138	25.884	28.361	164.9
5	1'49.915	25.412	30.055	25.912	28.536	163.3
6	1'48.587	25.325	29.748	25.350	28.164	164.0
7	1'48.394	25.218	29.656	25.409	28.111	163.1
8	1'48.305	25.106	29.482	25.498	28.219	164.8
9	1'47.526	24.901	29.179	25.255	28.191	165.3

Fastest Lap: Aaron SCHÄFER ADAC Württemberg e GER **1'39.994** 23.664 26.646 23.364 26.320

DORNA DATA PROCESSING TIMING SERVICE DORNA DATA PROCESSING TIMING SERVICE DORNA DATA PROCESSING TIMING SERVICE DORNA DATA PROCESSING TIMING SERVICE DORNA DATA PROCESSING TIMING SERVICE DORNA DATA PROCESSING TIMING SERVICE DORNA DATA PROCESSING TIMING SERVICE DORNA DATA PROCESSESS

Qualifying Nr. 2

Junior

Lap	Lap Time	T1	T2	T3	T4	Speed	Lap	Lap Time	T1	T2	T3	T4	Speed
10	1'46.620	24.944	28.939	24.943	27.794	167.2	7	1'47.979	25.086	28.918	25.329	28.646	157.2
11	1'52.021 P	25.783	29.522	25.834	30.882	163.8	8	1'48.789	25.452	28.996	26.021	28.320	161.6
12	3'07.840	1'43.769	30.117	25.711	28.243		9	1'55.113 P	25.219	28.545	26.631	34.718	159.2
13	1'47.199	24.831	29.261	25.250	27.857	163.8	10	2'39.783	1'13.716	29.179	28.454	28.434	
14	1'47.780	25.009	29.430	25.340	28.001	163.1	11	1'50.774	25.268	29.338	27.312	28.856	158.6
15	1'46.955	25.025	29.028	25.011	27.891	163.4	12	1'50.577	26.058	29.351	26.548	28.620	160.8
16	1'46.878	24.809	29.393	25.070	27.606	169.4	13	1'48.915	25.262	28.677	26.323	28.653	161.7
29th 64 Kyriakos LIOUTAS KTM South East Euro GRE Runs=1 Total laps=17 Full laps=16							32nd 10 Markus SCHORMAI - GER Runs=2 Total laps=15 Full laps=12						
1	2'13.085	44.126	32.230	27.248	29.481		1	2'59.725	1'26.269	34.242	28.922	30.292	
2	1'51.406	25.960	30.191	26.458	28.797	157.1	2	1'50.346	26.349	29.901	25.438	28.658	161.9
3	1'49.178	25.702	29.602	25.397	28.477	156.6	3	1'50.776	25.953	29.385	26.077	29.361	162.6
4	1'47.352	24.799	29.016	25.349	28.188	165.2	4	2'10.056	44.106	31.236	25.911	28.803	165.0
5	1'46.691	25.132	28.752	25.034	27.773	159.0	5	1'51.202	26.784	29.872	25.650	28.896	161.3
6	1'47.844	24.759	28.698	26.130	28.257	163.3	6	1'50.415	25.167	29.611	26.816	28.821	163.3
7	1'49.193	25.189	29.258	25.558	29.188	160.1	7	2'38.380 P	25.949	29.509	1'09.154	33.768	161.7
8	1'48.639	25.464	29.132	25.606	28.437	158.3	8	3'07.800	1'42.397	31.461	25.484	28.458	
9	1'49.087	25.392	29.745	25.697	28.253	156.5	9	1'48.252	25.760	28.931	25.108	28.453	161.5
10	1'49.232	25.209	29.421	26.301	28.301	158.4	10	1'48.023	25.130	29.107	25.440	28.346	162.2
11	1'49.076	25.119	29.347	25.918	28.692	159.0	11	1'49.325	25.410	29.227	25.367	29.321	160.9
12	1'55.699	25.567	30.246	30.637	29.249	157.8	12	1'49.917	26.954	28.939	25.646	28.378	151.3
13	1'49.984	25.425	29.607	26.125	28.827	158.4	13	1'49.982	26.735	29.035	25.602	28.610	161.6
14	1'49.180	25.694	29.742	25.675	28.069	156.0	14	1'49.135	25.498	29.676	25.530	28.431	163.5
15	1'49.359	25.398	29.829	25.835	28.297	159.3	15	1'50.392	26.137	29.908	25.276	29.071	162.3
16	1'51.475	25.660	30.215	26.461	29.139	158.3	33rd 6 Marcel BLERSCH ADAC Württemberg e GER Runs=1 Total laps=16 Full laps=15						
17	1'51.410	25.938	30.103	26.553	28.816	156.1	1	2'56.489	1'19.621	35.126	30.600	31.142	
30th 85 Ine KOCKELBERG De Fred BEL Runs=1 Total laps=17 Full laps=16							2	1'52.251	26.611	30.215	26.096	29.329	161.4
1	2'22.190	53.432	31.167	27.597	29.994		3	1'51.717	26.281	30.054	26.312	29.070	162.4
2	1'51.891	25.742	29.831	27.174	29.144	163.9	4	1'50.510	26.177	29.560	25.887	28.886	162.8
3	1'51.034	25.600	29.791	26.653	28.990	162.7	5	1'50.769	26.042	29.777	25.924	29.026	160.9
4	1'51.070	25.668	29.151	26.798	29.453	167.1	6	1'51.704	27.127	29.606	25.886	29.085	161.9
5	1'51.292	25.602	29.332	26.856	29.502	163.2	7	1'50.429	26.009	29.266	25.943	29.211	159.7
6	1'51.038	25.366	29.599	26.572	29.501	162.4	8	1'49.283	25.727	29.330	25.545	28.681	163.2
7	1'49.913	25.409	28.949	26.440	29.115	160.4	9	1'52.767	26.646	29.272	25.867	30.982	160.3
8	1'48.970	25.341	28.728	26.074	28.827	163.1	10	1'53.178	27.542	31.139	25.592	28.905	153.5
9	1'48.256	25.214	28.520	26.056	28.466	161.3	11	1'50.652	25.640	29.999	25.835	29.178	161.6
10	1'47.512	24.836	28.344	25.518	28.814	166.0	12	2'06.575	25.767	45.782	26.464	28.562	161.4
11	1'48.320	25.144	28.200	26.256	28.720	166.9	13	1'55.094	26.927	29.697	29.869	28.601	159.7
12	1'48.139	25.043	28.854	25.717	28.525	162.1	14	1'51.176	25.889	29.649	26.497	29.141	163.8
13	1'47.526	25.178	28.702	25.505	28.141	166.7	15	1'50.296	25.799	29.579	25.975	28.943	160.6
14	1'48.185	25.181	28.527	25.733	28.744	163.2	16	1'50.577	26.272	29.632	25.707	28.966	160.4
15	1'48.407	25.180	28.762	25.759	28.706	162.1	31st 60 Alessandro BARTH - GER Runs=2 Total laps=16 Full laps=13						
16	1'48.845	25.242	28.783	25.898	28.922	162.0	1	2'33.106	1'01.817	33.001	27.872	30.416	
17	1'47.655	25.006	28.471	25.584	28.594	161.3	2	1'50.823	26.253	29.332	26.434	28.804	155.8
33rd 6 Bart MEEKES - NED Runs=2 Total laps=12 Full laps=8							3	1'50.687	25.442	30.338	26.104	28.803	162.0
1	2'33.106	1'01.817	33.001	27.872	30.416		4	1'50.081	25.334	29.760	26.064	28.923	161.8
2	1'50.823	26.253	29.332	26.434	28.804	155.8	5	1'50.018	25.449	29.294	26.449	28.826	159.7
3	1'50.687	25.442	30.338	26.104	28.803	162.0	6	1'49.234	25.302	29.029	26.038	28.865	161.3
4	1'50.081	25.334	29.760	26.064	28.923	161.8	34th 66 Bart MEEKES - NED Runs=2 Total laps=12 Full laps=8						
5	1'50.018	25.449	29.294	26.449	28.826	159.7	1	2'57.720	1'16.205	35.345	32.792	33.378	
6	1'49.234	25.302	29.029	26.038	28.865	161.3	2	2'03.876	28.886	32.848	30.578	31.564	157.4
Fastest Lap: Aaron SCHÄFER ADAC Württemberg e GER 1'39.994 23.664 26.646 23.364 26.320							3	1'59.918	27.930	31.885	29.251	30.852	157.8
<small>DORNA DATA PROCESSING TIMING SERVICE DORNA DATA PROCESSING TIMING SERVICE DORNA DATA PROCESSING TIMING SERVICE DORNA DATA PROCESSING TIMING SERVICE DORNA DATA PROCESSING TIMING SERVICE DORNA DATA PROCESSING TIMING SERVICE DORNA DATA PROCESSING TIMING SERVICE DORNA DATA PROCCESSS</small>							4	1'56.986	27.622	31.164	28.358	29.842	161.3
							5	1'53.572	26.385	30.036	27.435	29.716	160.4
							6	1'53.491	26.262	29.923	27.578	29.728	158.7

Qualifying Nr. 2

Junior

Lap	Lap Time	T1	T2	T3	T4	Speed
7	1'51.635	25.577	29.810	27.052	29.196	160.7
8	1'50.762	26.006	29.376	26.654	28.726	158.4
9	1'51.416	26.110	29.544	26.686	29.076	161.6
10	1'56.516 P	25.827	29.368	26.741	34.580	161.9
11	2'49.665	1'22.823	29.835	27.659	29.348	
12	1'55.883 P	26.264	29.988	26.537	33.094	159.4

35th **8** **Moritz BENZ** - GER
 Runs=2 Total laps=14 Full laps=10

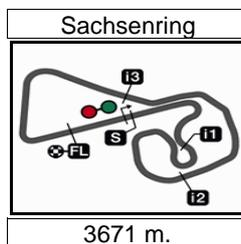
1	3'05.709	1'32.576	33.300	28.371	31.462	
2	1'56.843	27.572	31.313	27.975	29.983	157.0
3	1'57.472	27.370	31.765	28.303	30.034	159.8
4	1'54.636	27.335	30.525	27.438	29.338	160.9
5	1'53.662	26.604	30.252	27.056	29.750	160.4
6	2'05.701 P	26.862	31.075	27.847	39.917	160.3
7	3'13.611	1'46.453	30.362	27.316	29.480	
8	1'54.963	26.868	30.802	27.452	29.841	158.5
9	1'51.820	26.121	29.697	27.231	28.771	160.0
10	1'51.407	25.604	29.777	26.970	29.056	162.8
11	1'52.530	26.425	30.022	26.410	29.673	161.0
12	1'52.374	26.095	30.102	27.343	28.834	161.6
13	1'52.360	25.966	29.982	26.369	30.043	160.1
14	2'01.515 P	26.351	30.086	27.012	38.066	160.1

36th **51** **Marvin MAISLINGE** - AUT
 Runs=1 Total laps=13 Full laps=11

1	3'26.713	1'54.088	32.809	29.090	30.726	
2	1'56.615	27.227	31.072	27.755	30.561	157.7
3	1'54.633	26.550	30.851	27.443	29.789	165.6
4	1'54.807	26.626	30.697	27.057	30.427	162.6
5	1'55.354	26.719	30.597	27.201	30.837	162.6
6	1'56.212	27.601	30.831	27.376	30.404	161.8
7	1'54.930	27.158	30.680	27.192	29.900	161.0
8	1'55.747	28.195	30.521	26.798	30.233	159.8
9	1'53.942	26.713	30.385	26.963	29.881	157.7
10	1'55.474	27.034	30.051	27.544	30.845	159.9
11	1'54.361	26.787	30.485	27.316	29.773	155.4
12	1'57.312	27.158	30.921	28.486	30.747	156.7
13	2'00.902 P	27.037	30.712	27.142	36.011	157.2

Fastest Lap: Aaron SCHÄFER ADAC Württemberg e GER **1'39.994** 23.664 26.646 23.364 26.320

DORNA DATA PROCESSING TIMING SERVICE DORNA DATA PROCESSING TIMING SERVICE DORNA DATA PROCESSING TIMING SERVICE DORNA DATA PROCESSING TIMING SERVICE DORNA DATA PROCESSING TIMING SERVICE DORNA DATA PROCESSING TIMING SERVICE DORNA DATA PROCESSING TIMING SERVICE DORNA DATA PROCESSING TIMING SERVICE DORNA DATA PROCCESSS



Results and timing service provided by **TISSOT**

Junior

GoPro MOTORRAD GRAND PRIX DEUTSCHLAND

Official Practice Times

	<i>Rider</i>	<i>Nation Team</i>	<i>Motorcycle</i>	<i>QP1</i>	<i>QP2</i>	<i>Gap</i>	<i>QP2-QP1</i>
1	7 A.SCHÄFER	GER ADAC Württemberg e.V.	KTM	1'41.914 13	1'39.994 17		-1.920
2	15 G.VAN STRAALEN	NED -	KTM	1'40.341 15	1'40.033 9	0.039 0.039	-0.308
3	44 M.MERCKELBAGH	NED Indenhof	KTM	1'41.255 11	1'40.052 15	0.058 0.019	-1.203
4	4 M.SCHMIDT	GER -	KTM	1'42.073 14	1'40.071 9	0.077 0.019	-2.002
5	81 G.BOES	NED -	KTM	1'41.516 16	1'40.560 15	0.566 0.489	-0.956
6	88 B.DAMEN	NED Maton Groep b.v.	KTM	1'42.031 17	1'40.757 13	0.763 0.197	-1.274
7	71 K.MEUFFELS	NED -	KTM	1'43.214 15	1'41.045 16	1.051 0.288	-2.169
8	65 V.KORONAKIS	GRE KTM South East Europe	KTM	1'43.561 15	1'41.111 9	1.117 0.066	-2.450
9	12 S.GÖPFERT	GER ADAC Sachsen e.V.	KTM	1'46.349 3	1'41.222 15	1.228 0.111	-5.127
10	56 D.KUBÁN	CZE -	KTM	1'43.076 15	1'41.916 12	1.922 0.694	-1.160
11	67 R.KOOISTRA	NED -	KTM	1'43.872 14	1'41.934 11	1.940 0.018	-1.938
12	53 N.LEQUEUX	BEL MOTOSMICH RACING TEAM	KTM	1'44.030 16	1'42.007 9	2.013 0.073	-2.023
13	62 T.VAN DER MERW	RSA	KTM	1'44.078 17	1'42.185 9	2.191 0.178	-1.893
14	11 D.BLERSCH	GER ADAC Württemberg e.V.	KTM	1'44.447 15	1'42.219 15	2.225 0.034	-2.228
15	3 J.HÄNSE	GER ADAC Hessen-Thüringen e.V	KTM	1'43.559 13	1'42.398 18	2.404 0.179	-1.161
16	22 D.VAN MELZEN	NED WvM-Design.com	KTM	1'42.693 14	1'42.536 14	2.542 0.138	-0.157
17	9 J.FLAMMANN	GER ADAC Niedersachsen/Sachsen-An	KTM	1'43.909 14	1'42.675 13	2.681 0.139	-1.234
18	1 T.BELCZYKOWSKI	GER AMC Albgau Ettlingen	KTM	1'43.325 14	1'42.754 10	2.760 0.079	-0.571
19	98 R.DEN OUDEN	NED RDO Racing	KTM	1'42.819 9	1'45.900 3	2.825 0.065	3.081
20	18 R.VOERMANS	NED -	KTM	1'45.150 3	1'43.026 15	3.032 0.207	-2.124
21	28 R.VOS	NED Vos-oss Motoren	KTM	1'43.642 12	1'43.073 13	3.079 0.047	-0.569
22	54 Á.KAKUSZI	HUN 220 Volt H-Moto Team	KTM	1'44.853 14	1'43.202 15	3.208 0.129	-1.651
23	52 M.KONECNÝ	CZE MK racing team	KTM	1'44.654 14	1'43.397 11	3.403 0.195	-1.257
24	2 N.FILLER	GER ADAC Hessen-Thüringen e.V.	KTM	1'44.301 14	1'43.709 13	3.715 0.312	-0.592
25	57 A.SOMOSI	HUN -	KTM	1'43.920 15	1'43.802 16	3.808 0.093	-0.118
26	74 J.VAN DE VIJFEIJN	NED JVV-Engineering	KTM	1'46.602 13	1'45.386 17	5.392 1.584	-1.216
27	58 P.CARDA	CZE Brno Circuit JRT	KTM	1'47.423 9	1'45.972 15	5.978 0.586	-1.451
28	50 A.KOFLER	AUT MSV-Schwanenstadt	KTM	1'49.720 13	1'46.620 10	6.626 0.648	-3.100
29	64 K.LIOUTAS	GRE KTM South East Europe	KTM	1'50.075 13	1'46.691 5	6.697 0.071	-3.384
30	85 I.KOCKELBERGH	BEL De Fred	KTM	1'49.928 15	1'47.512 10	7.518 0.821	-2.416
31	60 A.BARTHELD	GER -	KTM	1'48.739 12	1'47.584 15	7.590 0.072	-1.155
32	10 M.SCHORMAIR	GER -	KTM	1'48.887 13	1'48.023 10	8.029 0.439	-0.864
33	6 M.BLERSCH	GER ADAC Württemberg e.V.	KTM	1'50.987 11	1'49.283 8	9.289 1.260	-1.704
34	66 B.MEEKES	NED -	KTM		1'50.762 8	10.768 1.479	
35	8 M.BENZ	GER -	KTM	1'54.194 12	1'51.407 10	11.413 0.645	-2.787
36	51 M.MAISLINGER	AUT -	KTM	1'53.860 13	1'53.942 9	13.866 2.453	0.082

R()=Replacement ___=Replaced

The results are provisional until the end of the limit for protest and appeals.

Time limit for protest expires 60' after publication of the results - Mr. Time:

DORNA DATA PROCESSING TIMING SERVICE DORNA DATA PROCESSING TIMING SERVICE DORNA DATA PROCESSING TIMING SERVICE DORNA DATA PROCESSING TIMING SERVICE DORNA DATA PROCESSING TIMING SERVICE DORNA DATA PROCESSING TIMING SERVICE DORNA DATA PROCESSING TIMING SERVICE DORNA DATA PROCESSING TIMING SERVICE DORNA DATA PROCESSING TIMING SERVICE DORNA DATA PROCESSING



Qualification Time 115%

1'54.993

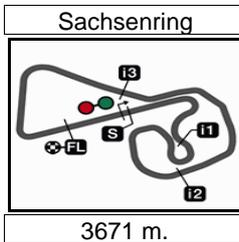
Pole Position:	Lap 17	Aaron SCHÄFER	1'39.994	132.1 Km/h
Circuit Record Lap:	2016	Finn DE BRUIN	1'40.076	132.0 Km/h
Circuit Best Lap:	2017	Aaron SCHÄFER	1'39.994	132.1 Km/h

R()=Replacement ___=Replaced

The results are provisional until the end of the limit for protest and appeals.

Time limit for protest expires 60' after publication of the results - Mr. Time:

DORNA DATA PROCESSING .TIMING SERVICE DORNA DATA PROCESSING TIMING SERVICE DORNA DATA PROCESSING TIMING SERVICE DORNA DATA PROCESSING TIMING SERVICE DORNA DATA PROCESSING TIMING SERVICE DORNA DATA PROCESSING TIMING SERVICE DORNA DATA PROCESSING TIMING SERVICE DORNA DATA PROCESSING TIMING SERVICE DORNA DATA PROCESSING TIMING SERVICE DORNA DATA PROCESSING TIMING SERVICE DORNA DATA PROCESSING TIMING SERVICE DORNA DATA PROCCESSS



Results and timing service provided by **TISSOT**

Junior

GoPro MOTORRAD GRAND PRIX DEUTSCHLAND

Race

Classification after 15 laps = 55.065 km

Pos	Rider	Nation	Team	Motorcycle	Total Time	Km/h	Gap
1	25 4 Max SCHMIDT	GER	-	KTM	28'20.096	116.6	
2	20 65 Vasililis KORONAKIS	GRE	KTM South East Europe	KTM	28'20.540	116.5	0.444
3	16 7 Aaron SCHÄFER	GER	ADAC Württemberg e.V.	KTM	28'40.801	115.1	20.705
4	13 53 Noah LEQUEUX	BEL	MOTOSMICH RACING TEAM	KTM	28'50.872	114.5	30.776
5	11 12 Sarah GÖPFERT	GER	ADAC Sachsen e.V.	KTM	28'59.216	113.9	39.120
6	10 71 Koen MEUFFELS	NED	-	KTM	29'03.715	113.6	43.619
7	9 81 Guus BOES	NED	-	KTM	29'03.748	113.6	43.652
8	8 9 Johann FLAMMANN	GER	ADAC Niedersachsen/Sachsen	KTM	29'07.844	113.4	47.748
9	7 15 Glenn VAN STRAALLEN	NED	-	KTM	29'13.336	113.0	53.240
10	6 11 Dominik BLERSCH	GER	ADAC Württemberg e.V.	KTM	29'24.413	112.3	1'04.317
11	5 60 Alessandro BARTHELD	GER	-	KTM	29'54.494	110.4	1'34.398
12	4 50 Andreas KOFLER	AUT	MSV-Schwanenstadt	KTM	29'57.239	110.2	1'37.143
13	3 18 Roy VOERMANS	NED	-	KTM	29'59.498	110.1	1'39.402
14	2 22 Dennis VAN MELZEN	NED	WvM-Design.com	KTM	29'59.710	110.1	1'39.614
15	1 28 Ryan VOS	NED	Vos-oss Motoren	KTM	30'00.456	110.1	1'40.360
16	88 Bibi DAMEN	NED	Maton Groep b.v.	KTM	30'04.747	109.8	1'44.651
17	3 Justin HÄNSE	GER	ADAC Hessen-Thüringen e.V	KTM	30'05.151	109.8	1'45.055
18	67 Rick KOOISTRA	NED	-	KTM	30'07.022	109.7	1'46.926
19	62 Taric VAN DER MERWE	RSA	-	KTM	30'08.934	109.5	1'48.838
20	54 Ádám KAKUSZI	HUN	220 Volt H-Moto Team	KTM	30'08.946	109.5	1'48.850
21	57 Alexander SOMOSI	HUN	-	KTM	30'09.276	109.5	1'49.180
22	1 Till benedikt BELCZYKO	GER	AMC Albgau Ettlingen	KTM	30'19.048	108.9	1'58.952
23	52 Matyáš KONECŇ	CZE	MK racing team	KTM	28'27.538	108.3	1 lap
24	10 Markus SCHORMAIR	GER	-	KTM	28'50.250	106.9	1 lap
25	56 David KUBÁN	CZE	-	KTM	28'51.922	106.8	1 lap
26	6 Marcel BLERSCH	GER	ADAC Württemberg e.V.	KTM	28'54.078	106.6	1 lap
27	8 Moritz BENZ	GER	-	KTM	29'13.318	105.5	1 lap
28	2 Nick FILLER	GER	ADAC Hessen-Thüringen e.V.	KTM	29'57.967	102.9	1 lap
29	85 Ine KOCKELBERGH	BEL	De Fred	KTM	29'59.547	102.8	1 lap
30	51 Marvin MAISLINGER	AUT	-	KTM	30'06.195	102.4	1 lap
31	64 Kyriakos LIOUTAS	GRE	KTM South East Europe	KTM	30'08.555	102.3	1 lap
32	66 Bart MEEKES	NED	-	KTM	30'03.073	95.2	2 laps
Not Classified							
44	Milan MERCKELBAGH	NED	Indenhof	KTM	23'05.298	114.4	3 laps
74	Jeroen VAN DE VIJFEIJK	NED	JVV-Engineering	KTM	14'04.959	93.8	9 laps
98	Rien DEN OUDEN	NED	RDO Racing	KTM	14'46.125	89.4	9 laps
Disqualified							
58	Patrik CARDA	CZE	Brno Circuit JRT	KTM			

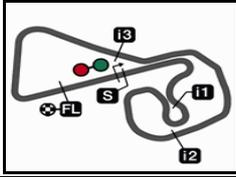
The results are provisional until the end of the limit for protest and appeals.

Time limit for protest expires 30' after publication of the results - Time:

DORNA DATA PROCESSING TIMING SERVICE DORNA DATA PROCESSING TIMING SERVICE DORNA DATA PROCESSING TIMING SERVICE DORNA DATA PROCESSING TIMING SERVICE DORNA DATA PROCESSING TIMING SERVICE DORNA DATA PROCESSING TIMING SERVICE DORNA DATA PROCESSING TIMING SERVICE DORNA DATA PROCESSING TIMING SERVICE DORNA DATA PROCESSING TIMING SERVICE DORNA DATA PROCESSING TIMING SERVICE DORNA DATA PROCESSING TIMING SERVICE DORNA DATA PROCESSING TIMING SERVICE DORNA DATA PROCESSING

Sachsenring

Results and timing service provided by TISSOT



3671 m.

GoPro MOTORRAD GRAND PRIX DEUTSCHLAND

Race

Classification after 15 laps = 55.065 km

Junior

<i>Pos</i>	<i>Rider</i>	<i>Nation</i>	<i>Team</i>	<i>Motorcycle</i>	<i>Total Time</i>	<i>Km/h</i>	<i>Gap</i>
------------	--------------	---------------	-------------	-------------------	-------------------	-------------	------------

Race condition: Wet
 Air: 16°
 Humidity: 92%
 Ground: 19°

Pole Position:		Aaron SCHÄFER	1'39.994	132.1 Km/h
Fastest Lap:	Lap 14	Vasililis KORONAKIS	1'50.233	119.8 Km/h
Circuit Record Lap:	2016	Finn DE BRUIN	1'40.076	132.0 Km/h
Circuit Best Lap:	2017	Aaron SCHÄFER	1'39.994	132.1 Km/h

17:20'00

SIGHTING LAP START

17:28'35

WARM UP LAP START

17:31'54

RACE START

17:37'31 **Patrik CARDA**

black flag

17:38'07 Patrik CARDA

entered pits

17:40'43 Rien DEN OUDEN

entered pits

17:42'10 Rien DEN OUDEN

re-joined race

17:46'00 Jeroen VAN DE VIJFEIJKE

entered pits

17:46'44 Rien DEN OUDEN

entered pits

17:57'09 Milan MERCKELBAGH

retired

The results are provisional until the end of the limit for protest and appeals.

Time limit for protest expires 30' after publication of the results - Time:

DORNA DATA PROCESSING TIMING SERVICE DORNA DATA PROCESSING TIMING SERVICE DORNA DATA PROCESSING TIMING SERVICE DORNA DATA PROCESSING TIMING SERVICE DORNA DATA PROCESSING TIMING SERVICE DORNA DATA PROCESSING TIMING SERVICE DORNA DATA PROCESSING TIMING SERVICE DORNA DATA PROCESSING TIMING SERVICE DORNA DATA PROCESSING TIMING SERVICE DORNA DATA PROCESSING TIMING SERVICE DORNA DATA PROCESSING TIMING SERVICE DORNA DATA PROCESSING TIMING SERVICE DORNA DATA PROCESSING TIMING SERVICE DORNA DATA PROCCESSS



3671 m.

GoPro MOTORRAD GRAND PRIX DEUTSCHLAND

Race

Chronological Analysis of Performances

* Lap / Sector time cancelled

T1 Time from finish line to 1st intermediate

T3 Time from 2nd intermed. to 3rd intermed.

P Crossing the finish line in pit lane

T2 Time from 1st intermed. to 2nd intermed.

T4 Time from 3rd intermediate to finish line

Lap	Lap Time	T1	T2	T3	T4	Speed	Lap	Lap Time	T1	T2	T3	T4	Speed						
1st	4	Max SCHMIDT						-	GER										
1	2'08.266	34.870	34.396	28.428	30.572	89.1	9	1'54.768	27.378	31.435	25.968	29.987	158.4						
2	1'55.155	26.949	31.978	26.585	29.643	161.1	10	1'53.415	26.485	31.072	25.837	30.021	165.2						
3	1'55.231	26.349	31.695	26.455	30.732	164.1	11	1'52.819	26.332	31.168	26.065	29.254	165.2						
4	1'53.949	26.300	31.556	26.235	29.858	162.2	12	1'51.909	26.016	30.757	25.673	29.463	165.9						
5	1'53.670	26.635	31.420	26.360	29.255	157.5	13	1'51.606	25.761	30.316	26.056	29.473	158.6						
6	1'52.565	26.295	31.016	25.919	29.335	159.9	14	1'52.426	25.848	31.270	25.983	29.325	158.9						
7	1'52.477	25.960	30.732	26.433	29.352	161.0	15	1'51.633	25.664	30.486	26.010	29.473	159.5						
8	1'51.184	25.936	30.414	25.897	28.937	160.3	4th 53 Noah LEQUEUX						MOTOSMICH RACIN	BEL					
9	1'51.706	25.786	30.307	26.306	29.307	162.3	1	2'00.922	28.562	33.239	27.611	31.510	104.8						
10	1'51.468	25.965	30.495	26.025	28.983	159.2	2	1'59.084	27.790	32.733	27.393	31.168	159.2						
11	1'51.823	25.975	30.254	25.720	29.874	160.4	3	1'58.969	27.024	32.758	27.599	31.588	166.1						
12	1'50.239	25.715	30.163	25.532	28.829	163.1	4	1'55.946	27.054	31.797	26.774	30.321	161.7						
13	1'50.829	25.846	30.263	25.953	28.767	159.9	5	1'54.874	26.715	31.869	26.338	29.952	162.7						
14	1'50.905	25.755	30.172	25.900	29.078	160.2	6	1'53.621	26.439	31.314	26.188	29.680	161.5						
15	1'50.629	25.726	30.296	25.956	28.651	165.2	7	1'54.425	26.725	31.556	26.242	29.902	163.1						
2nd 65 Vasililis KORONAKI							KTM South East Euro							GRE					
1	2'00.158	27.030	33.269	28.392	31.467	101.0	8	1'54.616	26.910	31.491	26.354	29.861	159.9						
2	1'58.439	27.481	32.571	27.714	30.673	157.9	9	1'54.269	26.466	31.089	26.271	30.443	163.6						
3	1'57.391	27.206	32.453	27.168	30.564	158.7	10	1'53.327	26.395	31.104	26.052	29.776	164.4						
4	1'56.564	26.915	32.267	26.970	30.412	159.0	11	1'53.291	26.424	31.340	25.993	29.534	158.4						
5	1'54.029	26.366	31.502	26.813	29.348	159.3	12	1'52.906	26.498	30.795	25.783	29.830	162.0						
6	1'53.310	26.694	31.096	26.116	29.404	163.3	13	1'54.911	26.276	32.115	26.662	29.858	161.7						
7	1'51.878	25.954	30.696	25.965	29.263	162.7	14	1'54.361	26.490	31.451	26.907	29.513	157.1						
8	1'51.933	25.980	30.921	25.782	29.250	160.4	15	1'55.350	26.708	31.988	26.745	29.909	162.3						
9	1'52.219	26.926	30.681	25.707	28.905	165.1	5th 12 Sarah GÖPFERT						ADAC Sachsen e.V.	GER					
10	1'50.518	25.621	30.608	25.590	28.699	162.0	1	2'03.289	28.689	33.376	29.302	31.922	99.0						
11	1'50.990	25.697	30.302	25.402	29.589	162.7	2	1'59.122	27.931	32.683	27.756	30.752	164.5						
12	1'50.613	25.983	30.346	25.677	28.607	161.0	3	1'59.535	28.056	32.497	27.860	31.122	161.5						
13	1'51.041	25.912	30.192	25.871	29.066	162.8	4	1'57.854	27.520	31.950	27.307	31.077	161.4						
14	1'50.233	25.522	30.452	25.470	28.789	164.1	5	1'57.217	27.021	31.683	27.223	31.290	163.5						
15	1'51.224	25.647	30.896	25.819	28.862	162.8	6	1'55.653	26.812	31.636	26.622	30.583	162.8						
3rd 7 Aaron SCHÄFER							ADAC Württemberg e							GER					
1	2'00.570	26.759	33.266	28.557	31.988	89.3	7	1'55.685	26.706	31.890	26.772	30.317	162.6						
2	1'58.524	27.590	32.637	27.705	30.592		8	1'54.559	26.756	31.206	26.345	30.252	160.2						
3	1'58.540	27.174	33.184	27.355	30.827	159.6	9	1'53.096	26.501	31.109	25.864	29.622	161.8						
4	1'55.915	27.023	32.184	26.663	30.045	159.1	10	1'55.093	26.660	31.089	27.051	30.293	162.8						
5	1'55.007	26.561	31.796	26.601	30.049	162.8	11	1'55.276	26.818	31.531	26.549	30.378	164.8						
6	1'54.171	26.855	31.567	26.211	29.538	159.5	12	1'55.210	26.979	31.354	26.500	30.377	166.3						
7	1'55.251	26.796	31.699	26.521	30.235	160.3	13	1'54.139	26.752	31.390	26.470	29.527	163.0						
8	1'54.247	26.421	31.426	26.318	30.082	162.3	14	1'51.924	26.418	30.504	25.877	29.125	159.6						
							15							1'51.564	26.039	30.524	25.757	29.244	160.5

Fastest Lap:

1'50.239 25.715 30.163 25.532 28.829

DORNA DATA PROCESSING TIMING SERVICE DORNA DATA PROCESSING TIMING SERVICE DORNA DATA PROCESSING TIMING SERVICE DORNA DATA PROCESSING TIMING SERVICE DORNA DATA PROCESSING TIMING SERVICE DORNA DATA PROCESSING TIMING SERVICE DORNA DATA PROCESSING TIMING SERVICE DORNA DATA PROCCEESSS

Race

Junior

Lap	Lap Time	T1	T2	T3	T4	Speed	Lap	Lap Time	T1	T2	T3	T4	Speed	
6th 71 Koen MEUFFELS - NED							1	2'01.114	27.870	33.386	27.929	31.929	91.5	
							2	1'59.247	27.934	32.877	27.302	31.134	159.5	
1	2'02.483	28.923	33.465	28.741	31.354	91.5	3	1'58.069	27.286	32.728	27.116	30.939	164.0	
2	1'59.195	27.691	32.967	27.475	31.062		4	1'56.394	26.991	32.059	26.707	30.637	160.8	
3	1'57.670	27.464	32.724	27.098	30.384	160.9	5	1'55.955	27.176	31.994	26.446	30.339	162.1	
4	1'56.257	27.125	32.172	26.753	30.207	165.1	6	1'52.935	26.003	31.100	26.155	29.677	164.0	
5	1'56.151	27.134	32.170	26.738	30.109	163.8	7	1'54.533	26.746	31.425	26.271	30.091	164.8	
6	1'55.464	26.870	31.773	26.553	30.268	162.5	8	1'54.276	26.328	31.483	26.344	30.121	164.0	
7	1'56.359	26.724	32.439	27.138	30.058	161.9	9	1'54.000	26.604	31.282	26.195	29.919	164.4	
8	1'55.795	26.846	31.829	26.806	30.314	160.1	10	1'53.619	26.321	31.184	26.086	30.028	160.3	
9	1'55.302	26.685	31.611	26.868	30.138	159.8	11	1'52.891	26.038	31.379	25.969	29.505	159.1	
10	1'56.014	26.757	31.902	27.092	30.263	158.3	12	2'17.491	48.713	31.979	27.239	29.560	164.0	
11	1'55.459	26.864	31.739	26.551	30.305	158.4	13	1'54.725	26.597	31.582	26.478	30.068	156.2	
12	1'55.090	26.721	31.748	26.448	30.173	165.3	14	1'52.965	26.296	31.052	26.402	29.215	158.1	
13	1'55.336	26.860	31.698	26.983	29.795	160.7	15	1'55.122	26.131	31.109	27.018	30.864	157.6	
14	1'53.821	26.253	31.276	26.251	30.041	164.3								
15	1'53.319	26.377	31.097	26.071	29.774	162.2								
10th 11 Dominik BLERSCH ADAC Württemberg e GER							1	2'04.036	29.566	33.010	28.788	32.672	102.3	
							2	1'59.459	28.490	32.666	27.021	31.282	151.6	
1	2'02.875	28.299	33.812	28.703	32.061	97.1	3	1'59.034	27.253	32.515	27.799	31.467	162.5	
2	1'59.899	27.514	33.281	27.869	31.235	166.5	4	1'57.421	27.181	32.307	26.855	31.078	161.5	
3	1'59.402	26.813	33.227	27.908	31.454	170.2	5	1'56.510	27.178	31.956	26.780	30.596	165.3	
4	1'57.370	26.527	32.177	27.515	31.151	167.7	6	1'56.473	26.808	31.708	26.789	31.168	159.3	
5	1'57.127	26.543	32.246	27.357	30.981	165.4	7	1'56.504	26.825	31.819	27.130	30.730	163.2	
6	1'55.686	25.863	31.923	27.171	30.729	167.5	8	1'56.165	27.041	31.848	26.631	30.645	158.7	
7	1'56.200	26.159	32.253	27.476	30.312	164.6	9	1'56.271	26.937	31.789	26.771	30.774	158.9	
8	1'54.001	25.887	31.176	26.591	30.347	166.7	10	1'55.719	26.947	31.719	26.596	30.457	157.7	
9	1'53.638	25.960	31.223	26.481	29.974	166.2	11	1'57.168	27.311	32.085	26.974	30.798	160.1	
10	1'54.923	25.842	31.477	27.044	30.560	166.3	12	1'57.136	27.408	32.273	26.846	30.609	158.2	
11	1'54.868	25.880	31.408	26.997	30.583	168.3	13	1'57.832	27.094	32.667	27.304	30.767	158.1	
12	1'55.346	26.637	31.417	26.875	30.417	164.5	14	1'57.640	27.331	32.395	26.900	31.014	158.5	
13	1'54.864	26.260	31.764	26.801	30.039	165.4	15	1'57.045	27.087	32.156	26.938	30.864	156.5	
14	1'54.283	26.209	31.021	26.521	30.532	169.5								
15	1'53.266	25.983	30.930	26.331	30.022	165.3								
11th 60 Alessandro BARTH - GER							1	2'11.252	33.024	35.309	30.465	32.454	116.5	
							2	2'02.318	28.132	33.308	28.658	32.220	156.3	
1	2'03.011	29.862	33.014	28.206	31.929	105.9	3	2'03.403	28.200	33.668	28.967	32.568	158.0	
2	1'58.308	27.657	32.528	27.522	30.601	160.1	4	1'59.955	27.572	32.502	28.208	31.673	156.5	
3	1'57.655	27.250	31.942	27.414	31.049	157.6	5	1'58.679	27.284	32.376	27.885	31.134	157.0	
4	1'56.054	27.236	31.811	26.706	30.301	159.4	6	1'57.815	27.202	32.217	27.502	30.894	158.5	
5	1'55.620	26.340	32.274	26.574	30.432	164.7	7	1'57.110	26.893	31.727	27.638	30.852	156.4	
6	1'56.395	26.862	31.733	27.267	30.533	158.9	8	1'59.937	26.902	32.489	29.499	31.047	156.6	
7	1'57.116	27.435	31.944	27.313	30.424	157.8	9	1'56.631	26.775	31.393	27.626	30.837	153.6	
8	1'55.521	26.973	31.505	26.702	30.341	156.2	10	1'57.139	26.475	32.011	27.727	30.926	158.7	
9	1'55.878	26.667	31.412	27.116	30.683	159.1	11	1'56.796	27.254	31.527	27.400	30.615	148.0	
10	1'56.931	27.341	30.913	27.522	31.155	154.5	12	1'57.463	26.698	31.536	28.098	31.131	154.1	
11	1'54.264	27.322	30.899	26.062	29.981	153.1	13	1'57.527	26.975	31.631	27.763	31.158	153.7	
12	1'55.192	26.827	31.221	26.526	30.618	159.0	14	1'58.268	27.459	32.194	27.837	30.778	154.7	
13	1'54.856	26.854	31.077	26.791	30.134	158.4	15	2'00.201	26.966	33.439	28.683	31.113	156.6	
14	1'54.772	26.719	31.087	26.671	30.295	160.1								
15	1'56.271	26.681	31.977	26.873	30.740	158.7								
12th 50 Andreas KOFLER MSV-Schwabenstadt AUT							1	2'11.312	32.087	36.032	30.901	32.292	116.6	
							2	2'03.546	28.888	33.750	28.634	32.274	161.0	
9th 15 Glenn VAN STRAAL - NED														

Fastest Lap: 1'50.239 25.715 30.163 25.532 28.829

DORNA DATA PROCESSING TIMING SERVICE DORNA DATA PROCESSING TIMING SERVICE DORNA DATA PROCESSING TIMING SERVICE DORNA DATA PROCESSING TIMING SERVICE DORNA DATA PROCESSING TIMING SERVICE DORNA DATA PROCESSING TIMING SERVICE DORNA DATA PROCESSING TIMING SERVICE DORNA DATA PROCESSING TIMING SERVICE DORNA DATA PROCESSING TIMING SERVICE DORNA DATA PROCCESSS

Race

Junior

Lap	Lap Time	T1	T2	T3	T4	Speed	Lap	Lap Time	T1	T2	T3	T4	Speed
3	2'01.551	27.554	33.573	28.680	31.744	165.6	5	1'59.909	27.695	32.714	27.757	31.743	158.7
4	2'00.094	27.558	33.203	28.268	31.065	162.5	6	1'58.708	27.591	32.146	27.569	31.402	159.2
5	1'58.688	27.458	32.219	28.117	30.894	160.3	7	1'58.051	27.698	31.551	27.485	31.317	158.7
6	1'58.380	27.074	32.362	27.693	31.251	163.6	8	1'58.468	27.230	32.585	27.524	31.129	159.7
7	1'58.257	27.357	32.818	27.474	30.608	158.1	9	1'59.789	28.004	33.449	27.645	30.691	159.8
8	1'58.770	27.216	32.429	28.202	30.923	161.5	10	1'57.287	26.826	31.841	27.560	31.060	160.2
9	1'57.129	27.257	32.394	27.161	30.317	160.4	11	1'57.985	27.245	31.934	27.850	30.956	158.1
10	1'58.031	26.857	32.251	27.871	31.052	162.0	12	1'56.282	27.180	31.782	26.811	30.509	159.8
11	1'57.058	27.079	32.162	27.348	30.469	159.2	13	1'57.527	27.296	32.178	27.787	30.266	156.0
12	1'58.667	27.219	32.310	27.986	31.152	160.3	14	1'55.133	26.757	31.815	26.761	29.800	160.4
13	1'58.657	27.348	32.335	27.939	31.035	158.6	15	1'55.501	26.572	32.063	26.470	30.396	160.3
14	1'58.506	27.103	32.284	28.370	30.749	158.4	16th 88 Bibi DAMEN Maton Groep b.v. NED						
15	1'58.593	27.142	32.072	28.307	31.072	159.3	13th 18 Roy VOERMANS - NED						
1	2'08.933	30.922	35.316	29.762	32.933	112.0	1	2'06.934	29.571	34.833	29.536	32.994	96.6
2	2'04.115	28.917	34.279	28.878	32.041	161.1	2	2'02.472	28.598	33.247	28.429	32.198	160.5
3	2'03.799	28.433	34.163	28.860	32.343	163.8	3	2'02.497	28.228	33.136	29.055	32.078	161.4
4	2'01.747	28.124	33.871	28.342	31.410	161.4	4	2'02.047	28.697	33.576	28.265	31.509	163.0
5	1'59.587	27.616	32.664	28.114	31.193	165.7	5	2'00.868	27.738	33.347	28.173	31.610	160.3
6	2'00.114	27.524	33.232	27.654	31.704	162.2	6	1'59.774	27.838	32.760	27.332	31.844	162.5
7	1'59.674	27.680	32.644	27.918	31.432	160.7	7	1'59.870	27.579	33.052	27.862	31.377	163.7
8	1'59.633	27.686	32.731	27.830	31.386	160.2	8	2'00.690	27.250	33.272	28.415	31.753	161.2
9	1'59.440	27.851	32.855	27.485	31.249	162.2	9	1'59.118	27.289	32.812	28.020	30.997	160.4
10	1'59.247	27.510	32.650	27.604	31.483	161.4	10	1'58.329	26.940	32.374	27.895	31.120	161.4
11	1'59.135	27.353	33.364	27.621	30.797	165.1	11	1'58.911	27.095	33.209	27.664	30.943	160.4
12	1'56.392	27.091	31.990	26.870	30.441	160.7	12	2'00.105	27.090	33.310	28.284	31.421	160.9
13	1'57.706	27.064	32.725	27.733	30.184	164.6	13	1'58.887	27.065	32.848	27.882	31.092	160.6
14	1'54.860	26.802	31.615	26.569	29.874	159.8	14	1'55.939	26.713	31.977	26.905	30.344	163.7
15	1'55.116	26.642	31.681	26.325	30.468	161.7	15	1'58.306	26.502	32.557	28.360	30.887	163.3
14th 22 Dennis VAN MELZE WvM-Design.com NED							17th 3 Justin HÄNSE ADAC Hessen-Thürin GER						
1	2'09.483	31.691	35.864	29.321	32.607	96.6	1	2'10.130	31.131	36.502	30.097	32.400	104.6
2	2'02.952	28.451	34.427	27.996	32.078	157.1	2	2'01.005	28.319	33.375	27.966	31.345	158.0
3	1'59.869	27.698	32.972	27.906	31.293	157.8	3	2'00.118	28.017	32.356	28.337	31.408	156.7
4	2'00.238	27.861	32.930	27.702	31.745	160.9	4	2'00.957	27.981	32.804	28.214	31.958	156.0
5	1'59.404	27.287	32.703	27.833	31.581	161.0	5	2'00.926	28.120	33.119	28.086	31.601	155.9
6	1'59.771	27.319	32.667	27.626	32.159	157.3	6	1'59.839	28.275	32.709	27.594	31.261	156.7
7	1'58.315	27.409	32.465	27.407	31.034	155.3	7	2'01.674	28.247	33.667	27.479	32.281	156.1
8	1'58.829	27.092	32.296	28.102	31.339	156.4	8	2'01.159	28.007	32.831	28.139	32.182	158.2
9	1'57.939	27.176	32.330	27.468	30.965	155.6	9	1'59.809	27.720	32.656	27.795	31.638	158.0
10	1'59.076	27.058	32.654	27.959	31.405	156.5	10	1'59.696	27.747	32.538	28.489	30.922	157.2
11	1'57.879	27.272	32.626	27.247	30.734	159.4	11	1'59.247	27.809	33.027	27.593	30.818	156.6
12	1'58.185	27.063	32.527	27.455	31.140	158.2	12	1'57.661	27.381	32.227	27.130	30.923	155.8
13	1'58.733	27.469	32.778	27.510	30.976	159.5	13	1'58.671	27.083	32.669	27.730	31.189	158.7
14	1'59.379	27.187	32.386	28.523	31.283	158.6	14	1'56.422	27.130	32.042	26.805	30.445	159.5
15	1'59.658	27.452	32.704	27.922	31.580	157.2	15	1'57.837	27.302	31.958	27.542	31.035	158.3
15th 28 Ryan VOS Vos-oss Motoren NED							18th 67 Rick KOOISTRA - NED						
1	2'11.810	31.466	35.990	30.587	33.767	110.0	1	2'07.267	30.126	35.064	28.988	33.089	103.7
2	2'07.237	29.168	34.360	29.925	33.784	158.5	2	2'05.257	29.113	34.476	28.677	32.991	159.1
3	2'05.185	28.854	33.927	29.761	32.643	157.8	3	2'03.783	28.906	33.765	28.787	32.325	157.4
4	2'01.584	28.092	32.978	28.450	32.064	158.4	4	2'01.872	28.432	33.684	27.799	31.957	159.9
							5	2'01.362	28.612	33.287	27.688	31.775	161.6
							6	2'00.678	27.910	33.373	27.638	31.757	163.0

Fastest Lap:

1'50.239

25.715

30.163

25.532

28.829

DORNA DATA PROCESSING TIMING SERVICE DORNA DATA PROCESSING TIMING SERVICE DORNA DATA PROCESSING TIMING SERVICE DORNA DATA PROCESSING TIMING SERVICE DORNA DATA PROCESSING TIMING SERVICE DORNA DATA PROCESSING TIMING SERVICE DORNA DATA PROCESSING TIMING SERVICE DORNA DATA PROCESSES

Race

Junior

Lap	Lap Time	T1	T2	T3	T4	Speed	Lap	Lap Time	T1	T2	T3	T4	Speed
7	1'59.753	27.865	32.480	27.410	31.998	161.1	9	1'59.886	27.549	33.342	27.785	31.210	157.4
8	1'58.352	27.635	32.110	27.063	31.544	160.6	10	1'57.662	27.402	32.278	27.149	30.833	157.4
9	1'59.369	28.437	32.185	27.129	31.618	162.6	11	1'57.771	27.305	32.365	27.155	30.946	157.1
10	1'58.399	27.571	32.373	27.187	31.268	162.5	12	1'58.807	27.210	32.321	28.073	31.203	158.6
11	2'00.015	27.468	33.319	27.905	31.323	164.3	13	1'58.880	27.719	32.944	27.520	30.697	160.7
12	1'58.513	27.550	32.889	26.987	31.087	161.8	14	1'56.724	26.846	31.986	27.100	30.792	158.7
13	1'58.100	27.349	32.453	27.009	31.289	160.7	15	1'57.021	27.069	32.293	26.958	30.701	159.7
14	1'57.328	27.455	32.255	26.883	30.735	160.4							
15	1'56.974	27.070	32.162	26.874	30.868	160.5							

22nd 1 Till benedikt BELCZ AMC Albgau Ettlingen GER

19th 62 Taric VAN DER ME RSA						
1	2'12.923	34.556	35.331	30.477	32.559	95.4
2	2'03.252	28.621	33.918	28.897	31.816	162.3
3	2'01.464	27.741	33.217	28.421	32.085	162.2
4	2'01.485	28.364	33.243	28.442	31.436	161.4
5	2'00.622	27.843	33.358	27.768	31.653	163.8
6	2'00.719	27.942	33.364	27.558	31.855	168.9
7	2'00.335	27.818	32.451	28.273	31.793	167.7
8	1'59.110	27.179	32.725	27.739	31.467	161.7
9	2'00.342	27.780	33.548	27.891	31.123	160.8
10	1'57.832	26.941	31.764	27.748	31.379	160.8
11	1'58.389	27.488	31.838	27.855	31.208	161.1
12	2'00.319	27.492	32.685	28.330	31.812	164.0
13	1'59.645	27.882	32.841	28.091	30.831	160.3
14	1'55.523	26.546	31.539	27.072	30.366	161.3
15	1'56.974	26.894	32.250	27.117	30.713	161.7

23rd 52 Matyás KONECNÝ MK racing team CZE

20th 54 Ádám KAKUSZI 220 Volt H-Moto Tea HUN						
1	2'12.226	33.621	36.101	29.969	32.535	105.4
2	2'05.486	29.108	34.499	29.782	32.097	163.5
3	2'01.358	28.202	33.583	28.162	31.411	160.2
4	2'01.233	27.816	33.336	28.718	31.363	162.7
5	2'00.298	27.933	33.408	27.944	31.013	164.2
6	2'00.659	27.775	33.298	27.893	31.693	164.1
7	2'00.145	27.771	33.092	28.424	30.858	161.7
8	1'59.084	26.938	32.985	27.682	31.479	162.4
9	2'00.831	27.595	34.790	27.623	30.823	160.4
10	1'57.334	26.969	32.756	27.189	30.420	163.5
11	1'58.336	27.396	32.136	27.511	31.293	162.4
12	1'59.495	27.257	32.475	28.527	31.236	162.9
13	1'58.920	27.739	32.889	27.886	30.406	160.1
14	1'56.368	26.306	31.770	27.412	30.880	159.4
15	1'57.173	26.881	32.170	27.321	30.801	158.5

24th 10 Markus SCHORMAI - GER

21st 57 Alexander SOMOSI - HUN						
1	2'13.684	32.696	36.848	30.513	33.627	108.7
2	2'06.396	29.394	34.809	29.603	32.590	157.4
3	2'03.167	28.362	33.815	29.295	31.695	156.4
4	2'01.147	27.948	33.299	28.125	31.775	155.5
5	2'00.621	28.259	33.020	27.992	31.350	156.1
6	1'59.259	27.785	32.450	27.510	31.514	155.8
7	1'59.684	28.321	32.739	27.588	31.036	155.2
8	1'58.567	27.458	32.739	27.258	31.112	157.4

1	2'15.136	35.133	36.705	30.531	32.767	113.2
2	2'07.536	29.250	35.559	30.479	32.248	159.6
3	2'05.011	29.183	34.780	28.983	32.065	158.7
4	2'03.664	28.632	34.646	28.530	31.856	157.5
5	2'01.756	28.419	33.890	27.751	31.696	155.2
6	2'01.005	28.400	33.456	27.722	31.427	154.9
7	2'01.085	27.768	32.627	28.641	32.049	158.3
8	2'02.503	28.203	33.551	28.912	31.837	157.2
9	2'01.834	28.255	33.630	28.315	31.634	156.2
10	2'03.391	28.008	35.096	28.892	31.395	157.8
11	2'00.606	27.984	33.380	28.022	31.220	157.3

Fastest Lap:

1'50.239 25.715 30.163 25.532 28.829

DORNA DATA PROCESSING TIMING SERVICE DORNA DATA PROCESSING TIMING SERVICE DORNA DATA PROCESSING TIMING SERVICE DORNA DATA PROCESSING TIMING SERVICE DORNA DATA PROCESSING TIMING SERVICE DORNA DATA PROCESSING TIMING SERVICE DORNA DATA PROCCESSS

Race

Junior

Lap	Lap Time	T1	T2	T3	T4	Speed	Lap	Lap Time	T1	T2	T3	T4	Speed	Driver	Team	Nat																																																																																										
12	2'03.654	28.578	35.166	28.116	31.794	156.4	28th	2	Nick FILLER				ADAC Hessen-Thürin			GER																																																																																										
13	2'01.857	28.251	33.576	28.495	31.535	157.4			1	2'20.399	34.406	39.072	31.828	35.093	116.1	2	2'14.779	30.697	37.661	31.591	34.830	161.9	3	2'13.235	30.879	37.027	31.091	34.238	158.7	4	2'10.649	29.993	36.434	30.712	33.510	161.8	5	2'08.144	29.538	35.403	30.009	33.194	163.1	6	2'07.021	28.860	35.102	29.810	33.249	161.4	7	2'07.604	29.342	35.693	29.836	32.733	160.8	8	2'05.607	29.036	34.696	29.283	32.592	161.6	9	2'05.073	28.672	35.303	28.998	32.100	161.6	10	2'03.448	28.781	34.382	28.651	31.634	163.6	11	2'05.260	29.053	35.211	29.005	31.991	164.4	12	2'05.493	28.745	35.618	28.825	32.305	163.3	13	2'06.177	28.495	34.853	29.812	33.017	163.5	14	2'05.078	28.181	34.501	30.322	32.074	165.3
25th									56	David KUBÁN							CZE																																																																																									
1	2'15.428	33.312	37.713	30.426	33.977	93.6			2	2'08.596	29.892	35.634	29.782	33.288	159.8	3	2'08.093	29.966	35.357	29.612	33.158	160.9	4	2'06.222	29.282	34.832	29.520	32.588	156.0	5	2'03.775	28.728	34.005	28.839	32.203	154.9	6	2'02.703	28.300	34.115	28.617	31.671	156.8	7	2'00.375	27.966	33.304	27.879	31.226	153.8	8	2'00.523	27.820	33.253	28.044	31.406	155.6	9	2'00.798	27.889	33.506	28.109	31.294	156.2	10	2'02.959	28.076	33.798	29.035	32.050	155.2	11	2'01.845	28.648	33.284	28.503	31.410	151.3	12	2'01.814	28.510	33.149	28.322	31.833	155.7	13	2'00.808	28.232	33.459	28.216	30.901	158.3	14	1'57.983	27.690	32.432	27.444	30.417	156.4							
26th									6	Marcel BLERSCH				ADAC Württemberg e			GER																																																																																									
1	2'17.451	35.485	38.283	30.586	33.097	116.8			1	2'21.455	36.490	38.732	31.618	34.615	112.8	2	2'10.147	30.020	35.886	30.100	34.141	158.0	3	2'11.098	29.805	36.353	31.282	33.658	157.5	4	2'07.794	29.007	35.036	30.005	33.746	156.9	5	2'06.464	28.498	34.639	29.789	33.538	156.7	6	2'05.744	28.248	34.371	29.840	33.285	157.2	7	2'07.038	28.757	34.757	30.261	33.263	156.2	8	2'07.321	28.408	35.248	30.662	33.003	155.8	9	2'05.157	27.887	34.554	29.726	32.990	159.0	10	2'06.978	27.848	34.776	30.716	33.638	159.3	11	2'09.383	29.259	35.844	30.897	33.383	158.4	12	2'06.607	28.331	35.263	29.892	33.121	156.6	13	2'07.211	28.377	35.117	30.389	33.328	156.4	14	2'07.150	28.326	34.479	30.855	33.490	156.7
30th									51	Marvin MAISLINGE							AUT																																																																																									
1	2'22.682	36.864	38.703	33.009	34.106	115.1			1	2'22.682	36.864	38.703	33.009	34.106	115.1	2	2'13.285	30.608	35.949	31.338	35.390	156.4	3	2'12.807	30.759	36.742	31.256	34.050	153.9	4	2'09.449	30.035	35.782	30.360	33.272	157.6	5	2'09.647	29.865	35.143	30.661	33.978	154.4	6	2'06.963	29.780	34.578	29.621	32.984	155.0	7	2'07.687	29.580	35.050	29.985	33.072	156.1	8	2'06.405	30.053	34.356	29.285	32.711	157.9	9	2'06.876	29.877	34.765	29.352	32.882	155.3	10	2'05.595	29.553	34.317	28.957	32.768	155.5	11	2'05.185	29.342	34.050	29.064	32.729	154.7	12	2'06.739	29.177	35.276	29.628	32.658	153.6	13	2'07.075	30.016	34.908	29.470	32.681	152.0	14	2'05.800	29.455	34.582	29.500	32.263	157.9
27th									8	Moritz BENZ							GER																																																																																									
1	2'17.300	35.025	37.236	31.656	33.383	117.2			1	2'22.682	36.864	38.703	33.009	34.106	115.1	2	2'13.285	30.608	35.949	31.338	35.390	156.4	3	2'12.807	30.759	36.742	31.256	34.050	153.9	4	2'09.449	30.035	35.782	30.360	33.272	157.6	5	2'09.647	29.865	35.143	30.661	33.978	154.4	6	2'06.963	29.780	34.578	29.621	32.984	155.0	7	2'07.687	29.580	35.050	29.985	33.072	156.1	8	2'06.405	30.053	34.356	29.285	32.711	157.9	9	2'06.876	29.877	34.765	29.352	32.882	155.3	10	2'05.595	29.553	34.317	28.957	32.768	155.5	11	2'05.185	29.342	34.050	29.064	32.729	154.7	12	2'06.739	29.177	35.276	29.628	32.658	153.6	13	2'07.075	30.016	34.908	29.470	32.681	152.0	14	2'05.800	29.455	34.582	29.500	32.263	157.9
31st									64	Kyriakos LIOUTAS				KTM South East Euro			GRE																																																																																									
1	2'17.057	34.035	37.637	31.784	33.601	112.9			1	2'17.057	34.035	37.637	31.784	33.601	112.9	2	2'13.313	30.538	37.392	31.283	34.100	152.1	3	2'12.975	30.411	36.631	31.534	34.399	148.8																																																																													

Fastest Lap:

1'50.239 25.715 30.163 25.532 28.829

DORNA DATA PROCESSING TIMING SERVICE DORNA DATA PROCESSING TIMING SERVICE DORNA DATA PROCESSING TIMING SERVICE DORNA DATA PROCESSING TIMING SERVICE DORNA DATA PROCESSING TIMING SERVICE DORNA DATA PROCESSESS

Race

Junior

Lap	Lap Time	T1	T2	T3	T4	Speed	Lap	Lap Time	T1	T2	T3	T4	Speed
4	2'12.647	30.138	36.681	31.847	33.981	150.9	2	2'08.339	29.478	35.189	30.008	33.664	161.2
5	2'11.828	29.725	36.554	31.322	34.227	149.7	3	2'11.130	28.834	34.885	32.175	35.236	158.4
6	2'08.235	29.461	35.975	29.956	32.843	151.5	4	2'15.210	P 31.260	34.754	30.827	38.369	125.1
7	2'06.770	29.118	35.340	29.885	32.427	151.9	5	3'24.460	1'47.962	33.883	29.095	33.520	
8	2'06.473	29.205	34.493	29.558	33.217	155.6	6	2'33.929	P 27.965	34.952	43.529	47.483	160.0
9	2'04.685	28.981	34.542	29.296	31.866	153.3	36th 58 Patrik CARDA Brno Circuit JRT CZE						
10	2'05.423	29.003	35.170	29.185	32.065	149.3	1	2'59.026	39.277	47.521	45.762	46.466	98.4
11	2'05.819	28.761	35.218	29.636	32.204	152.0	2	3'10.161	P 37.881	48.801	47.214	56.265	120.0
12	2'08.559	28.840	37.311	29.898	32.510	150.0							
13	2'06.969	29.119	36.219	29.588	32.043	153.7							
14	2'07.802	29.339	36.379	29.562	32.522	152.6							

32nd 66 Bart MEEKES - NED

1	2'25.626	36.049	38.905	33.592	37.080	119.3
2	2'19.299	31.760	37.209	33.466	36.864	153.0
3	2'19.033	31.619	38.388	32.995	36.031	152.6
4	2'16.206	30.455	36.429	32.754	36.568	154.2
5	2'21.075	30.877	38.082	33.992	38.124	153.5
6	2'16.568	30.335	36.761	33.074	36.398	153.8
7	2'18.513	30.615	36.919	34.277	36.702	152.4
8	2'19.638	31.015	38.777	33.053	36.793	153.7
9	2'17.579	30.713	37.071	33.567	36.228	152.9
10	2'17.472	30.920	37.477	32.676	36.399	153.1
11	2'17.088	30.773	37.437	32.760	36.118	153.3
12	2'18.000	30.843	36.968	33.028	37.161	152.8
13	2'16.976	31.032	37.484	32.698	35.762	151.8

33rd 44 Milan MERCKELBA Indenhof NED

1	2'00.938	27.466	32.976	28.380	32.116	93.0
2	1'58.879	27.492	33.098	27.429	30.860	159.8
3	1'57.860	26.918	33.089	27.068	30.785	163.5
4	1'55.370	26.579	32.342	26.382	30.067	161.6
5	1'53.855	26.436	31.572	26.326	29.521	163.8
6	1'53.464	26.733	31.186	25.758	29.787	165.2
7	1'53.118	26.196	31.096	25.852	29.974	163.4
8	1'56.451	26.869	32.168	26.868	30.546	162.0
9	1'55.201	26.393	31.269	27.389	30.150	160.9
10	1'54.196	26.484	31.412	26.212	30.088	160.4
11	1'53.426	26.516	31.052	26.074	29.784	160.3
12	1'52.540	26.048	30.800	25.914	29.778	161.1
	unfinished	26.216				163.6

34th 74 Jeroen VAN DE VIJ JVV-Engineering NED

1	2'26.336	36.107	40.946	33.214	36.069	112.9
2	2'18.865	31.949	38.405	32.627	35.884	153.4
3	2'16.646	30.889	38.586	32.309	34.862	154.6
4	2'14.483	30.176	37.946	31.839	34.522	154.4
5	2'15.426	30.610	37.517	32.677	34.622	155.2
6	2'33.203	P 39.446	42.540	32.363	38.854	151.9

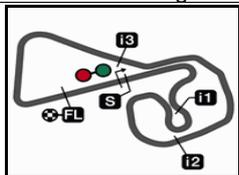
35th 98 Rien DEN OUDEN RDO Racing NED

1	2'13.057	32.092	36.714	30.516	33.735	105.4
---	-----------------	--------	--------	--------	--------	-------

Fastest Lap:

1'50.239 25.715 30.163 25.532 28.829

DORNA DATA PROCESSING TIMING SERVICE DORNA DATA PROCESSING TIMING SERVICE DORNA DATA PROCESSING TIMING SERVICE DORNA DATA PROCESSING TIMING SERVICE DORNA DATA PROCESSING TIMING SERVICE DORNA DATA PROCESSING TIMING SERVICE DORNA DATA PROCCESSSS



3671 m.

GoPro MOTORRAD GRAND PRIX DEUTSCHLAND

Official Starting Grid

Junior

Race : 15 laps = 55.065 km

9

25

1'43.802

57 Alexander SOMOSI
KTM

26

1'45.386

74 Jeroen VAN DE VIJFEIJKE
KTM

27

1'45.972

58 Patrik CARDA
KTM

10

28

1'46.620

50 Andreas KOFLER
KTM

29

1'46.691

64 Kyriakos LIOUTAS
KTM

30

1'47.512

85 Ine KOCKELBERGH
KTM

11

31

1'47.584

60 Alessandro BARTHELD
KTM

32

1'48.023

10 Markus SCHORMAIR
KTM

33

1'49.283

6 Marcel BLERSCH
KTM

12

34

1'50.762

66 Bart MEEKES
KTM

35

1'51.407

8 Moritz BENZ
KTM

36

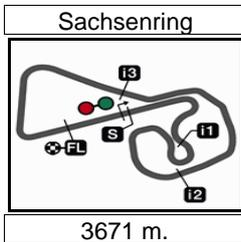
1'53.860

51 Marvin MAISLINGER
KTM

The results are provisional until the end of the limit for protest and appeals and until the ratification of the Event Management Committee.

Time limit for protest expires 60' at the latest after publication of the results - Mr. Time:

DORNA DATA PROCESSING TIMING SERVICE DORNA DATA PROCESSING TIMING SERVICE DORNA DATA PROCESSING TIMING SERVICE DORNA DATA PROCESSING TIMING SERVICE DORNA DATA PROCESSING TIMING SERVICE DORNA DATA PROCESSING TIMING SERVICE DORNA DATA PROCESSING TIMING SERVICE DORNA DATA PROCESSING TIMING SERVICE DORNA DATA PROCESSING TIMING SERVICE DORNA DATA PROCESSING TIMING SERVICE DORNA DATA PROCESSING TIMING SERVICE DORNA DATA PROCESSING TIMING SERVICE DORNA DATA PROCCESSSS



Results and timing service provided by TISSOT

Junior

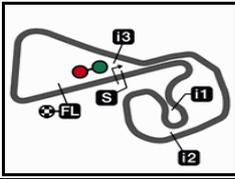
GoPro MOTORRAD GRAND PRIX DEUTSCHLAND

Race

Fastest Lap of Each Rider

	Rider	Nation	Team	Motorcycle	Time	Lap Total	Gap
1	65 Vasililis KORONAKIS	GRE	KTM South East Europe	KTM	1'50.233	14 15	
2	4 Max SCHMIDT	GER	-	KTM	1'50.239	12 15	0.006 0.006
3	12 Sarah GÖPFERT	GER	ADAC Sachsen e.V.	KTM	1'51.564	15 15	1.331 1.325
4	7 Aaron SCHÄFER	GER	ADAC Württemberg e.V.	KTM	1'51.606	13 15	1.373 0.042
5	44 Milan MERCKELBAGH	NED	Indenhof	KTM	1'52.540	12 12	2.307 0.934
6	15 Glenn VAN STRAALEN	NED	-	KTM	1'52.891	11 15	2.658 0.351
7	53 Noah LEQUEUX	BEL	MOTOSMICH RACING TEAM	KTM	1'52.906	12 15	2.673 0.015
8	81 Guus BOES	NED	-	KTM	1'53.266	15 15	3.033 0.360
9	71 Koen MEUFFELS	NED	-	KTM	1'53.319	15 15	3.086 0.053
10	9 Johann FLAMMANN	GER	ADAC Niedersachsen/Sachsen	KTM	1'54.264	11 15	4.031 0.945
11	18 Roy VOERMANS	NED	-	KTM	1'54.860	14 15	4.627 0.596
12	28 Ryan VOS	NED	Vos-oss Motoren	KTM	1'55.133	14 15	4.900 0.273
13	62 Taric VAN DER MERWE	RSA		KTM	1'55.523	14 15	5.290 0.390
14	11 Dominik BLERSCH	GER	ADAC Württemberg e.V.	KTM	1'55.719	10 15	5.486 0.196
15	88 Bibi DAMEN	NED	Maton Groep b.v.	KTM	1'55.939	14 15	5.706 0.220
16	54 Ádám KAKUSZI	HUN	220 Volt H-Moto Team	KTM	1'56.368	14 15	6.135 0.429
17	3 Justin HÄNSE	GER	ADAC Hessen-Thüringen e.V.	KTM	1'56.422	14 15	6.189 0.054
18	60 Alessandro BARTHELD	GER	-	KTM	1'56.631	9 15	6.398 0.209
19	57 Alexander SOMOSI	HUN	-	KTM	1'56.724	14 15	6.491 0.093
20	67 Rick KOOISTRA	NED	-	KTM	1'56.974	15 15	6.741 0.250
21	50 Andreas KOFLENER	AUT	MSV-Schwanenstadt	KTM	1'57.058	11 15	6.825 0.084
22	22 Dennis VAN MELZEN	NED	WvM-Design.com	KTM	1'57.879	11 15	7.646 0.821
23	1 Till benedikt BELCZYKOWS	GER	AMC Albgau Ettlingen	KTM	1'57.931	5 15	7.698 0.052
24	56 David KUBÁN	CZE	-	KTM	1'57.983	14 14	7.750 0.052
25	52 Matyás KONECNÝ	CZE	MK racing team	KTM	1'59.350	8 14	9.117 1.367
26	6 Marcel BLERSCH	GER	ADAC Württemberg e.V.	KTM	1'59.808	14 14	9.575 0.458
27	10 Markus SCHORMAIR	GER	-	KTM	2'00.606	11 14	10.373 0.798
28	8 Moritz BENZ	GER	-	KTM	2'01.679	7 14	11.446 1.073
29	2 Nick FILLER	GER	ADAC Hessen-Thüringen e.V.	KTM	2'03.448	10 14	13.215 1.769
30	64 Kyriakos LIOUTAS	GRE	KTM South East Europe	KTM	2'04.685	9 14	14.452 1.237
31	85 Ine KOCKELBERGH	BEL	De Fred	KTM	2'05.157	9 14	14.924 0.472
32	51 Marvin MAISLINGER	AUT	-	KTM	2'05.185	11 14	14.952 0.028
33	98 Rien DEN OUDEN	NED	RDO Racing	KTM	2'08.339	2 6	18.106 3.154
34	74 Jeroen VAN DE VIJFEIJKE	NED	JVV-Engineering	KTM	2'14.483	4 6	24.250 6.144
35	66 Bart MEEKES	NED	-	KTM	2'16.206	4 13	25.973 1.723

Sachsenring



3671 m.

Results and timing service provided by 

Junior

GoPro MOTORRAD GRAND PRIX DEUTSCHLAND

Race

Analysis by Lap

Num				Lap Time				Gap																
Lap 1																								
65	2'00.158			62	2'03.252	17.578		53	1'55.946	2.369	85	2'06.464	1'10.687	1	1'59.841	42.988								
7	2'00.570	0.412		54	2'05.486	19.115		9	1'56.054	2.476	2	2'08.144	1'20.935	88	1'59.870	43.149								
53	2'00.922	0.764		28	2'07.237	20.450		71	1'56.257	3.053	64	2'11.828	1'21.549	3	2'01.674	43.336								
44	2'00.938	0.780		57	2'06.396	21.483		81	1'57.370	6.994	51	2'09.647	1'21.599	18	1'59.674	46.656								
15	2'01.114	0.956		98	2'08.339	22.799		12	1'57.854	7.248	74	2'15.426	1'45.485	67	1'59.753	48.659								
71	2'02.483	2.325		10	2'07.536	24.075		11	1'57.421	7.398	66	2'21.075	1'54.968	62	2'00.335	49.487								
81	2'02.875	2.717		6	2'06.355	25.209		3	2'00.957	19.658	98	3'24.460	2'25.925	52	2'00.414	49.841								
9	2'03.011	2.853		56	2'08.596	25.427		22	2'00.238	19.990				54	2'00.145	50.092								
12	2'03.289	3.131		8	2'09.066	27.769		88	2'02.047	21.398				28	1'58.051	51.171								
11	2'04.036	3.878		64	2'13.313	31.773		50	2'00.094	23.951				57	1'59.684	52.645								
88	2'06.934	6.776		85	2'10.147	33.005		60	1'59.955	24.376				10	2'01.085	1'03.880								
67	2'07.267	7.109		2	2'14.779	36.581		67	2'01.872	25.627				6	2'02.329	1'09.353								
4	2'08.266	8.108		51	2'13.285	37.370		1	2'01.239	25.781				56	2'00.375	1'13.879								
18	2'08.933	8.775		66	2'19.299	46.328		18	2'01.747	26.042				8	2'01.679	1'15.628								
22	2'09.483	9.325		74	2'18.865	46.604		62	2'01.485	26.572				85	2'07.038	1'38.427								
3	2'10.130	9.972		58	3'10.161	2'10.590		52	2'02.451	27.381				2	2'07.604	1'50.518								
1	2'10.169	10.011		Lap 3				54	2'01.233	27.751				51	2'07.687	1'51.207								
52	2'10.353	10.195		65	1'57.391			57	2'01.147	31.842				64	2'06.770	1'51.512								
60	2'11.252	11.094		7	1'58.540	1.646		28	2'01.584	33.264				66	2'18.513	2'45.007								
50	2'11.312	11.154		44	1'57.860	1.689		10	2'03.664	38.795				Lap 8										
28	2'11.810	11.652		15	1'58.069	2.442		6	2'03.289	40.511				4	1'51.184									
54	2'12.226	12.068		4	1'55.231	2.664		56	2'06.222	45.787				65	1'51.933	1.205								
62	2'12.923	12.765		9	1'57.655	2.986		8	2'06.183	46.175				44	1'56.451	7.438								
98	2'13.057	12.899		53	1'58.969	2.987		98	2'15.210	55.184				7	1'54.247	9.728								
57	2'13.684	13.526		71	1'57.670	3.360		85	2'07.794	57.942				53	1'54.616	9.960								
10	2'15.136	14.978		12	1'59.535	5.958		64	2'12.647	1'03.440				15	1'54.276	10.026								
56	2'15.428	15.270		81	1'59.402	6.188		51	2'09.449	1'05.671				71	1'55.795	16.877								
64	2'17.057	16.899		11	1'59.034	6.541		2	2'10.649	1'06.510				9	1'55.521	17.183								
8	2'17.300	17.142		3	2'00.118	15.265		74	2'14.483	1'23.778				81	1'54.001	20.063								
6	2'17.451	17.293		88	2'02.497	15.915		66	2'16.206	1'27.612				12	1'54.559	20.417								
2	2'20.399	20.241		22	1'59.869	16.316		Lap 5				54	2'00.614	41.904	11	1'56.165	23.105							
85	2'21.455	21.297		67	2'03.783	20.319		4	1'53.670					22	1'58.829	46.364								
51	2'22.682	22.524		50	2'01.551	20.421		65	1'54.029	0.310				60	1'59.937	47.972								
66	2'25.626	25.468		18	2'03.799	20.859		44	1'53.855	0.631				50	1'58.770	48.101								
74	2'26.336	26.178		60	2'03.403	20.985		7	1'55.007	2.285				88	2'00.690	52.655								
58	2'59.026	58.868		1	2'02.445	21.106		53	1'54.874	3.524				1	2'01.242	53.046								
Lap 2												3	2'00.118	15.265		9	1'55.620	4.377	52	2'02.389	21.494	2	2'07.021	1'35.391
65	1'58.439			62	2'01.464	21.651		15	1'55.955	4.508				67	1'58.352	55.827								
7	1'58.524	0.497		54	2'01.358	23.082		71	1'56.151	5.485				62	1'59.110	57.413								
44	1'58.879	1.220		57	2'03.167	27.259		11	1'56.510	10.189				54	1'59.084	57.992								
53	1'59.084	1.409		28	2'05.185	28.244		81	1'57.127	10.402				52	1'59.350	58.007								
15	1'59.247	1.764		10	2'05.011	31.695		12	1'57.217	10.746				28	1'58.468	58.455								
9	1'58.308	2.722		6	2'05.968	33.786		22	1'59.404	25.675				57	1'58.567	1'00.028								
71	1'59.195	3.081		56	2'08.093	36.129		3	2'00.926	26.865				10	2'02.503	1'15.199								
12	1'59.122	3.814		98	2'11.130	36.538		88	2'00.868	28.547				6	2'02.779	1'20.948								
81	1'59.899	4.177		8	2'06.178	36.556		50	1'58.688	28.920				56	2'00.523	1'23.218								
4	1'55.155	4.824		85	2'11.098	46.712		60	1'58.679	29.336				8	2'03.967	1'28.411								
11	1'59.459	4.898		64	2'12.975	47.357		1	1'57.931	29.993				85	2'07.321	1'54.564								
88	2'02.472	10.809		2	2'13.235	52.425		18	1'59.587	31.910				2	2'05.607	2'04.941								
3	2'01.005	12.538		51	2'12.807	52.786		67	2'01.362	33.270				51	2'06.405	2'06.428								
22	2'02.952	13.838		74	2'16.646	1'05.859		62	2'00.622	33.475				64	2'06.473	2'06.801								
67	2'05.257	13.927		66	2'19.033	1'07.970		52	2'00.193	33.855				66	2'19.638	3'13.461								
18	2'04.115	14.451		Lap 4				54	2'00.298	34.330				Lap 7										
60	2'02.318	14.973		65	1'56.564			57	2'00.621	38.744				4	1'52.477									
1	2'04.480	16.052		4	1'53.949	0.049		28	1'59.909	39.454				65	1'51.878	0.456								
50	2'03.546	16.261		44	1'55.370	0.495		10	2'01.756	46.832				44	1'53.118	2.171								
52	2'04.740	16.496		7	1'55.915	0.997		6	2'03.063	49.855				53	1'54.425	6.528								
				15	1'56.394	2.272		56	2'03.775	55.843				7	1'55.251	6.665								
								8	2'03.638	56.094				15	1'54.533	6.934								
														71	1'56.359	12.266								
														9	1'57.116	12.846								
														12	1'55.685	17.042								
														81	1'56.200	17.246								
														11	1'56.504	18.124								
														22	1'58.315	38.719								
														60	1'57.110	39.219								
														50	1'58.257	40.515								

 Lapped rider

DORNA DATA PROCESSING TIMING SERVICE DORNA DATA PROCESSING TIMING SERVICE DORNA DATA PROCESSING TIMING SERVICE DORNA DATA PROCESSING TIMING SERVICE DORNA DATA PROCESSING TIMING SERVICE DORNA DATA PROCESSING TIMING SERVICE DORNA DATA PROCESSING TIMING SERVICE DORNA DATA PROCESSING TIMING SERVICE DORNA DATA PROCESSING TIMING SERVICE DORNA DATA PROCESSING TIMING SERVICE DORNA DATA PROCESSING TIMING SERVICE DORNA DATA PROCESSING TIMING SERVICE DORNA DATA PROCESSING TIMING SERVICE DORNA DATA

Num Lap Time Gap

53	1'54.269	12.523	7	1'52.819	15.798	12	1'54.139	37.166	9	1'56.271	47.748
7	1'54.768	12.790	53	1'53.291	15.915	81	1'54.864	37.637	15	1'55.122	53.240
71	1'55.302	20.473	81	1'54.868	28.560	71	1'55.336	38.013	11	1'57.045	1'04.317
9	1'55.878	21.355	71	1'55.459	28.720	9	1'54.856	38.239	60	2'00.201	1'34.398
12	1'53.096	21.807	12	1'55.276	28.950	15	1'54.725	46.687	50	1'58.593	1'37.143
81	1'53.638	21.995	9	1'54.264	29.324	11	1'57.832	51.166	18	1'55.116	1'39.402
11	1'56.271	27.670	11	1'57.168	37.331	60	1'57.527	1'17.463	22	1'59.658	1'39.614
22	1'57.939	52.597	60	1'56.796	1'03.606	50	1'58.657	1'21.578	28	1'55.501	1'40.360
60	1'56.631	52.897	50	1'57.058	1'05.387	22	1'58.733	1'22.111	88	1'58.306	1'44.651
50	1'57.129	53.524	22	1'57.879	1'06.326	18	1'57.706	1'30.960	3	1'57.837	1'45.055
88	1'59.118	1'00.067	88	1'58.911	1'14.081	28	1'57.527	1'31.260	67	1'56.974	1'46.926
1	1'59.760	1'01.100	3	1'59.247	1'17.131	88	1'58.887	1'31.940	62	1'56.974	1'48.838
3	1'59.809	1'01.414	1	1'59.775	1'17.952	3	1'58.671	1'32.330	54	1'57.173	1'48.850
18	1'59.440	1'02.839	18	1'59.135	1'17.995	67	1'58.100	1'34.158	57	1'57.021	1'49.180
67	1'59.369	1'03.490	28	1'57.985	1'18.584	54	1'58.920	1'36.843	1	2'01.929	1'58.952
62	2'00.342	1'06.049	67	2'00.015	1'18.678	57	1'58.880	1'36.969			
28	1'59.789	1'06.538	62	1'58.389	1'19.044	62	1'59.645	1'37.875			
54	2'00.831	1'07.117	54	1'58.336	1'19.561	1	2'00.815	1'38.386			
57	1'59.886	1'08.208	57	1'57.771	1'20.415	52	2'01.819	1'48.781			
52	2'02.038	1'08.339	52	2'00.255	1'26.989	10	2'01.857	2'10.476			
10	2'01.834	1'25.327	10	2'00.606	1'46.098	56	2'00.808	2'15.377			
6	2'01.830	1'31.072	56	2'01.845	1'53.888	6	2'01.336	2'15.708			
56	2'00.798	1'32.310	6	2'01.999	1'54.161	8	2'04.600	2'32.719			
8	2'04.068	1'40.773	8	2'03.920	2'04.994	85	2'07.211	3'13.835			
85	2'05.157	2'08.015	85	2'09.383	2'41.150	2	2'06.177	3'14.327			
2	2'05.073	2'18.308	2	2'05.260	2'43.790	51	2'07.075	3'21.833			
64	2'04.685	2'19.780	64	2'05.819	2'47.796	64	2'06.969	3'22.191			
51	2'06.876	2'21.598	51	2'05.185	2'49.152	66	2'16.976	5'24.511			
66	2'17.579	3'39.334	66	2'17.088	4'30.668						

Lap 10

4	1'51.468	
65	1'50.518	0.768
44	1'54.196	13.661
53	1'53.327	14.382
15	1'53.619	14.471
7	1'53.415	14.737
71	1'56.014	25.019
12	1'55.093	25.432
81	1'54.923	25.450
9	1'56.931	26.818
11	1'55.719	31.921
60	1'57.139	58.568
50	1'58.031	1'00.087
22	1'59.076	1'00.205
88	1'58.329	1'06.928
3	1'59.696	1'09.642
1	2'00.303	1'09.935
67	1'58.399	1'10.421
18	1'59.247	1'10.618
28	1'57.287	1'12.357
62	1'57.832	1'12.413
54	1'57.334	1'12.983
57	1'57.662	1'14.402
52	2'01.621	1'18.492
10	2'03.391	1'37.250
56	2'02.959	1'43.801
6	2'04.316	1'43.920
8	2'03.527	1'52.832
85	2'06.978	2'23.525
2	2'03.448	2'30.288
64	2'05.423	2'33.735
51	2'05.595	2'35.725
66	2'17.472	4'05.338

Lap 11

65	1'50.990	
4	1'51.823	0.065
44	1'53.426	15.329
15	1'52.891	15.604

Lap 12

4	1'50.239	
65	1'50.613	0.309
7	1'51.909	17.403
44	1'52.540	17.565
53	1'52.906	18.517
71	1'55.090	33.506
81	1'55.346	33.602
12	1'55.210	33.856
9	1'55.192	34.212
15	2'17.491	42.791
11	1'57.136	44.163
60	1'57.463	1'10.765
50	1'58.667	1'13.750
22	1'58.185	1'14.207
88	2'00.105	1'23.882
18	1'56.392	1'24.083
3	1'57.661	1'24.488
28	1'56.282	1'24.562
67	1'58.513	1'26.887
1	2'00.752	1'28.400
54	1'59.495	1'28.752
57	1'58.807	1'28.918
62	2'00.319	1'29.059
52	2'01.106	1'37.791
10	2'03.654	1'59.448
6	2'01.344	2'05.201
56	2'01.814	2'05.398
8	2'04.258	2'18.948
85	2'06.607	2'57.453
2	2'05.493	2'58.979
51	2'06.739	3'05.587
64	2'08.559	3'06.051
66	2'18.000	4'58.364

Lap 13

4	1'50.829	
65	1'51.041	0.521
7	1'51.606	18.180
53	1'54.911	22.599

Lap 14

65	1'50.233	
4	1'50.905	0.151
7	1'52.426	19.852
53	1'54.361	26.206
12	1'51.924	38.336
71	1'53.821	41.080
81	1'54.283	41.166
9	1'54.772	42.257
15	1'52.965	48.898
11	1'57.640	58.052
60	1'58.268	1'24.977
50	1'58.506	1'29.330
22	1'59.379	1'30.736
18	1'54.860	1'35.066
28	1'55.133	1'35.639
88	1'55.939	1'37.125
3	1'56.422	1'37.998
67	1'57.328	1'40.732
54	1'56.368	1'42.457
62	1'55.523	1'42.644
57	1'56.724	1'42.939
1	2'00.171	1'47.803
52	2'00.195	1'58.222
10	2'01.212	2'20.934
56	1'57.983	2'22.606
6	1'59.808	2'24.762
8	2'02.037	2'44.002
2	2'05.078	3'28.651
85	2'07.150	3'30.231
51	2'05.800	3'36.879
64	2'07.802	3'39.239

Lap 15

4	1'50.629	
65	1'51.224	0.444
7	1'51.633	20.705
53	1'55.350	30.776
12	1'51.564	39.120
71	1'53.319	43.619
81	1'53.266	43.652

Lapped rider

DORNA DATA PROCESSING TIMING SERVICE DORNA DATA PROCESSING TIMING SERVICE DORNA DATA PROCESSING TIMING SERVICE DORNA DATA PROCESSING TIMING SERVICE DORNA DATA PROCESSING TIMING SERVICE DORNA DATA PROCESSING TIMING SERVICE DORNA DATA PROCESSING TIMING SERVICE DORNA DATA PROCESSING TIMING SERVICE DORNA DATA PROCCESSUS

