

# ADAC MX Masters Ried i.I.

Klasse 1 Masters

HSV Ried 1,890 Km

Practice Even Numbers

08.08.2015 11:00

Practice (30:00 Time) started at 11:15:20

Pos	No.	Name	FNM	Nat/Hometown	Trademark	Entrant / Team	Laps	Best Tm	Diff	In Lap	km/h
1	766	Pascal Rauchenecker	OeAMTC	AUT/ Eitzing	KTM	HSV Ried / COFAIN Racing KTM	9	1:51.947		6	60,779
2	24	Tim Gajser	AMZS	SLO/ MAKOLE	HONDA	HONDA GARIBOLDI	10	1:52.244	0.297	10	60,618
3	2	Gregory Aranda	DMSB	FRA/ Kissing	KAWASAKI	Sturm Racing Team	8	1:54.324	2.377	6	59,515
4	926	Jeremy Delince	FMB	BEL/ Beaufays	HONDA	KMP Honda Repsol Racing Team	9	1:55.018	3.071	9	59,156
5	470	Todd Waters	MA	AUS/Lommel	HUSQVARNA	RED BULL ICEONE HUSQVARNA FACTOF	9	1:55.181	3.234	9	59,072
6	62	Klemen Gercar	AMZS	SLO/ Lukovica	HUSQVARNA	MotoSport Husqvarna	8	1:56.353	4.406	6	58,477
7	156	Angus Heidecke	DMSB	GER/ Delitzsch	KTM	KTM Sarholz Racing Team	10	1:56.877	4.930	10	58,215
8	64	Dominique Thury	DMSB	GER/ Schneeberg	KAWASAKI	Monster Energy Kawasaki Elf Team Pfeil	9	1:57.141	5.194	8	58,084
9	134	Filip Neugebauer	DMSB	CZE/ DIVAKY	KAWASAKI	Monster Energy Kawasaki Elf Team Pfeil	9	1:57.543	5.596	7	57,885
10	430	Valtteri Malin	SML	FIN/ Porvoo	KTM	KTM Motorsport Finland	11	1:57.614	5.667	11	57,850
11	198	Vytautas Bucas	LMSF	LTU/ Siauliai	YAMAHA	TEAM Yamaha STC Racing	10	1:57.994	6.047	9	57,664
12	136	Stefan Kjer Olsen	DMU	DEN/ Sønderborg	KAWASAKI	-	10	1:58.866	6.919	9	57,241
13	312	Chris Gundermann	DMSB	GER/ Straufhain	YAMAHA	TEAM Yamaha STC Racing	9	1:58.961	7.014	9	57,195
14	108	Kornel Nemeth	MAMS	HUN/ Salzweg	KTM	Team HTS KTM	6	1:59.550	7.603	6	56,913
15	414	Erik Hugycz	MAMS	HUN/ Szurdokpuszta	KTM	Team HTS KTM	9	2:00.048	8.101	7	56,677
16	44	Jan Uhlig	DMSB	GER/ Lugau	KAWASAKI	-	10	2:00.651	8.704	6	56,394
17	20	Dario Gianni Dapor	DMSB	GER/ Biebergemü	YAMAHA	ADAC Hessen-Thüringen	6	2:00.812	8.865	6	56,319
18	352	Manuel Bermanschlöge	OeAMTC	AUT/ Taiskirchen	KAWASAKI	Team Ernecker	9	2:01.246	9.299	9	56,117
19	366	Alain Schafer	FMS	SUI/Fribourg	KAWASAKI	HFour-MX Raceland Team	7	2:01.281	9.334	6	56,101
20	48	Andreas Schmidinger	ÖAMTC	AUT/Waldneukircht	HONDA	TEAM MIBAG SCHMIDINGER	9	2:01.551	9.604	8	55,977
21	906	Olivier Davet	FMS	SUI/ Siviriez	HUSQVARNA	STC-Racing Team	7	2:03.565	11.618	5	55,064
22	240	Ladislav Cervenka	ACCR	CZE/ As	KTM	HULHO MX TEAM AS	8	2:03.698	11.751	6	55,005
23	186	Nikolaus Kalina	OeAMTC	AUT/Hennersdorf	KAWASAKI	Damianik Racing Team	10	2:04.176	12.229	8	54,793
24	228	Tomas Lhotsky	ACCR	CZE/ Kynšperk na	KTM	HULHO MX TEAM AS	10	2:05.203	13.256	8	54,344
25	234	Stefan Frank	DMSB	GER/	KAWASAKI		8	2:07.426	15.479	6	53,396
26	36	Michel Kaschny	DMSB	GER/ Borstel-Hoh	KAWASAKI	SH Racing Parts	7	2:09.460	17.513	7	52,557
27	924	Uli Stocker	DMSB	GER/ Altshausen	SUZUKI	-	5	2:10.080	18.133	5	52,306
28	128	Sebastian Buttinger	OeAMTC	AUT/Haag am Ha	HUSQVARNA	HSV-Ried	10	2:13.767	21.820	9	50,865
29	26	Mike Stender	DMSB	GER/ Eutin- Neud	SUZUKI	Team DIGA-Procross				0	-

## Announcements

Weather: sunny 30 degrees  
No. 66 + 26 without transponder

Official Timing [www.camp-company.de](http://www.camp-company.de) / [www.motorsport-events.se](http://www.motorsport-events.se)

Orbits

Timekeeping Meik Wagner:

Clerk of the course Stephan Saring:

Jury President Olaf Noack:

Reg. Nr MX 32/15

[www.mylaps.com](http://www.mylaps.com)

Printed: 08.08.2015 11:48:09

posted at:

h

Licensed to: Motorsport Events



# ADAC MX Masters Ried i.I.

Klasse 1 Masters

HSV Ried 1,890 Km

Practice Even Numbers

08.08.2015 11:00

Practice (30:00 Time) started at 11:15:20

Lap	Time of Day	Lap Tm	S1 Tm	S2 Tm	Lap	Time of Day	Lap Tm	S1 Tm	S2 Tm
<b>(766) Pascal Rauchenecker</b>					<b>(156) Angus Heidecke</b>				
1	11:24:09.847	<b>2:26.275</b>	1:22.101	1:04.174	1	11:24:03.408	<b>2:08.815</b>	1:27.082	41.733
2	11:26:07.213	<b>1:57.366</b>	1:17.779	39.587	2	11:26:09.499	<b>2:06.091</b>	1:25.394	40.697
3	11:28:01.767	<b>1:54.554</b>	1:16.649	37.905	3	11:28:09.845	<b>2:00.346</b>	1:20.937	39.409
4	11:32:20.370	<b>4:18.603</b>	1:38.286	2:40.317	4	11:32:50.816	<b>4:40.971</b>	1:32.400	3:08.571
5	11:36:22.108	<b>4:01.738</b>	1:35.681	2:26.057	5	11:34:48.435	<b>1:57.619</b>	1:18.734	<b>38.885</b>
6	11:38:14.055	<b>1:51.947</b>	<b>1:14.396</b>	<b>37.551</b>	6	11:38:24.093	<b>3:35.658</b>	1:38.377	1:57.281
7	11:42:05.137	<b>3:51.082</b>	1:47.133	2:03.949	7	11:40:34.582	<b>2:10.489</b>	1:26.594	43.895
8	11:44:24.668	<b>2:19.531</b>	1:32.581	46.950	8	11:42:32.414	<b>1:57.832</b>	1:18.534	39.298
9	11:46:40.348	<b>2:15.680</b>	1:28.642	47.038	9	11:45:05.366	<b>2:32.952</b>	1:47.133	45.819
					10	11:47:02.243	<b>1:56.877</b>	<b>1:17.544</b>	39.333
<b>(24) Tim Gajser</b>					<b>(64) Dominique Thury</b>				
1	11:25:37.311	<b>2:14.278</b>	1:28.550	45.728	1	11:25:19.170	<b>2:21.447</b>	1:38.472	42.975
2	11:27:47.798	<b>2:10.487</b>	1:27.642	42.845	2	11:27:48.631	<b>2:29.461</b>	1:44.050	45.411
3	11:29:57.268	<b>2:09.470</b>	1:28.148	41.322	3	11:30:02.086	<b>2:13.455</b>	1:26.268	47.187
4	11:33:14.426	<b>3:17.158</b>	1:33.464	1:43.694	4	11:32:05.816	<b>2:03.730</b>	1:22.640	41.090
5	11:35:08.437	<b>1:54.011</b>	1:15.848	38.163	5	11:34:26.995	<b>2:21.179</b>	1:32.890	48.289
6	11:37:22.501	<b>2:14.064</b>	1:27.097	46.967	6	11:36:25.562	<b>1:58.567</b>	1:19.192	39.375
7	11:39:38.463	<b>2:15.962</b>	1:24.354	51.608	7	11:39:16.222	<b>2:50.660</b>	2:00.999	49.661
8	11:41:31.658	<b>1:53.195</b>	1:15.493	<b>37.702</b>	8	11:41:13.363	<b>1:57.141</b>	<b>1:18.125</b>	<b>39.016</b>
9	11:45:14.017	<b>3:42.359</b>	1:31.990	2:10.369	9	11:46:08.755	<b>4:55.392</b>	1:44.666	3:10.726
10	11:47:06.261	<b>1:52.244</b>	<b>1:14.501</b>	37.743					
<b>(2) Gregory Aranda</b>					<b>(134) Filip Neugebauer</b>				
1	11:24:50.837	<b>2:29.741</b>	1:45.559	44.182	1	11:25:35.136	<b>2:20.008</b>	1:32.212	47.796
2	11:26:59.724	<b>2:08.887</b>	1:26.956	41.931	2	11:27:50.211	<b>2:15.075</b>	1:31.710	43.365
3	11:30:31.375	<b>3:31.651</b>	1:27.802	2:03.849	3	11:30:07.059	<b>2:16.848</b>	1:35.170	41.678
4	11:32:27.491	<b>1:56.116</b>	1:17.850	38.266	4	11:32:09.607	<b>2:02.548</b>	1:22.314	40.234
5	11:38:13.104	<b>5:45.613</b>	1:45.998	3:59.615	5	11:34:43.223	<b>2:33.616</b>	1:49.544	44.072
6	11:40:07.428	<b>1:54.324</b>	<b>1:16.262</b>	<b>38.062</b>	6	11:36:52.064	<b>2:08.841</b>	1:19.356	49.485
7	11:44:34.179	<b>4:26.751</b>	1:58.435	2:28.316	7	11:38:49.607	<b>1:57.543</b>	<b>1:18.065</b>	39.478
8	11:47:46.187	<b>3:12.008</b>	1:40.545	1:31.463	8	11:40:47.299	<b>1:57.692</b>	1:18.558	<b>39.134</b>
					9	11:45:52.649	<b>5:05.350</b>	1:46.937	3:18.413
<b>(926) Jeremy Delince</b>					<b>(430) Valtteri Malin</b>				
1	11:24:44.431	<b>2:13.910</b>	1:30.643	43.267	1	11:24:25.666	<b>2:09.029</b>	1:26.214	42.815
2	11:26:53.551	<b>2:09.120</b>	1:25.215	43.905	2	11:26:28.791	<b>2:03.125</b>	1:22.268	40.857
3	11:29:55.178	<b>3:01.627</b>	1:22.864	1:38.763	3	11:28:32.072	<b>2:03.281</b>	1:22.188	41.093
4	11:31:54.369	<b>1:59.191</b>	1:18.623	40.568	4	11:30:35.039	<b>2:02.967</b>	1:22.097	40.870
5	11:33:52.368	<b>1:57.999</b>	1:17.648	40.351	5	11:33:06.565	<b>2:31.526</b>	1:43.853	47.673
6	11:35:49.919	<b>1:57.551</b>	1:17.720	39.831	6	11:35:06.391	<b>1:59.826</b>	1:20.425	39.401
7	11:40:29.743	<b>4:39.824</b>	1:29.429	3:10.395	7	11:37:28.465	<b>2:22.074</b>	1:34.027	48.047
8	11:42:25.600	<b>1:55.857</b>	1:16.474	39.383	8	11:39:27.120	<b>1:58.655</b>	1:18.519	40.136
9	11:44:20.618	<b>1:55.018</b>	<b>1:15.737</b>	<b>39.281</b>	9	11:41:53.270	<b>2:26.150</b>	1:38.194	47.956
					10	11:43:52.848	<b>1:59.578</b>	1:19.417	40.161
					11	11:45:50.462	<b>1:57.614</b>	<b>1:18.493</b>	<b>39.121</b>
<b>(470) Todd Waters</b>					<b>(198) Vytautas Bucas</b>				
1	11:23:48.806	<b>2:03.988</b>	1:22.619	41.369	1	11:24:18.581	<b>2:20.263</b>	1:33.708	46.555
2	11:25:51.797	<b>2:02.991</b>	1:22.181	40.810	2	11:26:37.820	<b>2:19.239</b>	1:33.575	45.664
3	11:27:52.202	<b>2:00.405</b>	1:18.991	41.414	3	11:28:52.528	<b>2:14.708</b>	1:29.364	45.344
4	11:29:58.709	<b>2:06.507</b>	1:25.380	41.127	4	11:31:00.606	<b>2:08.078</b>	1:24.119	43.959
5	11:31:56.141	<b>1:57.432</b>	1:18.140	39.292	5	11:33:01.528	<b>2:00.922</b>	1:20.388	40.534
6	11:36:13.708	<b>4:17.567</b>	1:25.810	2:51.757	6	11:37:23.576	<b>4:22.048</b>	1:31.511	2:50.537
7	11:42:59.498	<b>6:45.790</b>	1:17.479	5:28.311	7	11:39:47.324	<b>2:23.748</b>	1:35.057	48.691
8	11:44:55.575	<b>1:56.077</b>	1:17.054	39.023	8	11:42:02.243	<b>2:14.919</b>	1:29.796	45.123
9	11:46:50.756	<b>1:55.181</b>	<b>1:16.794</b>	<b>38.387</b>	9	11:44:00.237	<b>1:57.994</b>	<b>1:18.410</b>	<b>39.584</b>
					10	11:46:33.398	<b>2:33.161</b>	1:44.492	48.669
<b>(62) Klemen Geracar</b>					<b>(136) Stefan Kjer Olsen</b>				
1	11:24:54.221	<b>2:20.890</b>	1:34.089	46.801	1	11:24:20.060	<b>2:16.334</b>	1:32.210	44.124
2	11:31:24.820	<b>6:30.599</b>	1:42.014	4:48.585	2	11:26:26.866	<b>2:06.806</b>	1:24.838	41.968
3	11:33:36.526	<b>2:11.706</b>	1:27.780	43.926	3	11:28:27.522	<b>2:00.656</b>	1:20.897	39.759
4	11:35:35.692	<b>1:59.166</b>	1:19.690	39.476	4	11:30:50.327	<b>2:22.805</b>	1:37.745	45.060
5	11:38:02.253	<b>2:26.561</b>	1:35.899	50.662	5	11:32:49.327	<b>1:59.000</b>	1:19.313	<b>39.687</b>
6	11:39:58.606	<b>1:56.353</b>	<b>1:17.007</b>	<b>39.346</b>	6	11:37:25.462	<b>4:36.135</b>	1:45.498	2:50.637
7	11:44:34.792	<b>4:36.186</b>	1:31.675	3:04.511					
8	11:46:42.046	<b>2:07.254</b>	1:22.585	44.669					

Timekeeping Meik Wagner:

Clerk of the course Stephan Saring:

Jury President Olaf Noack:

Reg. Nr MX 32/15


[www.mylaps.com](http://www.mylaps.com)

Printed: 08.08.2015 11:48:41

posted at:

h

Licensed to: Motorsport Events



# ADAC MX Masters Ried i.I.

Klasse 1 Masters

HSV Ried 1,890 Km

Practice Even Numbers

08.08.2015 11:00

Practice (30:00 Time) started at 11:15:20

Lap	Time of Day	Lap Tm	S1 Tm	S2 Tm
7	11:39:40.523	<b>2:15.061</b>	1:31.690	43.371
8	11:42:37.010	<b>2:56.487</b>	2:03.653	52.834
9	11:44:35.876	<b>1:58.866</b>	<b>1:18.701</b>	40.165
10	11:47:09.872	<b>2:33.996</b>	1:41.051	52.945

(312) Chris Gundermann

1	11:25:04.652	<b>2:45.474</b>	1:59.685	45.789
2	11:27:24.652	<b>2:20.000</b>	1:28.704	51.296
3	11:29:27.215	<b>2:02.563</b>	1:21.435	41.128
4	11:31:30.501	<b>2:03.286</b>	1:22.561	40.725
5	11:33:31.304	<b>2:00.803</b>	1:20.723	40.080
6	11:39:29.015	<b>5:57.711</b>	1:49.939	4:07.772
7	11:41:57.333	<b>2:28.318</b>	1:42.848	45.470
8	11:44:26.530	<b>2:29.197</b>	1:36.768	52.429
9	11:46:25.491	<b>1:53.961</b>	<b>1:19.087</b>	<b>39.874</b>

(108) Kornel Nemeth

1	11:25:56.289	<b>2:08.593</b>	1:27.643	40.950
2	11:27:57.795	<b>2:01.506</b>	1:21.660	39.846
3	11:33:25.783	<b>5:27.988</b>	1:53.234	3:34.754
4	11:37:10.056	<b>3:44.273</b>	1:42.555	2:01.718
5	11:42:53.377	<b>5:43.321</b>	1:41.844	4:01.477
6	11:44:52.927	<b>1:59.550</b>	<b>1:20.092</b>	<b>39.458</b>

(414) Erik Hugyecz

1	11:24:29.521	<b>2:19.856</b>	1:34.762	45.094
2	11:26:48.760	<b>2:19.239</b>	1:33.077	46.162
3	11:28:50.749	<b>2:01.989</b>	1:21.244	40.745
4	11:31:23.649	<b>2:32.900</b>	1:46.696	46.204
5	11:33:46.994	<b>2:23.345</b>	1:38.802	44.543
6	11:35:47.681	<b>2:00.687</b>	1:20.679	<b>40.008</b>
7	11:37:47.729	<b>2:00.048</b>	<b>1:19.127</b>	40.921
8	11:43:54.883	<b>6:07.154</b>	2:03.171	4:03.983
9	11:46:15.547	<b>2:20.664</b>	1:34.236	46.428

(44) Jan Uhlig

1	11:24:47.283	<b>2:19.546</b>	1:33.486	46.060
2	11:27:03.962	<b>2:16.679</b>	1:26.442	50.237
3	11:29:09.885	<b>2:05.923</b>	1:24.596	41.327
4	11:32:52.910	<b>3:43.025</b>	1:35.750	2:07.275
5	11:35:02.288	<b>2:09.378</b>	1:26.257	43.121
6	11:37:02.939	<b>2:00.651</b>	<b>1:20.152</b>	<b>40.499</b>
7	11:40:54.194	<b>3:51.255</b>	1:39.881	2:11.374
8	11:43:06.108	<b>2:11.914</b>	1:26.366	45.548
9	11:45:07.176	<b>2:01.068</b>	1:20.414	40.654
10	11:47:47.838	<b>2:40.662</b>	1:46.056	54.606

(20) Dario Gianni Dapor

1	11:24:21.607	<b>2:21.718</b>	1:33.365	48.353
2	11:26:36.122	<b>2:14.515</b>	1:28.676	45.839
3	11:29:51.735	<b>3:15.613</b>	1:36.862	1:38.751
4	11:31:53.296	<b>2:01.561</b>	1:21.067	40.494
5	11:37:56.034	<b>6:02.738</b>	1:45.995	4:16.743
6	11:39:56.846	<b>2:00.312</b>	<b>1:20.752</b>	<b>40.060</b>

(352) Manuel Bermanschläger

1	11:24:23.065	<b>2:29.675</b>	1:34.787	54.888
2	11:26:44.866	<b>2:21.801</b>	1:35.682	46.119
3	11:29:08.729	<b>2:23.863</b>	1:37.363	46.500
4	11:32:22.048	<b>3:13.319</b>	1:32.617	1:40.702
5	11:34:31.948	<b>2:09.900</b>	1:26.064	43.836
6	11:36:34.065	<b>2:02.117</b>	1:21.294	40.823
7	11:41:24.008	<b>4:49.943</b>	1:54.434	2:55.509
8	11:43:45.505	<b>2:21.497</b>	1:35.012	46.485
9	11:45:46.751	<b>2:01.246</b>	<b>1:20.464</b>	<b>40.782</b>

(366) Alain Schafer

1	11:29:24.873	<b>2:52.136</b>	1:57.928	54.208
2	11:31:48.645	<b>2:23.772</b>	1:38.251	45.521
3	11:35:27.871	<b>3:39.226</b>	1:32.372	2:06.854
4	11:37:52.872	<b>2:25.001</b>	1:41.814	43.187
5	11:40:23.908	<b>2:31.036</b>	1:26.046	1:04.990
6	11:42:25.189	<b>2:01.281</b>	<b>1:20.486</b>	<b>40.795</b>
7	11:47:13.014	<b>4:47.825</b>	1:39.782	3:08.043

(48) Andreas Schmidinger

1	11:24:55.516	<b>2:23.348</b>	1:37.320	46.028
2	11:27:21.515	<b>2:25.999</b>	1:37.131	48.868
3	11:29:31.236	<b>2:09.721</b>	1:27.797	41.924
4	11:31:35.560	<b>2:04.324</b>	1:23.184	41.140
5	11:33:38.296	<b>2:02.736</b>	1:22.433	<b>40.303</b>
6	11:35:40.773	<b>2:02.477</b>	1:21.687	40.790
7	11:42:06.675	<b>6:25.902</b>	1:48.198	4:37.704
8	11:44:08.226	<b>2:01.551</b>	<b>1:21.157</b>	40.394
9	11:47:29.292	<b>3:21.066</b>	1:52.516	1:28.550

(906) Olivier Davet

1	11:24:00.342	<b>2:13.373</b>	1:30.619	42.754
2	11:27:00.030	<b>2:59.688</b>	1:25.209	1:34.479
3	11:29:39.193	<b>2:39.163</b>	1:53.913	45.250
4	11:31:47.728	<b>2:08.535</b>	1:24.879	43.656
5	11:33:51.293	<b>2:03.565</b>	1:22.900	<b>40.665</b>
6	11:37:38.623	<b>3:47.330</b>	1:41.559	2:05.771
7	11:39:42.215	<b>2:03.592</b>	<b>1:22.100</b>	41.492

(240) Ladislav Cervenka

1	11:24:34.171	<b>2:20.956</b>	1:34.125	46.831
2	11:27:13.226	<b>2:39.055</b>	1:25.722	1:13.333
3	11:29:19.382	<b>2:06.156</b>	1:23.921	42.235
4	11:32:03.388	<b>2:44.006</b>	1:47.983	56.023
5	11:35:33.560	<b>3:30.172</b>	1:37.847	1:52.325
6	11:37:37.258	<b>2:03.698</b>	<b>1:22.526</b>	<b>41.172</b>
7	11:43:11.848	<b>5:34.590</b>	1:40.838	3:53.752
8	11:46:07.022	<b>2:55.174</b>	1:57.922	57.252

(186) Nikolaus Kalina


1	11:24:43.966	<b>2:19.418</b>	1:34.670	44.748
2	11:26:55.793	<b>2:11.827</b>	1:28.231	43.596
3	11:29:05.901	<b>2:10.108</b>	1:27.022	43.086
4	11:31:11.778	<b>2:05.877</b>	1:23.884	41.993
5	11:33:16.386	<b>2:04.608</b>	1:23.159	41.449
6	11:37:06.187	<b>3:49.801</b>	1:56.050	1:53.751
7	11:39:45.179	<b>2:38.992</b>	1:49.822	49.170
8	11:41:49.355	<b>2:04.176</b>	1:23.061	<b>41.115</b>
9	11:43:58.596	<b>2:09.241</b>	<b>1:22.195</b>	47.046
10	11:47:15.110	<b>3:16.514</b>	2:26.223	50.291

(228) Tomas Lhotsky

1	11:24:56.986	<b>2:28.326</b>	1:42.955	45.371
2	11:27:18.635	<b>2:21.649</b>	1:37.949	43.700
3	11:29:34.065	<b>2:15.430</b>	1:32.407	43.023
4	11:31:46.498	<b>2:12.433</b>	1:26.309	46.124
5	11:35:39.144	<b>3:52.646</b>	1:38.879	2:13.767
6	11:37:50.543	<b>2:11.399</b>	1:27.352	44.047
7	11:40:16.459	<b>2:25.916</b>	1:25.600	1:00.316
8	11:42:21.662	<b>2:05.203</b>	<b>1:23.403</b>	<b>41.800</b>
9	11:45:01.796	<b>2:40.134</b>	1:46.218	53.916
10	11:47:41.907	<b>2:40.111</b>	1:53.316	46.795

(234) Stefan Frank

1	11:24:51.619	<b>2:36.367</b>	1:43.067	53.300
2	11:27:33.445	<b>2:41.826</b>	1:58.731	43.095



# ADAC MX Masters Ried i.I.

Klasse 1 Masters

HSV Ried 1,890 Km

Practice Even Numbers

08.08.2015 11:00

Practice (30:00 Time) started at 11:15:20

Lap	Time of Day	Lap Tm	S1 Tm	S2 Tm
3	11:29:42.515	2:09.070	1:26.380	42.690
4	11:34:10.235	4:27.720	1:55.426	2:32.294
5	11:36:23.765	2:13.530	1:28.865	44.665
6	11:38:31.191	2:07.426	1:24.319	43.107
7	11:41:19.739	2:48.548	1:54.025	54.523
8	11:46:46.465	5:26.726	2:14.968	3:11.758

(36) Michel Kaschny

Lap	Time of Day	Lap Tm	S1 Tm	S2 Tm
1	11:24:30.909	2:20.064	1:34.434	45.630
2	11:26:51.549	2:20.640	1:35.507	45.133
3	11:30:09.849	3:18.300	1:33.886	1:44.414
4	11:32:34.255	2:24.406	1:38.362	46.044
5	11:34:50.803	2:16.548	1:28.870	47.678
6	11:37:15.219	2:24.416	1:41.087	43.329
7	11:39:24.679	2:09.460	1:25.798	43.662

(924) Uli Stocker

Lap	Time of Day	Lap Tm	S1 Tm	S2 Tm
1	11:24:53.910	2:31.638	1:45.606	46.032
2	11:27:07.058	2:13.148	1:29.141	44.007
3	11:32:23.339	5:16.281	1:29.025	3:47.256
4	11:34:34.106	2:10.767	1:27.450	43.317
5	11:36:44.186	2:10.080	1:27.126	42.954

(128) Sebastian Buttiger

Lap	Time of Day	Lap Tm	S1 Tm	S2 Tm
1	11:24:24.916	2:18.647	1:34.013	44.634
2	11:26:50.639	2:25.723	1:39.450	46.273
3	11:29:27.083	2:36.444	1:41.363	55.081
4	11:31:58.501	2:31.418	1:43.078	48.340
5	11:34:34.050	2:35.549	1:46.784	48.765
6	11:36:57.204	2:23.154	1:40.329	42.825
7	11:39:25.556	2:28.352	1:42.630	45.722
8	11:42:41.173	3:15.617	1:54.779	1:20.838
9	11:44:54.940	2:13.767	1:29.094	44.673
10	11:47:32.396	2:37.456	1:49.657	47.799



# ADAC MX Masters Ried i.I.

Klasse 1 Masters

HSV Ried 1,890 Km

Practice Odd Numbers

08.08.2015 11:35

Practice (30:00 Time) started at 11:49:41

Pos	No.	Name	FNM	Nat/Hometown	Trademark	Entrant / Team	Laps	Best Tm	Diff	In Lap	km/h
1	259	Glenn Coldenhoff	KNMV	NED/ CT Heesch	SUZUKI	Team Rockstar Energy Suzuki Europe	10	1:53.308		9	60,049
2	91	Jeremy Seewer	FMS	SUI/ Bülach	SUZUKI	Team Rockstar Energy Suzuki Europe	10	1:54.288	0.980	8	59,534
3	909	Lukas Neuraüter	OeAMTC	AUT/ Sautens	KTM	COFAIN Racing KTM	9	1:54.791	1.483	7	59,273
4	221	Sullivan Jaulin	DMSB	FRA/ St Quentin L	SUZUKI	Team Castrol Power1 Suzuki Moto-Base	9	1:55.411	2.103	9	58,955
5	997	Nathan Watson	ACU	GBR/ Nottingham	HUSQVARNA	RED BULL ICEONE HUSQVARNA FACTOF	11	1:55.926	2.618	8	58,693
6	727	Boris Maillard	DMSB	FRA/ GIGNAC	KAWASAKI	Monster Energy Kawasaki Elf Team Pfeil	9	1:56.152	2.844	8	58,578
7	5	Kevin Wouts	DMSB	BEL/ HOBOKEN	KTM	FMX4EVER/ G.B.R Team	9	1:57.292	3.984	9	58,009
8	61	Thomas Kjer Olsen	DMU	DEN/ Sønderborg	KTM	Bodo Schmidt Motorsport	10	1:57.425	4.117	7	57,943
9	149	Dennis Ullrich	DMSB	GER/ Wallerfanger	SUZUKI	Team Castrol Power1 Suzuki Moto-Base	11	1:57.456	4.148	8	57,928
10	29	Henry Jacobi	DMSB	GER/ Bad Sulza	KTM	KTM Sarholz Racing Team	9	1:57.677	4.369	7	57,819
11	521	Bence Szvoboda	MAMS	HUN/ Balatonbereg	KTM	Team HTS KTM	9	1:57.859	4.551	8	57,730
12	249	Nikolaj Larsen	DMU	DEN/ Naestved	HUSQVARNA	Jimmy Joe Husqvarna	10	1:57.971	4.663	10	57,675
13	75	Peter Irt	AMZS	SLO/ Ljubljana-Po	HUSQVARNA	Husqvarna Maurer Racing	10	1:58.027	4.719	8	57,648
14	71	Christian Brockel	DMSB	GER/ Petershagen	KTM	KTM GST Berlin Racing	8	1:58.073	4.765	6	57,625
15	37	Rudolf Weschta	ACCR	CZE/ Stribro	SUZUKI	-	10	1:58.419	5.111	9	57,457
16	193	Jaromir Romancik	DMSB	CZE/ Liberec	SUZUKI	-	9	1:59.415	6.107	8	56,978
17	49	Günter Schmidinger	OeAMTC	AUT/ Waldneukirc	HONDA	Team Mibag Honda Schmidinger	9	2:00.137	6.829	8	56,635
18	167	Stuart Edmonds	MCUI	IRL/ Dublin	HONDA	KMP Honda Repsol Racing Team	10	2:00.143	6.835	8	56,633
19	161	Lars Reuther	DMSB	GER/ Pleidelsheim	KTM	Reuther Motocross	8	2:01.953	8.645	7	55,792
20	941	Jeffrey Meurs	KNMV	NED/ Heilbronn	SUZUKI	Suzuki Reinecke	10	2:02.758	9.450	7	55,426
21	795	Mark Szoke	MAMS	HUN/ Budapest	SUZUKI	-	10	2:02.777	9.469	8	55,418
22	263	David Kraus	OeAMTC	AUT/Offenhausen	KTM	KTM Team Zweirad Reitbauer	9	2:03.646	10.338	6	55,028
23	265	Christoph Heinz	OeAMTC	AUT/kasten	HUSQVARNA	Team Damianik	9	2:03.851	10.543	8	54,937
24	981	Maik Schaller	DMSB	GER/ Rudersberg	KTM	KTM Kosak Racing Team	8	2:04.060	10.752	4	54,844
25	349	Vincent Sella	FMS	SUI/Brot-Plamboz	KAWASAKI	HFfour-MX Raceland	10	2:04.324	11.016	10	54,728
26	21	Mathias Jörgensen	DMSB	DEN/ Bjerge	SUZUKI	KMP-Honda-Rapsol-Racing-Team	9	2:04.805	11.497	7	54,517
27	159	Tobias Linke	DMSB	GER/ Berlin	KAWASAKI	Monster Energy Kawasaki Elf Team Pfeil	9	2:05.169	11.861	8	54,359
28	327	Patrick Wimmer	OeAMTC	AUT/Schiedelberg	KTM	Mx Greenergy willhaben.at	8	2:06.742	13.434	8	53,684
29	191	Marcel Reuther	DMSB	GER/ Pleidelsheim	KTM	-	9	2:07.302	13.994	9	53,448
30	787	Thorsten Lindenmeyer	DMSB	GER/ Gaildorf	KAWASAKI	-	9	2:08.347	15.039	8	53,013
31	383	Peter Hudak	SMF	SVK/Matuskovo	KTM	-	9	2:08.386	15.078	8	52,996
32	55	Patrik Bender	DMSB	GER/ Biebertal	KTM	KTM Sarholz Racing Team	5	2:09.686	16.378	5	52,465
33	869	Daniel Köder	DMSB	GER/ Mittelfischach	KAWASAKI	-	9	2:10.523	17.215	8	52,129
34	791	Lutz Beste	DMSB	GER/Forst	HONDA	KMP-Honda-Repsol-Racing	9	2:12.043	18.735	8	51,529
35	421	Thomas Berger	DMSB	GER/ Wörth	YAMAHA	Houseofcross/allin.mx	5	2:16.674	23.366	4	49,783

## Announcements

Weather: sunny 31 degrees

No. 161 + 191 has charge transponder / low battery

Official Timing [www.camp-company.de](http://www.camp-company.de) / [www.motorsport-events.se](http://www.motorsport-events.se)

Orbits

Timekeeping Meik Wagner:

Clerk of the course Stephan Saring:

Jury President Olaf Noack:

Reg. Nr MX 32/15

[www.mylaps.com](http://www.mylaps.com)

Licensed to: Motorsport Events

Printed: 08.08.2015 12:22:54

posted at:

h



# ADAC MX Masters Ried i.I.

Klasse 1 Masters

HSV Ried 1,890 Km

Practice Odd Numbers

08.08.2015 11:35

Practice (30:00 Time) started at 11:49:41

Lap	Time of Day	Lap Tm	S1 Tm	S2 Tm
<b>(259) Glenn Coldenhoff</b>				
1	11:58:21.830	<b>2:16.410</b>	1:29.838	46.572
2	12:00:33.941	<b>2:12.111</b>	1:30.211	41.900
3	12:02:36.742	<b>2:02.801</b>	1:20.870	41.931
4	12:04:43.969	<b>2:07.227</b>	1:22.181	45.046
5	12:06:38.319	<b>1:54.350</b>	1:15.821	38.529
6	12:11:00.857	<b>4:22.538</b>	1:38.341	2:44.197
7	12:13:22.821	<b>2:21.964</b>	1:36.056	45.908
8	12:15:40.078	<b>2:17.257</b>	1:30.218	47.039
9	12:17:33.386	<b>1:53.308</b>	<b>1:15.224</b>	<b>38.084</b>
10	12:22:12.452	<b>4:39.066</b>	1:35.538	3:03.528

<b>(91) Jeremy Seewer</b>				
1	11:58:24.941	<b>2:15.606</b>	1:28.823	46.783
2	12:00:31.208	<b>2:06.267</b>	1:24.728	41.539
3	12:02:31.311	<b>2:00.103</b>	1:20.186	39.917
4	12:06:46.787	<b>4:15.476</b>	1:20.168	2:55.308
5	12:09:01.227	<b>2:14.440</b>	1:28.528	45.912
6	12:10:56.312	<b>1:55.085</b>	1:16.541	<b>38.544</b>
7	12:14:31.113	<b>3:34.801</b>	1:32.091	2:02.710
8	12:16:25.401	<b>1:54.288</b>	<b>1:15.629</b>	38.659
9	12:18:45.614	<b>2:20.213</b>	1:32.299	47.914
10	12:20:58.107	<b>2:12.493</b>	1:15.728	56.765

<b>(909) Lukas Neurauder</b>				
1	11:59:59.347	<b>2:52.058</b>	1:26.632	1:25.426
2	12:02:07.307	<b>2:07.960</b>	1:25.011	42.949
3	12:04:04.464	<b>1:57.157</b>	1:16.904	40.253
4	12:07:21.265	<b>3:16.801</b>	1:28.077	1:48.724
5	12:09:34.275	<b>2:13.010</b>	1:23.652	49.358
6	12:11:44.902	<b>2:10.627</b>	1:21.141	49.486
7	12:13:39.693	<b>1:54.791</b>	<b>1:15.381</b>	<b>39.410</b>
8	12:17:28.042	<b>3:48.349</b>	1:41.107	2:07.242
9	12:19:43.613	<b>2:15.571</b>	1:28.539	47.032

<b>(221) Sullivan Jaulin</b>				
1	11:59:26.684	<b>2:19.691</b>	1:36.494	43.197
2	12:01:33.665	<b>2:06.981</b>	1:23.492	43.489
3	12:03:45.370	<b>2:11.705</b>	1:26.213	45.492
4	12:07:10.475	<b>3:25.105</b>	1:18.688	2:06.417
5	12:09:07.652	<b>1:57.177</b>	1:16.961	40.216
6	12:11:04.418	<b>1:56.766</b>	1:17.802	38.964
7	12:16:16.829	<b>5:12.411</b>	1:40.187	3:32.224
8	12:18:21.594	<b>2:04.765</b>	1:19.320	45.445
9	12:20:17.005	<b>1:55.411</b>	<b>1:16.517</b>	<b>38.894</b>

<b>(997) Nathan Watson</b>				
1	11:58:49.377	<b>2:15.662</b>	1:31.862	43.800
2	12:00:59.116	<b>2:09.739</b>	1:26.853	42.886
3	12:03:10.636	<b>2:11.520</b>	1:27.136	44.384
4	12:05:25.257	<b>2:14.621</b>	1:33.496	41.125
5	12:07:47.333	<b>2:22.076</b>	1:31.719	50.357
6	12:09:46.612	<b>1:59.279</b>	1:18.521	40.758
7	12:12:07.386	<b>2:20.774</b>	1:34.670	46.104
8	12:14:03.312	<b>1:55.926</b>	<b>1:16.984</b>	<b>38.942</b>
9	12:17:21.477	<b>3:18.165</b>	1:41.492	1:36.673
10	12:19:34.315	<b>2:12.838</b>	1:28.694	44.144
11	12:21:30.944	<b>1:56.629</b>	1:17.190	39.439

<b>(727) Boris Maillard</b>				
1	11:59:21.980	<b>2:11.602</b>	1:30.148	41.454
2	12:01:28.783	<b>2:06.803</b>	1:24.160	42.643
3	12:04:06.079	<b>2:37.296</b>	1:24.250	1:13.046
4	12:07:43.826	<b>3:37.747</b>	1:46.960	1:50.787
5	12:09:43.940	<b>2:00.114</b>	1:19.767	40.347

6	12:11:41.360	<b>1:57.420</b>	1:18.217	39.203
7	12:14:16.310	<b>2:34.950</b>	1:37.373	57.577
8	12:16:12.462	<b>1:56.152</b>	<b>1:17.110</b>	<b>39.042</b>
9	12:21:39.786	<b>5:27.324</b>	1:53.567	3:33.757

<b>(5) Kevin Wouts</b>				
1	12:00:10.713	<b>2:13.764</b>	1:30.995	42.769
2	12:02:16.484	<b>2:05.771</b>	1:24.128	41.643
3	12:04:17.900	<b>2:01.416</b>	1:20.326	41.090
4	12:06:31.409	<b>2:13.509</b>	1:25.450	48.059
5	12:13:08.931	<b>6:37.522</b>	1:56.061	4:41.461
6	12:15:11.732	<b>2:02.801</b>	1:22.144	40.657
7	12:17:09.668	<b>1:57.936</b>	1:18.174	<b>39.762</b>
8	12:19:36.034	<b>2:26.366</b>	1:38.704	47.662
9	12:21:33.326	<b>1:57.292</b>	<b>1:17.114</b>	40.178

<b>(61) Thomas Kjer Olsen</b>				
1	11:59:54.288	<b>2:20.403</b>	1:34.870	45.533
2	12:02:08.528	<b>2:14.240</b>	1:26.843	47.397
3	12:04:27.351	<b>2:18.823</b>	1:36.485	42.338
4	12:06:29.171	<b>2:01.820</b>	1:20.060	41.760
5	12:08:28.090	<b>1:58.919</b>	1:19.179	39.740
6	12:10:45.666	<b>2:17.576</b>	1:32.922	44.654
7	12:12:43.091	<b>1:57.425</b>	<b>1:17.783</b>	<b>39.642</b>
8	12:16:40.686	<b>3:57.595</b>	1:36.821	2:20.774
9	12:18:38.251	<b>1:57.565</b>	1:17.897	39.668
10	12:21:05.300	<b>2:27.049</b>	1:35.213	51.836

<b>(149) Dennis Ullrich</b>				
1	11:59:57.932	<b>2:20.606</b>	1:34.518	46.088
2	12:02:11.077	<b>2:13.145</b>	1:25.610	47.535
3	12:04:20.456	<b>2:09.379</b>	1:24.494	44.885
4	12:06:35.371	<b>2:14.915</b>	1:25.808	49.107
5	12:08:36.166	<b>2:00.795</b>	1:20.457	40.338
6	12:10:48.848	<b>2:12.682</b>	1:27.657	45.025
7	12:12:58.601	<b>2:09.753</b>	1:27.531	42.222
8	12:14:56.057	<b>1:57.456</b>	1:17.922	<b>39.534</b>
9	12:17:13.306	<b>2:17.249</b>	1:28.277	48.972
10	12:19:26.563	<b>2:13.257</b>	1:29.109	44.148
11	12:21:24.971	<b>1:58.408</b>	<b>1:17.796</b>	40.612

<b>(29) Henry Jacobi</b>				
1	11:59:36.875	<b>2:22.067</b>	1:34.540	47.527
2	12:01:56.495	<b>2:19.620</b>	1:33.673	45.947
3	12:04:09.262	<b>2:12.767</b>	1:22.698	50.069
4	12:06:09.283	<b>2:00.021</b>	1:19.446	40.575
5	12:08:07.896	<b>1:58.613</b>	1:18.027	40.586
6	12:10:47.601	<b>2:39.705</b>	1:49.502	50.203
7	12:12:45.278	<b>1:57.677</b>	<b>1:17.821</b>	<b>39.856</b>
8	12:17:32.911	<b>4:47.633</b>	1:47.926	2:59.707
9	12:20:10.595	<b>2:37.684</b>	1:29.763	1:07.921

<b>(521) Bence Szvoboda</b>				
1	11:59:24.551	<b>2:20.589</b>	1:33.388	47.201
2	12:01:41.134	<b>2:16.583</b>	1:22.967	53.616
3	12:03:58.253	<b>2:17.119</b>	1:25.809	51.310
4	12:05:57.177	<b>1:58.924</b>	1:18.849	40.075
5	12:10:27.718	<b>4:30.541</b>	1:40.157	2:50.384
6	12:12:26.645	<b>1:58.927</b>	1:18.889	<b>40.038</b>
7	12:16:21.194	<b>3:54.549</b>	1:18.581	2:35.968
8	12:18:19.053	<b>1:57.859</b>	<b>1:17.720</b>	40.139
9	12:21:04.374	<b>2:45.321</b>	1:47.737	57.584

<b>(249) Nikolaj Larsen</b>				
1	12:00:01.146	<b>2:16.391</b>	1:31.411	44.980
2	12:02:09.505	<b>2:08.359</b>	1:24.919	43.440



# ADAC MX Masters Ried i.I.

Klasse 1 Masters

HSV Ried 1,890 Km

Practice Odd Numbers

08.08.2015 11:35

Practice (30:00 Time) started at 11:49:41

Lap	Time of Day	Lap Tm	S1 Tm	S2 Tm
3	12:04:22.133	<b>2:12.628</b>	1:29.789	42.839
4	12:06:32.243	<b>2:10.110</b>	1:26.852	43.258
5	12:08:34.445	<b>2:02.202</b>	1:21.103	41.099
6	12:10:34.461	<b>2:00.016</b>	1:19.709	<b>40.307</b>
7	12:14:58.153	<b>4:23.692</b>	1:27.070	2:56.622
8	12:16:56.680	<b>1:58.527</b>	1:18.184	40.343
9	12:19:28.124	<b>2:31.444</b>	1:37.720	53.724
10	12:21:26.095	<b>1:57.971</b>	<b>1:17.596</b>	40.375

(75) Peter Irt

1	11:58:55.114	<b>2:17.031</b>	1:31.203	45.828
2	12:01:02.844	<b>2:07.730</b>	1:25.105	42.625
3	12:03:12.177	<b>2:09.333</b>	1:24.597	44.736
4	12:05:14.442	<b>2:02.265</b>	1:20.730	41.535
5	12:08:01.050	<b>2:46.608</b>	1:28.035	1:18.573
6	12:10:09.453	<b>2:08.403</b>	1:24.125	44.278
7	12:12:09.325	<b>1:59.872</b>	1:18.875	40.997
8	12:14:07.352	<b>1:58.027</b>	<b>1:17.488</b>	40.539
9	12:19:01.590	<b>4:54.238</b>	1:34.387	3:19.851
10	12:21:00.403	<b>1:58.813</b>	1:18.299	<b>40.514</b>

(71) Christian Brockel

1	11:59:45.576	<b>2:15.960</b>	1:32.096	43.864
2	12:01:49.081	<b>2:03.505</b>	1:22.094	41.411
3	12:03:51.141	<b>2:02.060</b>	1:19.642	42.418
4	12:07:55.806	<b>4:04.665</b>	1:39.314	2:25.351
5	12:10:36.948	<b>2:41.142</b>	1:46.562	54.580
6	12:12:35.021	<b>1:58.073</b>	<b>1:18.106</b>	<b>39.967</b>
7	12:16:45.594	<b>4:10.573</b>	1:30.748	2:39.825
8	12:19:44.928	<b>2:59.334</b>	1:34.438	1:24.896

(37) Rudolf Weschta

1	11:58:42.668	<b>2:17.667</b>	1:33.474	44.193
2	12:00:55.584	<b>2:12.916</b>	1:31.089	41.827
3	12:03:01.737	<b>2:06.153</b>	1:23.519	42.634
4	12:05:23.396	<b>2:21.659</b>	1:28.736	52.923
5	12:07:27.621	<b>2:04.225</b>	1:22.793	41.432
6	12:10:53.160	<b>3:25.539</b>	1:37.628	1:47.911
7	12:13:25.449	<b>2:32.289</b>	1:33.910	58.379
8	12:15:41.524	<b>2:16.075</b>	1:23.048	53.027
9	12:17:39.943	<b>1:58.419</b>	<b>1:18.188</b>	<b>40.231</b>
10	12:20:12.329	<b>2:32.386</b>	1:41.695	50.691

(193) Jaromir Romancik

1	11:58:39.542	<b>2:16.264</b>	1:32.171	44.093
2	12:00:54.470	<b>2:14.928</b>	1:31.402	43.526
3	12:03:21.799	<b>2:27.329</b>	1:42.574	44.755
4	12:05:27.675	<b>2:05.876</b>	1:24.244	41.632
5	12:07:39.516	<b>2:11.841</b>	1:26.439	45.402
6	12:09:40.068	<b>2:00.552</b>	1:19.579	40.973
7	12:14:33.024	<b>4:52.956</b>	1:45.495	3:07.461
8	12:16:32.439	<b>1:59.415</b>	<b>1:18.644</b>	<b>40.771</b>
9	12:19:52.428	<b>3:19.989</b>	1:35.702	1:44.287

(49) Günter Schmidinger

1	11:59:42.857	<b>2:15.452</b>	1:31.063	44.389
2	12:02:01.269	<b>2:18.412</b>	1:31.267	47.145
3	12:04:05.490	<b>2:04.221</b>	1:21.937	42.284
4	12:06:09.760	<b>2:04.270</b>	1:22.067	42.203
5	12:10:15.979	<b>4:06.219</b>	1:43.132	2:23.087
6	12:12:48.726	<b>2:32.747</b>	1:43.826	48.921
7	12:14:49.810	<b>2:01.084</b>	1:20.641	40.443
8	12:16:49.947	<b>2:00.137</b>	<b>1:19.782</b>	<b>40.355</b>
9	12:20:16.010	<b>3:26.063</b>	1:49.197	1:36.866

(167) Stuart Edmonds

1	11:58:41.466	<b>2:19.920</b>	1:34.934	44.986
2	12:00:56.401	<b>2:14.935</b>	1:30.799	44.136
3	12:03:04.402	<b>2:08.001</b>	1:25.331	42.670
4	12:05:24.584	<b>2:20.182</b>	1:27.223	52.959
5	12:07:29.004	<b>2:04.420</b>	1:23.265	41.155
6	12:11:16.969	<b>3:47.965</b>	1:37.671	2:10.294
7	12:13:41.737	<b>2:24.768</b>	1:38.016	46.752
8	12:15:44.514	<b>2:02.777</b>	1:21.882	<b>40.895</b>
9	12:17:48.008	<b>2:03.494</b>	<b>1:20.964</b>	42.530
10	12:20:13.535	<b>2:25.527</b>	1:34.372	51.155

Lap	Time of Day	Lap Tm	S1 Tm	S2 Tm
1	11:58:26.550	<b>2:14.302</b>	1:28.352	45.950
2	12:00:37.010	<b>2:10.460</b>	1:27.482	42.978
3	12:04:12.669	<b>3:35.659</b>	1:28.772	2:06.887
4	12:06:21.082	<b>2:08.413</b>	1:24.797	43.616
5	12:08:21.807	<b>2:00.725</b>	1:20.757	<b>39.968</b>
6	12:10:49.971	<b>2:28.164</b>	1:42.491	45.673
7	12:13:00.935	<b>2:10.964</b>	1:27.663	43.301
8	12:15:01.078	<b>2:00.143</b>	<b>1:19.529</b>	40.614
9	12:17:24.748	<b>2:23.670</b>	1:39.356	44.314
10	12:19:50.236	<b>2:25.488</b>	1:36.393	49.095

(161) Lars Reuther

1	11:59:05.620	<b>2:15.763</b>	1:32.495	43.268
2	12:01:45.693	<b>2:40.073</b>	1:32.728	1:07.345
3	12:04:46.109	<b>3:00.416</b>	2:16.251	44.165
4	12:08:09.379	<b>3:23.270</b>	1:43.380	1:39.890
5	12:10:12.421	<b>2:03.042</b>	1:21.891	<b>41.151</b>
6	12:13:24.425	<b>3:12.004</b>	1:55.796	1:16.208
7	12:15:26.378	<b>2:01.953</b>	<b>1:20.634</b>	41.319
8	12:21:03.305	<b>5:36.927</b>	1:50.184	3:46.743

(941) Jeffrey Meurs

1	11:58:54.029	<b>2:26.177</b>	1:37.975	48.202
2	12:01:34.006	<b>2:39.977</b>	1:49.111	50.866
3	12:03:48.868	<b>2:14.862</b>	1:29.733	45.129
4	12:06:36.393	<b>2:47.525</b>	1:52.519	55.006
5	12:08:45.514	<b>2:09.121</b>	1:26.348	42.773
6	12:12:16.763	<b>3:31.249</b>	1:30.424	2:00.825
7	12:14:19.521	<b>2:02.758</b>	<b>1:21.505</b>	<b>41.253</b>
8	12:16:25.577	<b>2:06.056</b>	1:23.069	42.987
9	12:18:54.648	<b>2:29.071</b>	1:38.514	50.557
10	12:21:11.453	<b>2:16.805</b>	1:31.173	45.632

(795) Mark Szoke

1	11:58:41.466	<b>2:19.920</b>	1:34.934	44.986
2	12:00:56.401	<b>2:14.935</b>	1:30.799	44.136
3	12:03:04.402	<b>2:08.001</b>	1:25.331	42.670
4	12:05:24.584	<b>2:20.182</b>	1:27.223	52.959
5	12:07:29.004	<b>2:04.420</b>	1:23.265	41.155
6	12:11:16.969	<b>3:47.965</b>	1:37.671	2:10.294
7	12:13:41.737	<b>2:24.768</b>	1:38.016	46.752
8	12:15:44.514	<b>2:02.777</b>	1:21.882	<b>40.895</b>
9	12:17:48.008	<b>2:03.494</b>	<b>1:20.964</b>	42.530
10	12:20:13.535	<b>2:25.527</b>	1:34.372	51.155

(263) David Kraus

1	11:58:32.656	<b>2:15.632</b>	1:31.663	43.969
2	12:00:43.468	<b>2:10.812</b>	1:26.689	44.123
3	12:03:50.842	<b>3:07.374</b>	1:33.020	1:34.354
4	12:05:58.213	<b>2:07.371</b>	1:24.978	42.393
5	12:09:45.995	<b>3:47.782</b>	1:28.379	2:19.403
6	12:11:49.641	<b>2:03.646</b>	<b>1:22.645</b>	<b>41.001</b>
7	12:17:00.407	<b>5:10.766</b>	1:46.967	3:23.799
8	12:19:08.942	<b>2:08.535</b>	1:24.086	44.449
9	12:21:13.605	<b>2:04.663</b>	1:22.770	41.893

(265) Christoph Heinz

1	11:59:04.143	<b>2:22.620</b>	1:38.051	44.569
2	12:01:20.103	<b>2:15.960</b>	1:30.935	45.025
3	12:03:37.344	<b>2:17.241</b>	1:31.264	45.977
4	12:05:44.487	<b>2:07.143</b>	1:25.275	41.868
5	12:07:48.483	<b>2:03.996</b>	<b>1:22.671</b>	41.325
6	12:12:38.347	<b>4:49.864</b>	1:50.158	2:59.706
7	12:15:03.282	<b>2:24.935</b>	1:40.254	44.681
8	12:17:07.133	<b>2:03.851</b>	1:22.737	<b>41.114</b>
9	12:19:44.944	<b>2:37.811</b>	1:45.665	52.146

Timekeeping Meik Wagner:

Clerk of the course Stephan Saring:

Jury President Olaf Noack:

Reg. Nr MX 32/15

[www.mylaps.com](http://www.mylaps.com)

Printed: 08.08.2015 12:23:22

posted at: h

Licensed to: Motorsport Events



# ADAC MX Masters Ried i.I.

Klasse 1 Masters

HSV Ried 1,890 Km

Practice Odd Numbers

08.08.2015 11:35

Practice (30:00 Time) started at 11:49:41

Lap	Time of Day	Lap Tm	S1 Tm	S2 Tm
<b>(981) Maik Schaller</b>				
1	11:58:28.386	<b>2:12.486</b>	1:27.621	44.865
2	12:00:38.728	<b>2:10.342</b>	1:26.999	43.343
3	12:02:46.257	<b>2:07.529</b>	1:24.784	42.745
4	12:04:50.317	<b>2:04.060</b>	1:22.155	<b>41.905</b>
5	12:09:29.171	<b>4:38.854</b>	1:36.686	3:02.168
6	12:11:58.319	<b>2:29.148</b>	1:38.021	51.127
7	12:14:02.788	<b>2:04.469</b>	<b>1:22.106</b>	42.363
8	12:20:03.449	<b>6:00.661</b>	1:38.120	4:22.541

<b>(349) Vincent Seiler</b>				
1	11:59:15.192	<b>2:18.171</b>	1:32.425	45.746
2	12:01:30.388	<b>2:15.196</b>	1:28.945	46.251
3	12:03:40.438	<b>2:10.050</b>	1:25.999	44.051
4	12:05:52.658	<b>2:12.220</b>	1:29.992	42.228
5	12:07:59.137	<b>2:06.479</b>	1:24.167	42.312
6	12:10:03.795	<b>2:04.658</b>	1:22.649	42.009
7	12:12:13.172	<b>2:09.377</b>	1:23.832	45.545
8	12:17:15.032	<b>5:01.860</b>	2:04.817	2:57.043
9	12:19:19.503	<b>2:04.471</b>	1:22.550	<b>41.921</b>
10	12:21:23.827	<b>2:04.324</b>	<b>1:22.343</b>	41.981

<b>(21) Mathias Jörgensen</b>				
1	11:58:37.565	<b>2:18.402</b>	1:32.717	45.685
2	12:00:49.608	<b>2:12.043</b>	1:28.602	43.441
3	12:03:06.420	<b>2:16.812</b>	1:30.806	46.006
4	12:06:47.300	<b>3:40.880</b>	1:33.468	2:07.412
5	12:09:04.285	<b>2:16.985</b>	1:31.053	45.932
6	12:11:09.284	<b>2:04.999</b>	1:22.868	<b>42.131</b>
7	12:13:14.089	<b>2:04.805</b>	<b>1:22.348</b>	42.457
8	12:17:40.169	<b>4:26.080</b>	1:43.409	2:42.671
9	12:20:03.077	<b>2:22.908</b>	1:38.270	44.638

<b>(159) Tobias Linke</b>				
1	11:59:28.706	<b>2:16.699</b>	1:33.182	43.517
2	12:01:37.306	<b>2:08.600</b>	1:23.924	44.676
3	12:03:47.461	<b>2:10.155</b>	1:25.175	44.980
4	12:05:56.043	<b>2:08.582</b>	1:26.540	<b>42.042</b>
5	12:08:24.295	<b>2:28.252</b>	1:39.916	48.336
6	12:10:31.265	<b>2:06.970</b>	1:24.767	42.203
7	12:15:06.547	<b>4:35.282</b>	1:43.800	2:51.482
8	12:17:11.716	<b>2:05.169</b>	<b>1:22.781</b>	42.388
9	12:21:48.996	<b>4:37.280</b>	1:46.131	2:51.149

<b>(327) Patrick Wimmer</b>				
1	12:00:21.391	<b>2:33.211</b>	1:44.507	48.704
2	12:03:26.133	<b>3:04.742</b>	1:48.363	1:16.379
3	12:06:04.819	<b>2:38.686</b>	1:52.682	46.004
4	12:08:13.726	<b>2:08.907</b>	1:25.985	42.922
5	12:10:20.997	<b>2:07.271</b>	1:25.127	<b>42.144</b>
6	12:12:29.302	<b>2:08.305</b>	1:25.550	42.755
7	12:18:31.084	<b>6:01.782</b>	2:08.100	3:53.682
8	12:20:37.826	<b>2:06.742</b>	<b>1:24.466</b>	42.276

<b>(191) Marcel Reuther</b>				
1	12:00:28.168	<b>2:34.814</b>	1:43.963	50.851
2	12:02:56.472	<b>2:28.304</b>	1:36.527	51.777
3	12:05:07.921	<b>2:11.449</b>	1:26.993	44.456
4	12:07:52.727	<b>2:44.806</b>	1:50.031	54.775
5	12:10:12.736	<b>2:20.009</b>	1:27.015	52.994
6	12:12:29.865	<b>2:17.129</b>	1:25.217	51.912
7	12:15:31.561	<b>3:01.696</b>	2:13.667	48.029
8	12:17:50.065	<b>2:18.504</b>	1:29.239	49.265
9	12:19:57.367	<b>2:07.302</b>	<b>1:24.047</b>	<b>43.255</b>

Lap	Time of Day	Lap Tm	S1 Tm	S2 Tm
<b>(787) Thorsten Lindenmeyer</b>				
1	11:58:57.231	<b>2:25.815</b>	1:37.106	48.709
2	12:01:15.787	<b>2:18.556</b>	1:32.021	46.535
3	12:03:29.770	<b>2:13.983</b>	1:29.862	44.121
4	12:06:07.227	<b>2:37.457</b>	1:51.242	46.215
5	12:11:12.722	<b>5:05.495</b>	1:38.853	3:26.642
6	12:13:26.328	<b>2:13.606</b>	1:28.769	44.837
7	12:15:54.007	<b>2:27.679</b>	1:41.356	46.323
8	12:18:02.354	<b>2:08.347</b>	<b>1:25.935</b>	<b>42.412</b>
9	12:20:52.271	<b>2:49.917</b>	1:39.032	1:10.885

<b>(383) Peter Hudak</b>				
1	11:59:31.053	<b>2:28.786</b>	1:39.722	49.064
2	12:01:50.730	<b>2:19.677</b>	1:33.388	46.289
3	12:04:09.969	<b>2:19.239</b>	1:30.161	49.078
4	12:06:32.882	<b>2:22.913</b>	1:34.573	48.340
5	12:08:56.354	<b>2:23.472</b>	1:37.582	45.890
6	12:11:19.171	<b>2:22.817</b>	1:33.744	49.073
7	12:17:20.966	<b>6:01.795</b>	1:32.551	4:29.244
8	12:19:29.352	<b>2:08.386</b>	<b>1:24.884</b>	<b>43.502</b>
9	12:21:58.944	<b>2:29.592</b>	1:42.227	47.365

<b>(55) Patrik Bender</b>				
1	11:58:41.130	<b>2:25.650</b>	1:38.754	46.896
2	12:01:01.380	<b>2:20.250</b>	1:35.483	44.767
3	12:03:20.355	<b>2:18.975</b>	1:33.222	45.753
4	12:06:57.866	<b>3:37.511</b>	1:36.107	2:01.404
5	12:09:07.552	<b>2:09.686</b>	<b>1:25.989</b>	<b>43.697</b>

<b>(869) Daniel Köder</b>				
1	11:58:51.438	<b>2:22.728</b>	1:36.093	46.635
2	12:01:12.306	<b>2:20.868</b>	1:33.248	47.620
3	12:03:53.584	<b>2:41.278</b>	1:40.026	1:01.252
4	12:06:20.586	<b>2:27.002</b>	1:40.556	46.446
5	12:08:43.982	<b>2:23.396</b>	1:30.980	52.416
6	12:13:31.084	<b>4:47.102</b>	1:28.977	3:18.125
7	12:16:07.059	<b>2:35.975</b>	1:47.635	48.340
8	12:18:17.582	<b>2:10.523</b>	<b>1:27.172</b>	<b>43.351</b>
9	12:20:54.497	<b>2:36.915</b>	1:47.709	49.206

<b>(791) Lutz Beste</b>				
1	11:59:12.313	<b>2:31.561</b>	1:43.155	48.406
2	12:01:37.918	<b>2:25.605</b>	1:38.836	46.769
3	12:04:02.172	<b>2:24.254</b>	1:38.812	45.442
4	12:06:22.897	<b>2:20.725</b>	1:34.470	46.255
5	12:08:49.729	<b>2:26.832</b>	1:42.411	44.421
6	12:14:42.722	<b>5:52.993</b>	1:31.788	4:21.205
7	12:16:55.075	<b>2:12.353</b>	1:28.747	<b>43.606</b>
8	12:19:07.118	<b>2:12.043</b>	<b>1:28.299</b>	43.744
9	12:21:29.353	<b>2:22.235</b>	1:36.407	45.828

<b>(421) Thomas Berger</b>				
1	11:59:03.006	<b>2:26.209</b>	1:40.144	46.065
2	12:01:26.705	<b>2:23.699</b>	1:37.609	46.090
3	12:04:32.966	<b>3:06.261</b>	1:34.510	1:31.751
4	12:06:49.640	<b>2:16.674</b>	<b>1:30.877</b>	45.797
5	12:09:11.903	<b>2:22.263</b>	1:36.576	<b>45.687</b>



# ADAC MX Masters Ried i.I.

Klasse 1 Masters

HSV Ried 1,890 Km

Qualifying Group 1

08.08.2015 14:40

Qualifying (30:00 Time) started at 14:52:12

Pos	No.	Name	FNM	Nat/Hometown	Trademark	Entrant / Team	Laps	Best Tm	Diff	In Lap	km/h
1	259	Glenn Coldenhoff	KNMV	NED/ CT Heesch	SUZUKI	Team Rockstar Energy Suzuki Europe	11	1:52.746		8	60,348
2	91	Jeremy Seewer	FMS	SUI/ Bülach	SUZUKI	Team Rockstar Energy Suzuki Europe	11	1:54.120	1.374	10	59,621
3	71	Christian Brockel	DMSB	GER/ Petershagen	KTM	KTM GST Berlin Racing	12	1:54.754	2.008	11	59,292
4	909	Lukas Neurauter	OeAMTC	AUT/ Sautens	KTM	COFAIN Racing KTM	10	1:54.899	2.153	9	59,217
5	926	Jeremy Delince	FMB	BEL/ Beaufays	HONDA	KMP Honda Repsol Racing Team	11	1:54.909	2.163	8	59,212
6	727	Boris Maillard	DMSB	FRA/ GIGNAC	KAWASAKI	Monster Energy Kawasaki Elf Team Pfeil	11	1:55.498	2.752	10	58,910
7	521	Bence Szvoboda	MAMS	HUN/ Balatonbereg	KTM	Team HTS KTM	12	1:55.536	2.790	8	58,891
8	61	Thomas Kjer Olsen	DMU	DEN/ Sønderborg	KTM	Bodo Schmidt Motorsport	11	1:56.969	4.223	10	58,169
9	249	Nikolaj Larsen	DMU	DEN/ Naestved	HUSQVARNA	Jimmy Joe Husqvarna	11	1:57.058	4.312	10	58,125
10	156	Angus Heidecke	DMSB	GER/ Delitzsch	KTM	KTM Sarholz Racing Team	11	1:57.071	4.325	11	58,119
11	167	Stuart Edmonds	MCUI	IRL/ Dublin	HONDA	KMP Honda Repsol Racing Team	12	1:57.760	5.014	11	57,779
12	193	Jaromir Romancik	DMSB	CZE/ Liberec	SUZUKI	-	11	1:58.122	5.376	10	57,601
13	26	Mike Stender	DMSB	GER/ Eutin- Neudt	SUZUKI	Team DIGA-Proccross	12	1:58.395	5.649	10	57,469
14	37	Rudolf Weschta	ACCR	CZE/ Stribro	SUZUKI	-	11	1:58.419	5.673	9	57,457
15	44	Jan Uhlig	DMSB	GER/ Lugau	KAWASAKI	-	11	1:58.950	6.204	11	57,201
16	161	Lars Reuther	DMSB	GER/ Pleidelsheim	KTM	Reuther Motocross	9	1:59.381	6.635	8	56,994
17	48	Andreas Schmidinger	OeAMTC	AUT/Waldneukirch	HONDA	TEAM MIBAG SCHMIDINGER	11	2:00.000	7.254	11	56,700
18	20	Dario Gianni Dapor	DMSB	GER/ Biebergemü	YAMAHA	ADAC Hessen-Thüringen	9	2:00.042	7.296	8	56,680
19	352	Manuel Bermanschläge	OeAMTC	AUT/ Taiskirchen	KAWASAKI	Team Ernecker	11	2:00.827	8.081	5	56,312
20	981	Maik Schaller	DMSB	GER/ Rudersberg	KTM	KTM Kosak Racing Team	9	2:01.180	8.434	8	56,148
21	240	Ladislav Cervenka	ACCR	CZE/ AS	KTM	HULHO MX TEAM AS	11	2:02.502	9.756	9	55,542
22	265	Christoph Heinz	OeAMTC	AUT/kasten	HUSQVARNA	Team Damianik	11	2:02.654	9.908	5	55,473
23	186	Nikolaus Kalina	OeAMTC	AUT/Hennersdorf	KAWASAKI	Damianik Racing Team	11	2:03.541	10.795	11	55,075
24	327	Patrick Wimmer	OeAMTC	AUT/Schiedelberg	KTM	Mx Greenergy willhaben.at	9	2:03.605	10.859	8	55,046
25	228	Tomas Lhotsky	ACCR	CZE/ Kynsperk na	KTM	HULHO MX TEAM AS	10	2:04.775	12.029	6	54,530
26	383	Peter Hudak	SMF	SVK/Matuskovo	KTM	-	10	2:05.794	13.048	6	54,088
27	869	Daniel Köder	DMSB	GER/ Mittelfischach	KAWASAKI	-	10	2:07.418	14.672	4	53,399
28	791	Lutz Beste	DMSB	GER/Forst	HONDA	KMP-Honda-Repsol-Racing	11	2:08.714	15.968	10	52,861
29	128	Sebastian Buttinger	OeAMTC	AUT/Haag am Ha	HUSQVARNA	HSV-Ried	8	2:10.435	17.689	8	52,164
30	924	Uli Stocker	DMSB	GER/ Altshausen	SUZUKI	-	6	2:11.904	19.158	6	51,583

Not classified (120% of the Top 3 = 2:16.647)

421	Thomas Berger	DMSB	GER/ Wörth	YAMAHA	Houseofcross/allin.mx	9	2:17.449	24.703	7	49,502
55	Patrik Bender	DMSB	GER/ Biebertal	KTM	KTM Sarholz Racing Team	1	2:42.556	49.810	1	41,856

## Announcements

Weather: sunny 31 degrees

These results are provisional until the conclusion of any judicial and technical matters

Official Timing [www.camp-company.de](http://www.camp-company.de) / [www.motorsport-events.se](http://www.motorsport-events.se)

Orbits

Timekeeping Meik Wagner:

Clerk of the course Stephan Saring:

Jury President Olaf Noack:

Reg. Nr MX 32/15

[www.mylaps.com](http://www.mylaps.com)

Licensed to: Motorsport Events

Printed: 08.08.2015 15:25:47

posted at:

h



# ADAC MX Masters Ried i.I.

Klasse 1 Masters

HSV Ried 1,890 Km

Qualifying Group 1

08.08.2015 14:40

Qualifying (30:00 Time) started at 14:52:12

Lap	Time of Day	Lap Tm	S1 Tm	S2 Tm	Lap	Time of Day	Lap Tm	S1 Tm	S2 Tm
<b>(259) Glenn Coldenhoff</b>					<b>(727) Boris Maillard</b>				
1	14:57:29.921	<b>2:14.544</b>	1:29.547	44.997	1	14:58:20.288	<b>2:25.916</b>	1:34.598	51.318
2	14:59:44.187	<b>2:14.266</b>	1:25.020	49.246	2	15:00:33.789	<b>2:13.501</b>	1:19.859	53.642
3	15:01:43.516	<b>1:59.329</b>	1:15.931	43.398	3	15:02:34.182	<b>2:00.393</b>	1:19.551	40.842
4	15:03:39.016	<b>1:55.500</b>	1:16.139	39.361	4	15:06:10.550	<b>3:36.368</b>	1:49.071	1:47.297
5	15:08:11.985	<b>4:32.969</b>	1:30.473	3:02.496	5	15:08:08.870	<b>1:58.320</b>	1:18.462	39.858
6	15:10:43.179	<b>2:31.194</b>	1:41.847	49.347	6	15:10:37.551	<b>2:28.681</b>	1:43.010	45.671
7	15:12:54.244	<b>2:11.065</b>	1:21.282	49.783	7	15:12:34.272	<b>1:56.721</b>	1:17.202	39.519
8	15:14:46.990	<b>1:52.746</b>	<b>1:14.253</b>	<b>38.493</b>	8	15:15:14.487	<b>2:40.215</b>	1:45.887	54.328
9	15:18:57.399	<b>4:10.409</b>	1:29.532	2:40.877	9	15:19:12.060	<b>3:57.573</b>	1:29.788	2:27.785
10	15:21:07.094	<b>2:09.695</b>	1:21.084	48.611	10	15:21:07.558	<b>1:55.498</b>	<b>1:16.408</b>	<b>39.090</b>
11	15:23:13.824	<b>2:06.730</b>	1:21.674	45.056	11	15:23:47.224	<b>2:39.666</b>	1:43.816	55.850
<b>(91) Jeremy Seewer</b>					<b>(521) Bence Szvoboda</b>				
1	14:58:09.073	<b>2:17.644</b>	1:32.927	44.717	1	14:57:27.105	<b>2:20.020</b>	1:35.636	44.384
2	15:00:43.234	<b>2:34.161</b>	1:23.067	1:11.094	2	14:59:26.368	<b>1:59.263</b>	1:18.365	40.898
3	15:02:40.975	<b>1:57.741</b>	1:17.849	39.892	3	15:02:22.431	<b>2:56.063</b>	1:31.652	1:24.411
4	15:05:39.492	<b>2:58.517</b>	1:53.855	1:04.662	4	15:04:19.975	<b>1:57.544</b>	1:17.328	40.216
5	15:07:35.168	<b>1:55.676</b>	1:16.692	38.984	5	15:08:47.575	<b>4:27.600</b>	1:28.811	2:58.789
6	15:11:49.675	<b>4:14.507</b>	1:47.073	2:27.434	6	15:10:44.401	<b>1:56.826</b>	1:16.528	40.298
7	15:14:33.926	<b>2:44.251</b>	1:50.879	53.372	7	15:12:57.353	<b>2:12.952</b>	1:28.007	44.945
8	15:16:28.533	<b>1:54.607</b>	1:15.884	<b>38.723</b>	8	15:14:52.889	<b>1:55.536</b>	<b>1:16.003</b>	<b>39.533</b>
9	15:19:10.090	<b>2:41.557</b>	1:45.026	56.531	9	15:17:06.330	<b>2:13.441</b>	1:28.468	44.973
10	15:21:04.210	<b>1:54.120</b>	<b>1:15.370</b>	38.750	10	15:19:17.570	<b>2:11.240</b>	1:17.470	53.770
11	15:23:20.343	<b>2:16.133</b>	1:30.713	45.420	11	15:21:25.591	<b>2:08.021</b>	1:21.385	46.636
<b>(71) Christian Brockel</b>					<b>(61) Thomas Kjer Olsen</b>				
1	14:57:18.913	<b>2:33.159</b>	1:45.070	48.089	1	14:58:46.058	<b>2:31.325</b>	1:40.923	50.402
2	14:59:21.167	<b>2:02.254</b>	1:21.092	41.162	2	15:00:49.271	<b>2:03.213</b>	1:21.140	42.073
3	15:02:01.450	<b>2:40.283</b>	1:41.678	58.605	3	15:02:50.087	<b>2:00.816</b>	1:19.314	41.502
4	15:04:00.018	<b>1:58.568</b>	1:17.965	40.603	4	15:05:19.377	<b>2:29.290</b>	1:39.404	49.886
5	15:06:32.495	<b>2:32.477</b>	1:41.342	51.135	5	15:07:18.010	<b>1:58.633</b>	1:18.530	40.103
6	15:08:29.182	<b>1:56.687</b>	1:17.091	39.596	6	15:09:39.195	<b>2:21.185</b>	1:34.333	46.852
7	15:10:25.781	<b>1:56.599</b>	1:16.993	39.606	7	15:11:54.621	<b>2:15.426</b>	1:25.447	49.979
8	15:14:16.079	<b>3:50.298</b>	1:51.463	1:58.835	8	15:13:51.669	<b>1:57.048</b>	1:17.349	<b>39.699</b>
9	15:16:45.643	<b>2:29.564</b>	1:41.889	47.675	9	15:17:16.430	<b>3:24.761</b>	1:32.737	1:52.024
10	15:18:41.350	<b>1:55.707</b>	1:16.200	39.507	10	15:19:13.399	<b>1:56.969</b>	<b>1:16.999</b>	39.970
11	15:20:36.104	<b>1:54.754</b>	<b>1:15.840</b>	<b>38.914</b>	11	15:21:42.760	<b>2:29.361</b>	1:39.678	49.683
12	15:23:04.373	<b>2:28.269</b>	1:35.352	52.917	<b>(249) Nikolaj Larsen</b>				
<b>(909) Lukas Neurauter</b>					1	15:01:09.454	<b>2:08.486</b>	1:25.828	42.658
1	14:58:22.694	<b>2:39.874</b>	1:42.926	56.948	2	15:03:21.389	<b>2:11.935</b>	1:26.688	45.247
2	15:02:00.683	<b>3:37.989</b>	1:32.619	2:05.370	3	15:05:21.439	<b>2:00.050</b>	1:19.294	40.756
3	15:03:57.961	<b>1:57.278</b>	1:17.685	39.593	4	15:07:47.455	<b>2:26.016</b>	1:36.630	49.386
4	15:06:46.526	<b>2:48.565</b>	1:53.746	54.819	5	15:09:45.379	<b>1:57.924</b>	1:17.771	40.153
5	15:08:42.426	<b>1:55.900</b>	1:16.514	39.386	6	15:12:11.873	<b>2:26.494</b>	1:33.554	52.940
6	15:12:20.804	<b>3:38.378</b>	1:39.068	1:59.310	7	15:14:20.947	<b>2:09.074</b>	1:25.427	43.647
7	15:15:03.040	<b>2:42.236</b>	1:41.129	1:01.107	8	15:16:19.130	<b>1:58.183</b>	1:18.364	<b>39.819</b>
8	15:17:25.838	<b>2:22.798</b>	1:26.836	55.962	9	15:18:47.513	<b>2:28.383</b>	1:36.771	51.612
9	15:19:20.737	<b>1:54.899</b>	<b>1:15.596</b>	<b>39.303</b>	10	15:20:44.571	<b>1:57.058</b>	<b>1:17.081</b>	39.977
10	15:23:10.692	<b>3:49.955</b>	2:07.872	1:42.083	11	15:23:10.246	<b>2:25.675</b>	1:34.864	50.811
<b>(926) Jeremy Delince</b>					<b>(156) Angus Heidecke</b>				
1	14:57:01.798	<b>2:01.302</b>	1:21.129	40.173	1	14:58:07.037	<b>2:22.576</b>	1:34.387	48.189
2	14:59:16.704	<b>2:14.906</b>	1:30.452	44.454	2	15:00:07.540	<b>2:00.503</b>	1:19.549	40.954
3	15:01:29.203	<b>2:12.499</b>	1:29.025	43.474	3	15:02:26.876	<b>2:19.336</b>	1:33.264	46.072
4	15:03:25.892	<b>1:56.689</b>	1:16.521	40.168	4	15:04:25.147	<b>1:58.271</b>	1:18.238	40.033
5	15:08:07.996	<b>4:42.104</b>	1:40.696	3:01.408	5	15:06:52.055	<b>2:26.908</b>	1:37.121	49.787
6	15:10:04.152	<b>1:56.156</b>	1:17.170	38.986	6	15:12:02.586	<b>5:10.531</b>	1:17.884	3:52.647
7	15:13:34.518	<b>3:30.366</b>	1:41.332	1:49.034	7	15:14:00.070	<b>1:57.484</b>	1:17.437	40.047
8	15:15:29.427	<b>1:54.909</b>	<b>1:16.141</b>	<b>38.768</b>	8	15:16:26.854	<b>2:26.784</b>	1:37.076	49.708
9	15:20:03.560	<b>4:34.133</b>	1:35.742	2:58.391	9	15:18:24.498	<b>1:57.644</b>	1:17.569	40.075
10	15:21:58.844	<b>1:55.284</b>	1:16.179	39.105	10	15:20:57.364	<b>2:32.866</b>	1:47.117	45.749
11	15:24:27.934	<b>2:29.090</b>	1:42.135	46.955	11	15:22:54.435	<b>1:57.071</b>	<b>1:17.333</b>	<b>39.738</b>



# ADAC MX Masters Ried i.I.

Klasse 1 Masters

HSV Ried 1,890 Km

Qualifying Group 1

08.08.2015 14:40

Qualifying (30:00 Time) started at 14:52:12

Lap	Time of Day	Lap Tm	S1 Tm	S2 Tm
<b>(167) Stuart Edmonds</b>				
1	14:57:04.107	<b>2:02.234</b>	1:21.235	40.999
2	14:59:18.375	<b>2:14.268</b>	1:29.329	44.939
3	15:01:30.338	<b>2:11.963</b>	1:28.838	43.125
4	15:03:41.102	<b>2:10.764</b>	1:24.999	45.765
5	15:05:54.807	<b>2:13.705</b>	1:19.182	54.523
6	15:07:54.438	<b>1:59.631</b>	1:18.627	41.004
7	15:10:13.569	<b>2:19.131</b>	1:34.811	44.320
8	15:13:37.500	<b>3:23.931</b>	1:34.162	1:49.769
9	15:15:36.499	<b>1:58.999</b>	1:19.232	<b>39.767</b>
10	15:17:56.150	<b>2:19.651</b>	1:31.249	48.402
11	15:19:53.910	<b>1:57.760</b>	<b>1:17.355</b>	40.405
12	15:22:29.030	<b>2:35.120</b>	1:45.337	49.783

<b>(193) Jaromir Romancik</b>				
1	14:57:39.059	<b>2:21.885</b>	1:33.959	47.926
2	15:01:13.021	<b>3:33.962</b>	1:40.062	1:53.900
3	15:03:24.648	<b>2:11.627</b>	1:24.942	46.685
4	15:05:24.808	<b>2:00.160</b>	1:19.574	40.586
5	15:07:58.829	<b>2:34.021</b>	1:42.176	51.845
6	15:09:57.236	<b>1:58.407</b>	<b>1:18.337</b>	40.070
7	15:13:57.420	<b>4:00.184</b>	1:37.479	2:22.705
8	15:16:52.021	<b>2:54.601</b>	2:07.782	46.819
9	15:19:01.377	<b>2:09.356</b>	1:18.463	50.893
10	15:20:59.499	<b>1:58.122</b>	1:18.431	<b>39.691</b>
11	15:24:07.711	<b>3:08.212</b>	1:34.817	1:33.395

<b>(26) Mike Stender</b>				
1	14:58:11.263	<b>2:33.828</b>	1:43.977	49.851
2	15:00:26.464	<b>2:15.201</b>	1:23.888	51.313
3	15:02:29.752	<b>2:03.288</b>	1:21.794	41.494
4	15:04:32.154	<b>2:02.402</b>	1:20.559	41.843
5	15:07:18.921	<b>2:46.767</b>	1:52.739	54.028
6	15:09:19.892	<b>2:00.971</b>	1:20.030	40.941
7	15:11:58.144	<b>2:38.252</b>	1:49.026	49.226
8	15:13:58.911	<b>2:00.767</b>	1:18.895	41.872
9	15:16:30.810	<b>2:31.899</b>	1:43.352	48.547
10	15:18:29.205	<b>1:58.395</b>	<b>1:18.816</b>	<b>39.579</b>
11	15:21:17.513	<b>2:48.308</b>	1:53.029	55.279
12	15:24:13.743	<b>2:56.230</b>	1:56.565	59.665

<b>(37) Rudolf Weschta</b>				
1	14:57:41.110	<b>2:36.815</b>	1:43.438	53.377
2	15:00:07.360	<b>2:26.250</b>	1:36.195	50.055
3	15:02:08.796	<b>2:01.436</b>	1:19.730	41.706
4	15:05:42.032	<b>3:33.236</b>	1:47.503	1:45.733
5	15:07:41.926	<b>1:59.894</b>	1:19.026	40.868
6	15:11:44.668	<b>4:02.742</b>	1:42.477	2:20.265
7	15:13:43.921	<b>1:59.253</b>	<b>1:18.553</b>	40.700
8	15:16:15.952	<b>2:32.031</b>	1:43.303	48.728
9	15:18:14.371	<b>1:58.419</b>	1:18.563	<b>39.856</b>
10	15:21:50.537	<b>3:36.166</b>	1:47.985	1:48.181
11	15:24:07.891	<b>2:17.354</b>	1:23.626	53.728

<b>(44) Jan Uhlig</b>				
1	14:59:29.468	<b>2:28.296</b>	1:38.576	49.720
2	15:01:51.688	<b>2:22.220</b>	1:27.627	54.593
3	15:03:54.294	<b>2:02.606</b>	1:20.237	42.369
4	15:06:24.046	<b>2:29.752</b>	1:37.823	51.929
5	15:08:24.803	<b>2:00.757</b>	1:19.320	41.437
6	15:10:53.018	<b>2:28.215</b>	1:40.476	47.739
7	15:13:19.942	<b>2:26.924</b>	1:36.042	50.882
8	15:15:19.345	<b>1:59.403</b>	1:18.865	40.538
9	15:19:47.157	<b>4:27.812</b>	1:38.966	2:48.846
10	15:21:57.713	<b>2:10.556</b>	1:25.255	45.301
11	15:23:56.663	<b>1:58.950</b>	<b>1:18.512</b>	<b>40.438</b>

<b>(161) Lars Reuther</b>				
1	15:02:14.917	<b>3:31.775</b>	2:30.454	1:01.321
2	15:05:12.101	<b>2:57.184</b>	2:06.227	50.957
3	15:07:14.343	<b>2:02.242</b>	1:20.637	41.605
4	15:11:07.164	<b>3:52.821</b>	1:56.346	1:56.475
5	15:13:07.897	<b>2:00.733</b>	1:19.610	41.123
6	15:15:08.087	<b>2:00.190</b>	1:19.139	41.051
7	15:19:40.887	<b>4:32.800</b>	2:03.492	2:29.308
8	15:21:40.268	<b>1:59.381</b>	<b>1:18.506</b>	<b>40.875</b>
9	15:23:40.874	<b>2:00.606</b>	1:19.267	41.339

<b>(48) Andreas Schmidinger</b>				
1	14:58:47.971	<b>2:31.082</b>	1:42.253	48.829
2	15:00:51.615	<b>2:03.644</b>	1:21.262	42.382
3	15:02:55.388	<b>2:03.773</b>	1:21.661	42.112
4	15:06:35.478	<b>3:40.090</b>	2:06.979	1:33.111
5	15:08:37.136	<b>2:01.658</b>	1:20.492	41.166
6	15:11:16.830	<b>2:39.694</b>	1:48.514	51.180
7	15:13:17.472	<b>2:00.642</b>	1:19.775	40.867
8	15:17:19.853	<b>4:02.381</b>	1:47.664	2:14.717
9	15:19:45.705	<b>2:25.852</b>	1:26.840	59.012
10	15:21:46.746	<b>2:01.041</b>	1:20.267	40.774
11	15:23:46.746	<b>2:00.000</b>	<b>1:19.726</b>	<b>40.274</b>

<b>(20) Dario Gianni Dapor</b>				
1	14:58:33.449	<b>2:25.246</b>	1:33.322	51.924
2	15:00:34.903	<b>2:01.454</b>	1:19.852	41.602
3	15:05:20.238	<b>4:45.335</b>	1:39.698	3:05.637
4	15:07:20.594	<b>2:00.356</b>	1:19.704	<b>40.652</b>
5	15:13:21.924	<b>6:01.330</b>	1:39.093	4:22.237
6	15:15:52.242	<b>2:30.318</b>	1:36.620	53.698
7	15:18:12.814	<b>2:20.572</b>	1:32.002	48.570
8	15:20:12.856	<b>2:00.042</b>	<b>1:19.271</b>	40.771
9	15:22:48.494	<b>2:35.638</b>	1:43.716	51.922

<b>(352) Manuel Bermanschläger</b>				
1	14:57:45.660	<b>2:35.753</b>	1:38.200	57.553
2	15:00:15.829	<b>2:30.169</b>	1:37.495	52.674
3	15:02:17.619	<b>2:01.790</b>	<b>1:19.450</b>	42.340
4	15:05:02.182	<b>2:44.563</b>	1:52.582	51.981
5	15:07:03.009	<b>2:00.827</b>	1:19.622	41.205
6	15:11:12.723	<b>4:09.714</b>	1:55.123	2:14.591
7	15:13:40.596	<b>2:27.873</b>	1:34.256	53.617
8	15:15:41.748	<b>2:01.152</b>	1:19.934	41.218
9	15:18:57.761	<b>3:16.013</b>	1:49.909	1:26.104
10	15:21:19.987	<b>2:22.226</b>	1:32.707	49.519
11	15:23:22.625	<b>2:02.638</b>	1:21.522	<b>41.116</b>

<b>(981) Maik Schaller</b>				
1	15:00:19.464	<b>4:32.603</b>	1:39.515	2:53.088
2	15:02:45.323	<b>2:25.859</b>	1:32.529	53.330
3	15:04:54.295	<b>2:08.972</b>	1:25.951	43.021
4	15:06:58.998	<b>2:04.703</b>	1:22.209	42.494
5	15:12:03.882	<b>5:04.884</b>	1:34.290	3:30.594
6	15:14:06.433	<b>2:02.551</b>	1:21.107	41.444
7	15:17:48.954	<b>3:42.521</b>	1:39.926	2:02.595
8	15:19:50.134	<b>2:01.180</b>	<b>1:19.968</b>	<b>41.212</b>
9	15:24:14.882	<b>4:24.748</b>	1:43.333	2:41.415

<b>(240) Ladislav Cervenka</b>				
1	14:58:14.828	<b>2:34.053</b>	1:39.575	54.478
2	15:00:22.189	<b>2:07.361</b>	1:23.941	43.420
3	15:02:49.355	<b>2:27.166</b>	1:38.183	48.983
4	15:04:55.744	<b>2:06.389</b>	1:23.741	42.648
5	15:08:34.665	<b>3:38.921</b>	1:43.689	1:55.232



# ADAC MX Masters Ried i.I.

Klasse 1 Masters

HSV Ried 1,890 Km

Qualifying Group 1

08.08.2015 14:40

Qualifying (30:00 Time) started at 14:52:12

Lap	Time of Day	Lap Tm	S1 Tm	S2 Tm	Lap	Time of Day	Lap Tm	S1 Tm	S2 Tm
6	15:10:38.598	<b>2:03.933</b>	1:22.124	41.809	10	15:24:17.418	<b>2:06.697</b>	1:23.629	43.068
7	15:12:41.864	<b>2:03.266</b>	1:21.715	41.551	<b>(869) Daniel Köder</b>				
8	15:16:47.887	<b>4:06.023</b>	1:42.981	2:23.042	1	14:58:01.513	<b>2:35.335</b>	1:43.864	51.471
9	15:18:50.389	<b>2:02.502</b>	<b>1:21.507</b>	<b>40.995</b>	2	15:00:12.086	<b>2:10.573</b>	1:26.591	43.982
10	15:21:31.540	<b>2:41.151</b>	1:50.867	50.284	3	15:03:05.649	<b>2:53.563</b>	1:58.207	55.356
11	15:23:34.910	<b>2:03.370</b>	1:21.858	41.512	4	15:05:13.067	<b>2:07.418</b>	1:24.739	<b>42.679</b>
<b>(265) Christoph Heinz</b>					5	15:11:26.859	<b>6:13.792</b>	1:49.648	4:24.144
1	14:58:21.629	<b>2:24.713</b>	1:34.468	50.245	6	15:14:09.684	<b>2:42.825</b>	1:38.593	1:04.232
2	15:00:25.766	<b>2:04.137</b>	1:21.859	42.278	7	15:16:17.642	<b>2:07.958</b>	<b>1:24.154</b>	43.804
3	15:02:54.503	<b>2:28.737</b>	1:40.124	48.613	8	15:18:26.543	<b>2:08.901</b>	1:25.560	43.341
4	15:05:51.083	<b>2:56.580</b>	1:23.946	1:32.634	9	15:21:35.884	<b>3:09.341</b>	2:08.887	1:00.454
5	15:07:53.737	<b>2:02.654</b>	1:21.121	<b>41.533</b>	10	15:23:43.380	<b>2:07.496</b>	1:24.557	42.939
6	15:12:21.892	<b>4:28.155</b>	1:44.112	2:44.043	<b>(791) Lutz Beste</b>				
7	15:14:43.341	<b>2:21.449</b>	1:34.510	46.939	1	14:57:37.073	<b>2:23.850</b>	1:36.502	47.348
8	15:16:54.595	<b>2:11.254</b>	1:23.962	47.292	2	14:59:47.472	<b>2:10.399</b>	1:25.649	44.750
9	15:19:12.921	<b>2:18.326</b>	1:32.778	45.548	3	15:01:56.236	<b>2:08.764</b>	1:24.484	44.280
10	15:21:15.841	<b>2:02.920</b>	<b>1:21.010</b>	41.910	4	15:07:00.283	<b>5:04.047</b>	1:42.830	3:21.217
11	15:25:19.230	<b>4:03.389</b>	1:58.646	2:04.743	5	15:09:33.722	<b>2:33.439</b>	1:41.670	51.769
<b>(186) Nikolaus Kalina</b>					6	15:11:48.150	<b>2:14.428</b>	1:26.177	48.251
1	14:57:50.393	<b>2:28.019</b>	1:39.039	48.980	7	15:13:58.095	<b>2:09.945</b>	<b>1:23.898</b>	46.047
2	14:59:56.895	<b>2:06.502</b>	1:23.955	42.547	8	15:16:35.313	<b>2:37.218</b>	1:45.443	51.775
3	15:02:01.911	<b>2:05.016</b>	1:22.570	42.446	9	15:19:51.710	<b>3:16.397</b>	1:35.468	1:40.929
4	15:04:45.596	<b>2:43.685</b>	1:53.338	50.347	10	15:22:00.424	<b>2:08.714</b>	1:24.580	<b>44.134</b>
5	15:07:08.825	<b>2:23.229</b>	1:34.771	48.458	11	15:24:48.673	<b>2:48.249</b>	1:55.119	53.130
6	15:09:14.738	<b>2:05.913</b>	1:23.343	42.570	<b>(128) Sebastian Buttinger</b>				
7	15:11:19.000	<b>2:04.262</b>	1:22.840	41.422	1	14:59:11.473	<b>2:22.182</b>	1:32.821	49.361
8	15:15:54.454	<b>4:35.454</b>	1:41.819	2:53.635	2	15:02:05.609	<b>2:54.136</b>	1:30.592	1:23.544
9	15:17:58.191	<b>2:03.737</b>	1:22.568	<b>41.169</b>	3	15:04:31.091	<b>2:25.482</b>	1:37.099	48.383
10	15:20:24.862	<b>2:26.671</b>	1:38.458	48.213	4	15:06:42.626	<b>2:11.535</b>	1:27.875	<b>43.660</b>
11	15:22:28.403	<b>2:03.541</b>	<b>1:21.550</b>	41.991	5	15:10:05.387	<b>3:22.761</b>	1:45.101	1:37.660
<b>(327) Patrick Wimmer</b>					6	15:12:30.991	<b>2:25.604</b>	1:36.559	49.045
1	14:58:55.434	<b>2:51.905</b>	1:55.020	56.885	7	15:17:37.131	<b>5:06.140</b>	1:30.218	3:35.922
2	15:01:02.556	<b>2:07.122</b>	1:24.018	43.104	8	15:19:47.566	<b>2:10.435</b>	<b>1:25.751</b>	44.684
3	15:03:08.232	<b>2:05.676</b>	1:23.530	42.146	<b>(924) Uli Stocker</b>				
4	15:08:15.944	<b>5:07.712</b>	1:47.758	3:19.954	1	14:59:31.486	<b>3:28.026</b>	1:44.201	1:43.825
5	15:10:55.459	<b>2:39.515</b>	1:41.163	58.352	2	15:01:44.748	<b>2:13.262</b>	1:28.237	45.025
6	15:13:00.117	<b>2:04.658</b>	1:22.723	41.935	3	15:03:56.976	<b>2:12.228</b>	<b>1:26.534</b>	45.694
7	15:15:50.262	<b>2:50.145</b>	1:50.952	59.193	4	15:09:47.605	<b>5:50.629</b>	4:43.396	1:07.233
8	15:17:53.867	<b>2:03.605</b>	<b>1:21.729</b>	<b>41.876</b>	5	15:16:33.164	<b>6:45.559</b>	2:10.298	4:35.261
9	15:22:19.582	<b>4:25.715</b>	1:48.457	2:37.258	6	15:18:45.068	<b>2:11.904</b>	1:27.270	<b>44.634</b>
<b>(228) Tomas Lhotsky</b>					<b>(421) Thomas Berger</b>				
1	14:58:27.939	<b>2:29.140</b>	1:40.748	48.392	1	15:02:09.912	<b>5:47.732</b>	1:47.761	3:59.971
2	15:00:58.768	<b>2:30.829</b>	1:36.247	54.582	2	15:05:05.292	<b>2:55.380</b>	1:57.601	57.779
3	15:03:25.617	<b>2:26.849</b>	1:33.173	53.676	3	15:07:25.495	<b>2:20.203</b>	1:30.984	49.219
4	15:05:32.109	<b>2:06.492</b>	1:23.406	43.086	4	15:10:01.473	<b>2:35.978</b>	1:39.502	56.476
5	15:10:12.305	<b>4:40.196</b>	1:43.726	2:56.470	5	15:14:50.729	<b>4:49.256</b>	<b>1:29.226</b>	3:20.030
6	15:12:17.080	<b>2:04.775</b>	<b>1:22.421</b>	42.354	6	15:17:10.464	<b>2:19.735</b>	1:32.525	47.210
7	15:14:23.401	<b>2:06.321</b>	1:24.055	<b>42.266</b>	7	15:19:27.913	<b>2:17.449</b>	1:30.605	<b>46.844</b>
8	15:18:48.774	<b>4:25.373</b>	1:38.155	2:47.218	8	15:21:45.455	<b>2:17.542</b>	1:30.678	46.864
9	15:21:17.371	<b>2:28.597</b>	1:36.081	52.516	9	15:24:47.603	<b>3:02.148</b>	1:50.806	1:11.342
10	15:23:30.343	<b>2:12.972</b>	1:22.560	50.412	<b>(55) Patrik Bender</b>				
<b>(383) Peter Hudak</b>					1	14:58:52.945	<b>2:42.556</b>	<b>1:42.291</b>	<b>1:00.265</b>
1	15:01:35.962	<b>6:02.085</b>	1:42.007	4:20.078					
2	15:03:47.021	<b>2:11.059</b>	1:26.735	44.324					
3	15:06:16.903	<b>2:29.882</b>	1:41.129	48.753					
4	15:08:23.827	<b>2:06.924</b>	1:23.587	43.337					
5	15:10:59.865	<b>2:36.038</b>	1:44.812	51.226					
6	15:13:05.659	<b>2:05.794</b>	<b>1:22.872</b>	<b>42.922</b>					
7	15:17:27.637	<b>4:21.978</b>	1:38.608	2:43.370					
8	15:19:34.136	<b>2:06.499</b>	1:23.435	43.064					
9	15:22:10.721	<b>2:36.585</b>	1:47.831	48.754					



# ADAC MX Masters Ried i.I.

Klasse 1 Masters

HSV Ried 1,890 Km

Qualifying Group 2

08.08.2015 15:15

Qualifying (30:00 Time) started at 15:25:56

Pos	No.	Name	FNM	Nat/Hometown	Trademark	Entrant / Team	Laps	Best Tm	Diff	In Lap	km/h
1	24	Tim Gajser	AMZS	SLO/ MAKOLE	HONDA	HONDA GARIBOLDI	12	1:50.884		9	61,361
2	766	Pascal Rauchenecker	OeAMTC	AUT/ Eitzing	KTM	HSV Ried / COFAIN Racing KTM	11	1:51.007	0.123	11	61,293
3	2	Gregory Aranda	DMSB	FRA/ Kissing	KAWASAKI	Sturm Racing Team	9	1:51.812	0.928	9	60,852
4	997	Nathan Watson	ACU	GBR/ Nottingham	HUSQVARNA	RED BULL ICEONE HUSQVARNA FACTOF	13	1:53.377	2.493	11	60,012
5	470	Todd Waters	MA	AUS/Lommel	HUSQVARNA	RED BULL ICEONE HUSQVARNA FACTOF	13	1:53.472	2.588	9	59,962
6	149	Dennis Ullrich	DMSB	GER/ Wallerfangei	SUZUKI	Team Castrol Power1 Suzuki Moto-Base	11	1:54.115	3.231	11	59,624
7	134	Filip Neugebauer	DMSB	CZE/ DIVAKY	KAWASAKI	Monster Energy Kawasaki Elf Team Pfeil	12	1:54.202	3.318	9	59,579
8	221	Sullivan Jaulin	DMSB	FRA/ St Quentin L	SUZUKI	Team Castrol Power1 Suzuki Moto-Base	9	1:54.308	3.424	8	59,523
9	108	Kornel Nemeth	MAMS	HUN/ Salzweg	KTM	Team HTS KTM	7	1:54.464	3.580	5	59,442
10	62	Klemen Gerçar	AMZS	SLO/ Lukovica	HUSQVARNA	MotoSport Husqvarna	11	1:54.621	3.737	6	59,361
11	75	Peter Irt	AMZS	SLO/ Ljubljana-Po	HUSQVARNA	Husqvarna Maurer Racing	12	1:55.258	4.374	9	59,033
12	64	Dominique Thury	DMSB	GER/ Schneeberg	KAWASAKI	Monster Energy Kawasaki Elf Team Pfeil	12	1:55.395	4.511	8	58,963
13	5	Kevin Wouts	DMSB	BEL/ HOBOKEN	KTM	FMX4EVER/ G.B.R Team	10	1:55.590	4.706	10	58,863
14	29	Henry Jacobi	DMSB	GER/ Bad Sulza	KTM	KTM Sarholz Racing Team	12	1:55.891	5.007	7	58,710
15	66	Tim Koch	DMSB	GER/ Wormstedt	SUZUKI	stielerguppe.mx Johannes Bikes Suzuki	11	1:56.033	5.149	11	58,638
16	136	Stefan Kjer Olsen	DMU	DEN/ Sønderborg	KAWASAKI	-	13	1:56.193	5.309	8	58,558
17	430	Valtteri Malin	SML	FIN/ Porvoo	KTM	KTM Motorsport Finland	12	1:56.204	5.320	9	58,552
18	198	Vytautas Bucas	LMSF	LTU/ Šiauliai	YAMAHA	TEAM Yamaha STC Racing	11	1:56.795	5.911	3	58,256
19	414	Erik Hugycz	MAMS	HUN/ Szurdokpusz	KTM	Team HTS KTM	12	1:56.907	6.023	6	58,200
20	312	Chris Gundermann	DMSB	GER/ Straufhain	YAMAHA	TEAM Yamaha STC Racing	11	1:57.731	6.847	7	57,793
21	49	Günter Schmidinger	OeAMTC	AUT/ Waldneukirc	HONDA	Team Mibag Honda Schmidinger	10	1:58.398	7.514	2	57,467
22	349	Vincent Seiler	FMS	SUI/Brot-Plamboz	KAWASAKI	HFfour-MX Raceland	12	1:58.502	7.618	11	57,417
23	366	Alain Schafer	FMS	SUI/Fribourg	KAWASAKI	HFfour-MX Raceland Team	10	1:59.007	8.123	9	57,173
24	795	Mark Szoke	MAMS	HUN/ Budapest	SUZUKI	-	13	1:59.082	8.198	10	57,137
25	941	Jeffrey Meurs	KNMV	NED/ Heilbronn	SUZUKI	Suzuki Reinecke	11	1:59.100	8.216	11	57,128
26	21	Mathias Jörgensen	DMSB	DEN/ Bjerge	SUZUKI	KMP-Honda-Rapsol-Racing-Team	11	1:59.896	9.012	7	56,749
27	906	Olivier Davet	FMS	SUI/ Siviriez	HUSQVARNA	STC-Racing Team	9	2:01.652	10.768	8	55,930
28	263	David Kraus	OeAMTC	AUT/Offenhausen	KTM	KTM Team Zweirad Reitbauer	8	2:02.226	11.342	4	55,667
29	191	Marcel Reuther	DMSB	GER/ Pleidelsheim	KTM	-	11	2:04.190	13.306	9	54,787
30	234	Stefan Frank	DMSB	GER/	KAWASAKI		9	2:04.595	13.711	8	54,609
31	159	Tobias Linke	DMSB	GER/ Berlin	KAWASAKI	Monster Energy Kawasaki Elf Team Pfeil	10	2:05.522	14.638	4	54,206
32	787	Thorsten Lindenmeyer	DMSB	GER/ Gaildorf	KAWASAKI	-	9	2:05.559	14.675	5	54,190
33	36	Michel Kaschny	DMSB	GER/ Borstel-Hoh	KAWASAKI	SH Racing Parts	8	2:05.984	15.100	7	54,007

## Announcements

Weather: sunny 31 degrees

These results are provisional until the conclusion of any judicial and technical matters



# ADAC MX Masters Ried i.I.

Klasse 1 Masters

HSV Ried 1,890 Km

Qualifying Group 2

08.08.2015 15:15

Qualifying (30:00 Time) started at 15:25:56

Lap	Time of Day	Lap Tm	S1 Tm	S2 Tm	Lap	Time of Day	Lap Tm	S1 Tm	S2 Tm
<b>(24) Tim Gajser</b>					<b>(149) Dennis Ullrich</b>				
1	15:32:32.939	<b>3:35.252</b>	1:26.338	2:08.914	1	15:31:21.260	<b>2:17.895</b>	1:31.944	45.951
2	15:34:36.627	<b>2:03.688</b>	1:19.971	43.717	2	15:33:17.411	<b>1:56.151</b>	1:16.640	39.511
3	15:36:33.952	<b>1:57.325</b>	1:15.081	42.244	3	15:37:00.904	<b>3:43.493</b>	1:38.402	2:05.091
4	15:38:26.770	<b>1:52.818</b>	1:14.636	38.182	4	15:39:12.854	<b>2:11.950</b>	1:25.437	46.513
5	15:41:50.498	<b>3:23.728</b>	1:32.800	1:50.928	5	15:41:07.359	<b>1:54.505</b>	1:16.145	<b>38.360</b>
6	15:43:42.309	<b>1:51.811</b>	1:13.983	37.828	6	15:43:28.011	<b>2:20.652</b>	1:29.111	51.541
7	15:46:55.319	<b>3:13.010</b>	1:26.484	1:46.526	7	15:45:22.420	<b>1:54.409</b>	<b>1:15.273</b>	39.136
8	15:49:26.477	<b>2:31.158</b>	1:28.968	1:02.190	8	15:49:43.026	<b>4:20.606</b>	1:31.076	2:49.530
9	15:51:17.361	<b>1:50.884</b>	1:13.474	<b>37.410</b>	9	15:52:07.362	<b>2:24.336</b>	1:36.293	48.043
10	15:53:42.290	<b>2:24.929</b>	1:27.749	57.180	10	15:54:19.348	<b>2:11.986</b>	1:22.030	49.956
11	15:55:33.733	<b>1:51.443</b>	<b>1:12.897</b>	38.546	11	15:56:13.463	<b>1:54.115</b>	1:15.277	38.838
12	15:57:51.018	<b>2:17.285</b>	1:31.529	45.756					
<b>(766) Pascal Rauchenecker</b>					<b>(134) Filip Neugebauer</b>				
1	15:31:27.381	<b>1:53.990</b>	1:15.152	38.838	1	15:32:15.770	<b>2:12.286</b>	1:27.684	44.602
2	15:33:59.345	<b>2:31.964</b>	1:43.462	48.502	2	15:34:14.412	<b>1:58.642</b>	1:18.260	40.382
3	15:36:27.223	<b>2:27.878</b>	1:37.690	50.188	3	15:36:21.715	<b>2:07.303</b>	1:18.591	48.712
4	15:38:51.935	<b>2:24.712</b>	1:20.308	1:04.404	4	15:38:19.158	<b>1:57.443</b>	1:17.202	40.241
5	15:40:44.869	<b>1:52.934</b>	1:14.172	38.762	5	15:40:35.089	<b>2:15.931</b>	1:27.293	48.638
6	15:44:13.289	<b>3:28.420</b>	1:38.032	1:50.388	6	15:42:32.212	<b>1:57.123</b>	1:17.101	40.022
7	15:46:50.864	<b>2:37.575</b>	1:45.103	52.472	7	15:44:41.477	<b>2:09.265</b>	1:23.672	45.593
8	15:49:03.089	<b>2:12.225</b>	1:25.501	46.724	8	15:46:36.241	<b>1:54.764</b>	1:15.351	39.413
9	15:50:55.300	<b>1:52.211</b>	1:14.218	37.993	9	15:48:30.443	<b>1:54.202</b>	<b>1:14.781</b>	39.421
10	15:54:14.812	<b>3:19.512</b>	1:45.225	1:34.287	10	15:52:59.277	<b>4:28.834</b>	1:47.393	2:41.441
11	15:56:05.819	<b>1:51.007</b>	<b>1:13.473</b>	<b>37.534</b>	11	15:54:54.565	<b>1:55.288</b>	1:16.329	<b>38.959</b>
					12	15:56:50.324	<b>1:55.759</b>	1:16.598	39.161
<b>(2) Gregory Aranda</b>					<b>(221) Sulivan Jaulin</b>				
1	15:32:13.283	<b>2:37.416</b>	1:44.115	53.301	1	15:31:42.395	<b>2:07.065</b>	1:18.286	48.779
2	15:35:45.146	<b>3:31.863</b>	1:16.141	2:15.722	2	15:33:38.950	<b>1:56.555</b>	1:16.508	40.047
3	15:38:12.115	<b>2:26.969</b>	1:41.645	45.324	3	15:36:09.112	<b>2:30.162</b>	1:32.877	57.285
4	15:40:06.480	<b>1:54.365</b>	1:14.885	39.480	4	15:38:04.516	<b>1:55.404</b>	1:15.827	39.577
5	15:45:01.890	<b>4:55.410</b>	1:41.691	3:13.719	5	15:43:00.185	<b>4:55.669</b>	1:35.912	3:19.757
6	15:48:28.184	<b>3:26.294</b>	1:38.783	1:47.511	6	15:44:56.041	<b>1:55.856</b>	1:16.443	39.413
7	15:50:20.311	<b>1:52.127</b>	1:14.059	<b>38.068</b>	7	15:47:21.503	<b>2:25.462</b>	1:39.967	45.495
8	15:55:52.837	<b>5:32.526</b>	2:02.730	3:29.796	8	15:49:15.811	<b>1:54.308</b>	<b>1:15.059</b>	<b>39.249</b>
9	15:57:44.649	<b>1:51.812</b>	<b>1:13.353</b>	38.459	9	15:56:03.513	<b>6:47.702</b>	1:50.669	4:57.033
<b>(997) Nathan Watson</b>					<b>(108) Kornel Nemeth</b>				
1	15:30:28.935	<b>2:12.065</b>	1:29.163	42.902	1	15:31:38.806	<b>1:56.846</b>	1:17.198	39.648
2	15:32:26.006	<b>1:57.071</b>	1:17.923	39.148	2	15:35:30.151	<b>3:51.345</b>	2:36.766	1:14.579
3	15:34:52.009	<b>2:26.003</b>	1:41.333	44.670	3	15:37:25.070	<b>1:54.919</b>	1:16.228	<b>38.691</b>
4	15:36:58.412	<b>2:06.403</b>	1:24.495	41.908	4	15:42:52.429	<b>5:27.359</b>	2:06.536	3:20.823
5	15:38:56.056	<b>1:57.644</b>	1:17.508	40.136	5	15:44:46.893	<b>1:54.464</b>	<b>1:15.160</b>	39.304
6	15:40:50.471	<b>1:54.415</b>	1:15.885	38.530	6	15:48:02.565	<b>3:15.672</b>	2:08.810	1:06.862
7	15:43:33.200	<b>2:42.729</b>	1:53.191	49.538	7	15:50:30.427	<b>2:27.862</b>	1:18.706	1:09.156
8	15:45:40.860	<b>2:07.660</b>	1:24.374	43.286					
9	15:47:34.982	<b>1:54.122</b>	1:15.569	38.553					
10	15:51:23.173	<b>3:48.191</b>	1:49.566	1:58.625					
11	15:53:16.550	<b>1:53.377</b>	<b>1:14.964</b>	<b>38.413</b>					
12	15:55:56.770	<b>2:40.220</b>	1:55.487	44.733					
13	15:58:13.592	<b>2:16.822</b>	1:28.099	48.723					
<b>(470) Todd Waters</b>					<b>(62) Klemen Gercar</b>				
1	15:31:05.580	<b>2:24.225</b>	1:33.742	50.483	1	15:31:15.618	<b>2:16.933</b>	1:28.084	48.849
2	15:33:00.771	<b>1:55.191</b>	1:16.026	39.165	2	15:33:28.531	<b>2:12.913</b>	1:27.731	45.182
3	15:34:56.162	<b>1:55.391</b>	1:16.346	39.045	3	15:35:24.983	<b>1:56.452</b>	1:16.732	39.720
4	15:37:01.459	<b>2:05.297</b>	1:22.989	42.308	4	15:39:49.211	<b>4:24.228</b>	1:33.187	2:51.041
5	15:38:56.887	<b>1:55.428</b>	1:15.986	39.442	5	15:42:14.504	<b>2:25.293</b>	1:35.016	50.277
6	15:40:51.659	<b>1:54.772</b>	1:15.657	39.115	6	15:44:09.125	<b>1:54.621</b>	<b>1:15.397</b>	<b>39.224</b>
7	15:43:10.258	<b>2:18.599</b>	1:32.969	45.630	7	15:48:41.932	<b>4:32.807</b>	1:35.332	2:57.475
8	15:45:17.777	<b>2:07.519</b>	1:25.984	41.535	8	15:50:57.674	<b>2:15.742</b>	1:29.328	46.414
9	15:47:11.249	<b>1:53.472</b>	<b>1:14.416</b>	39.056	9	15:53:21.717	<b>2:24.043</b>	1:18.100	1:05.943
10	15:49:05.235	<b>1:53.986</b>	1:14.931	39.055	10	15:55:16.399	<b>1:54.682</b>	1:15.398	39.284
11	15:53:22.207	<b>4:16.972</b>	1:27.562	2:49.410	11	15:58:06.506	<b>2:50.107</b>	1:55.364	54.743
<b>(75) Peter Irt</b>					<b>(75) Peter Irt</b>				
					1	15:30:53.965	<b>1:59.365</b>	1:18.460	40.905
					2	15:33:05.505	<b>2:11.540</b>	1:26.580	44.960

Timekeeping Meik Wagner:

Clerk of the course Stephan Saring:

Jury President Olaf Noack:


Reg. Nr MX 32/15

[www.mylaps.com](http://www.mylaps.com)

Printed: 08.08.2015 16:00:14

posted at: h

Licensed to: Motorsport Events



# ADAC MX Masters Ried i.I.

Klasse 1 Masters

HSV Ried 1,890 Km

Qualifying Group 2

08.08.2015 15:15

Qualifying (30:00 Time) started at 15:25:56

Lap	Time of Day	Lap Tm	S1 Tm	S2 Tm	Lap	Time of Day	Lap Tm	S1 Tm	S2 Tm
3	15:35:03.006	1:57.501	1:17.152	40.349	2	15:32:55.309	1:58.082	1:17.794	40.288
4	15:38:32.693	3:29.687	1:29.005	2:00.682	3	15:35:14.687	2:19.378	1:34.288	45.090
5	15:40:29.769	1:57.076	1:17.080	39.996	4	15:37:12.368	1:57.681	1:17.879	39.802
6	15:42:54.329	2:24.560	1:34.937	49.623	5	15:39:34.301	2:21.933	1:32.875	49.058
7	15:44:50.144	1:55.815	1:16.325	39.490	6	15:41:31.184	1:56.883	1:16.554	40.329
8	15:48:49.034	3:58.890	1:36.907	2:21.983	7	15:44:00.762	2:29.578	1:38.573	51.005
9	15:50:44.292	1:55.258	1:15.936	39.322	8	15:45:56.955	1:56.193	1:16.464	39.729
10	15:53:18.092	2:33.800	1:38.274	55.526	9	15:48:18.785	2:21.830	1:35.521	46.309
11	15:55:28.485	2:10.393	1:28.882	41.511	10	15:50:15.433	1:56.648	1:16.609	40.039
12	15:57:24.304	1:55.819	1:16.281	39.538	11	15:52:43.589	2:28.156	1:39.033	49.123
					12	15:54:40.659	1:57.070	1:16.658	40.412
					13	15:57:12.955	2:32.296	1:42.595	49.701

(64) Dominique Thury

1	15:31:51.122	2:32.020	1:38.631	53.389
2	15:33:48.322	1:57.200	1:17.955	39.245
3	15:36:28.214	2:39.892	1:49.390	50.502
4	15:38:24.257	1:56.043	1:16.946	39.097
5	15:42:29.210	4:04.953	1:50.185	2:14.768
6	15:44:25.008	1:55.798	1:16.626	39.172
7	15:47:09.011	2:44.003	1:54.030	49.973
8	15:49:04.406	1:55.395	1:16.259	39.136
9	15:51:55.711	2:51.305	1:48.837	1:02.468
10	15:53:52.413	1:56.702	1:17.118	39.584
11	15:55:49.309	1:56.896	1:17.187	39.709
12	15:58:40.943	2:51.634	1:51.520	1:00.114

(5) Kevin Wouts

1	15:32:17.569	2:11.929	1:27.021	44.908
2	15:34:37.492	2:19.923	1:36.897	43.026
3	15:37:09.961	2:32.469	1:17.426	1:15.043
4	15:39:06.615	1:56.654	1:16.426	40.228
5	15:44:42.536	5:35.921	1:40.229	3:55.692
6	15:47:42.136	2:59.600	1:41.741	1:17.859
7	15:49:52.990	2:10.854	1:27.799	43.055
8	15:51:49.707	1:56.717	1:16.597	40.120
9	15:54:02.227	2:12.520	1:28.901	43.619
10	15:55:57.817	1:55.590	1:16.193	39.397

(29) Henry Jacobi

1	15:31:37.789	2:24.912	1:33.753	51.159
2	15:33:35.688	1:57.899	1:18.076	39.823
3	15:36:11.969	2:36.281	1:43.592	52.689
4	15:39:25.835	3:13.866	1:26.010	1:47.856
5	15:41:23.221	1:57.386	1:17.872	39.514
6	15:43:34.498	2:11.277	1:28.564	42.713
7	15:45:30.389	1:55.891	1:16.332	39.559
8	15:47:51.101	2:20.712	1:31.630	49.082
9	15:49:47.255	1:56.154	1:16.568	39.586
10	15:53:28.804	3:41.549	1:37.916	2:03.633
11	15:55:53.978	2:25.174	1:37.660	47.514
12	15:57:50.566	1:56.588	1:16.372	40.216

(66) Tim Koch

1	15:31:09.502	2:01.366	1:20.653	40.713
2	15:33:08.034	1:58.532	1:18.459	40.073
3	15:35:34.993	2:26.959	1:35.727	51.232
4	15:37:32.112	1:57.119	1:17.707	39.412
5	15:43:02.471	5:30.359	1:38.769	3:51.590
6	15:44:59.139	1:56.668	1:17.317	39.351
7	15:47:32.078	2:32.939	1:40.170	52.769
8	15:49:28.549	1:56.471	1:16.803	39.668
9	15:51:25.845	1:57.296	1:17.997	39.299
10	15:54:22.282	2:56.437	1:44.565	1:11.872
11	15:56:18.315	1:56.033	1:16.825	39.208

(136) Stefan Kjer Olsen

1	15:30:57.227	2:07.611	1:20.622	46.989
---	--------------	----------	----------	--------

(430) Valtteri Malin

1	15:30:23.941	2:00.008	1:19.139	40.869
2	15:32:23.751	1:59.810	1:19.523	40.287
3	15:36:13.726	3:49.975	1:37.250	2:12.725
4	15:38:14.641	2:00.915	1:19.069	41.846
5	15:40:37.003	2:22.362	1:34.654	47.708
6	15:42:35.323	1:58.320	1:17.950	40.370
7	15:44:55.689	2:20.366	1:34.917	45.449
8	15:47:24.088	2:28.399	1:42.078	46.321
9	15:49:20.292	1:56.204	1:16.676	39.528
10	15:51:48.088	2:27.796	1:36.281	51.515
11	15:53:44.455	1:56.367	1:16.526	39.841
12	15:56:00.926	2:16.471	1:30.700	45.771

(198) Vytautas Bucas

1	15:30:39.490	1:58.811	1:18.841	39.970
2	15:33:23.127	2:43.637	1:35.917	1:07.720
3	15:35:19.922	1:56.795	1:17.204	39.591
4	15:39:48.017	4:28.095	1:39.452	2:48.643
5	15:42:09.100	2:21.083	1:29.354	51.729
6	15:46:30.452	4:21.352	1:17.773	3:03.579
7	15:48:28.905	1:58.453	1:18.083	40.370
8	15:51:07.174	2:38.269	1:50.568	47.701
9	15:53:06.793	1:59.619	1:18.089	41.530
10	15:55:44.039	2:37.246	1:50.960	46.286
11	15:57:42.521	1:58.482	1:18.238	40.244

(414) Erik Hugyecz

1	15:31:16.926	2:17.239	1:30.247	46.992
2	15:33:16.451	1:59.525	1:18.723	40.802
3	15:35:48.445	2:31.994	1:45.096	46.898
4	15:37:47.377	1:58.932	1:18.356	40.576
5	15:40:22.828	2:35.451	1:50.034	45.417
6	15:42:19.735	1:56.907	1:17.004	39.903
7	15:44:54.257	2:34.522	1:40.148	54.374
8	15:47:14.842	2:20.585	1:31.600	48.985
9	15:49:12.208	1:57.366	1:17.216	40.150
10	15:51:59.200	2:46.992	2:00.210	46.782
11	15:53:57.016	1:57.816	1:17.485	40.331
12	15:56:39.756	2:42.740	1:49.430	53.310

(312) Chris Gundermann

1	15:30:47.272	2:01.670	1:20.511	41.159
2	15:32:47.637	2:00.365	1:19.738	40.627
3	15:35:17.383	2:29.746	1:41.635	48.111
4	15:37:16.233	1:58.850	1:18.725	40.125
5	15:39:37.576	2:21.343	1:33.420	47.923
6	15:41:55.442	2:17.866	1:18.223	59.643
7	15:43:53.173	1:57.731	1:17.475	40.256
8	15:48:22.883	4:29.710	1:42.814	2:46.896
9	15:51:33.798	3:10.915	1:59.425	1:11.490
10	15:53:34.241	2:00.443	1:18.223	42.220
11	15:56:28.036	2:53.795	1:56.616	57.179



# ADAC MX Masters Ried i.I.

Klasse 1 Masters


HSV Ried 1,890 Km

Qualifying Group 2

08.08.2015 15:15

Qualifying (30:00 Time) started at 15:25:56

Lap	Time of Day	Lap Tm	S1 Tm	S2 Tm	Lap	Time of Day	Lap Tm	S1 Tm	S2 Tm
<b>(49) Günter Schmidinger</b>					<b>(21) Mathias Jörgensen</b>				
1	15:34:00.919	<b>2:01.010</b>	1:20.052	40.958	1	15:30:36.013	<b>2:02.132</b>	1:20.886	41.246
2	15:35:59.317	<b>1:58.398</b>	1:18.257	<b>40.141</b>	2	15:32:36.953	<b>2:00.940</b>	1:19.746	41.194
3	15:37:57.963	<b>1:58.646</b>	1:18.386	40.260	3	15:35:55.617	<b>3:18.664</b>	1:48.834	1:29.830
4	15:39:56.366	<b>1:58.403</b>	1:18.060	40.343	4	15:38:00.993	<b>2:05.376</b>	1:19.298	46.078
5	15:44:15.172	<b>4:18.806</b>	1:53.012	2:25.794	5	15:40:01.965	<b>2:00.972</b>	1:20.085	40.887
6	15:46:56.986	<b>2:41.814</b>	1:45.296	56.518	6	15:45:33.018	<b>5:31.053</b>	1:50.736	3:40.317
7	15:49:27.256	<b>2:30.270</b>	1:34.169	56.101	7	15:47:32.914	<b>1:59.896</b>	<b>1:19.217</b>	<b>40.679</b>
8	15:51:30.207	<b>2:02.951</b>	<b>1:17.914</b>	45.037	8	15:50:23.008	<b>2:50.094</b>	1:55.354	54.740
9	15:53:30.171	<b>1:59.964</b>	1:18.738	41.226	9	15:53:10.471	<b>2:47.463</b>	1:54.142	53.321
10	15:55:31.232	<b>2:01.061</b>	1:19.634	41.427	10	15:55:10.963	<b>2:00.492</b>	1:19.511	40.981
					11	15:57:47.837	<b>2:36.874</b>	1:46.086	50.788
<b>(349) Vincent Seiler</b>					<b>(906) Olivier Davet</b>				
1	15:30:15.479	<b>2:03.650</b>	1:21.999	41.651	1	15:30:30.055	<b>2:03.266</b>	1:22.173	41.093
2	15:32:18.359	<b>2:02.880</b>	1:21.406	41.474	2	15:32:33.759	<b>2:03.704</b>	1:22.228	41.476
3	15:34:21.161	<b>2:02.802</b>	1:20.727	42.075	3	15:35:09.362	<b>2:35.603</b>	1:45.975	49.628
4	15:37:02.644	<b>2:41.483</b>	1:44.200	57.283	4	15:37:11.541	<b>2:02.179</b>	1:21.373	<b>40.806</b>
5	15:39:17.017	<b>2:14.373</b>	1:30.998	43.375	5	15:43:38.738	<b>6:27.197</b>	1:43.140	4:44.057
6	15:41:19.047	<b>2:02.030</b>	1:20.059	41.971	6	15:45:42.767	<b>2:04.029</b>	1:22.233	41.796
7	15:43:20.280	<b>2:01.233</b>	1:20.308	40.925	7	15:49:34.335	<b>3:51.568</b>	2:25.807	1:25.761
8	15:45:21.472	<b>2:01.192</b>	1:20.326	40.866	8	15:51:35.987	<b>2:01.652</b>	<b>1:20.433</b>	41.219
9	15:49:44.409	<b>4:22.937</b>	1:52.825	2:30.112	9	15:55:38.694	<b>4:02.707</b>	2:01.117	2:01.590
10	15:51:44.511	<b>2:00.102</b>	1:19.541	40.561					
11	15:53:43.013	<b>1:58.502</b>	<b>1:18.854</b>	<b>39.648</b>	<b>(263) David Kraus</b>				
12	15:56:47.167	<b>3:04.154</b>	2:04.883	59.271	1	15:30:12.362	<b>2:04.765</b>	1:22.893	41.872
<b>(366) Alain Schafer</b>					2	15:33:17.479	<b>3:05.117</b>	1:40.623	1:24.494
1	15:30:21.282	<b>2:02.064</b>	1:20.934	41.130	3	15:35:49.885	<b>2:32.406</b>	1:35.352	57.054
2	15:32:52.957	<b>2:31.675</b>	1:39.330	52.345	4	15:37:52.111	<b>2:02.226</b>	<b>1:20.746</b>	<b>41.480</b>
3	15:34:52.589	<b>1:59.632</b>	1:19.387	40.245	5	15:42:43.820	<b>4:51.709</b>	1:49.430	3:02.279
4	15:38:43.389	<b>3:50.800</b>	1:33.687	2:17.113	6	15:44:47.689	<b>2:03.869</b>	1:21.966	41.903
5	15:40:42.803	<b>1:59.414</b>	1:19.086	40.328	7	15:47:27.508	<b>2:39.819</b>	1:44.889	54.930
6	15:45:10.114	<b>4:27.311</b>	1:36.685	2:50.626	8	15:57:00.789	<b>9:33.281</b>	1:39.502	7:53.779
7	15:47:09.935	<b>1:59.821</b>	1:19.989	<b>39.832</b>	<b>(191) Marcel Reuther</b>				
8	15:51:02.115	<b>3:52.180</b>	1:37.817	2:14.363	1	15:32:01.285	<b>2:17.973</b>	1:26.594	51.379
9	15:53:01.122	<b>1:59.007</b>	<b>1:18.924</b>	40.083	2	15:34:09.052	<b>2:07.767</b>	1:24.927	42.840
10	15:56:34.833	<b>3:33.711</b>	1:38.182	1:55.529	3	15:36:14.878	<b>2:05.826</b>	1:23.276	42.550
<b>(795) Mark Szoke</b>					4	15:38:19.994	<b>2:05.116</b>	1:23.009	42.107
1	15:30:14.055	<b>2:04.263</b>	1:22.137	42.126	5	15:41:08.049	<b>2:48.055</b>	1:40.983	1:07.072
2	15:32:36.479	<b>2:22.424</b>	1:36.107	46.317	6	15:43:12.673	<b>2:04.624</b>	<b>1:22.180</b>	42.444
3	15:34:38.991	<b>2:02.512</b>	1:20.799	41.713	7	15:48:05.048	<b>4:52.375</b>	1:47.270	3:05.105
4	15:36:40.358	<b>2:01.367</b>	1:20.228	41.139	8	15:50:41.445	<b>2:36.397</b>	1:41.482	54.915
5	15:39:03.351	<b>2:22.993</b>	1:33.245	49.748	9	15:52:45.635	<b>2:04.190</b>	1:22.780	<b>41.410</b>
6	15:42:42.387	<b>3:39.036</b>	1:20.553	2:18.483	10	15:55:54.804	<b>3:09.169</b>	2:05.359	1:03.810
7	15:44:43.704	<b>2:01.317</b>	1:19.957	41.360	11	15:58:55.429	<b>3:00.625</b>	2:00.872	59.753
8	15:47:03.002	<b>2:19.298</b>	1:33.796	45.502	<b>(234) Stefan Frank</b>				
9	15:49:15.571	<b>2:12.569</b>	1:26.574	45.995	1	15:31:54.644	<b>2:09.616</b>	1:26.198	43.418
10	15:51:14.653	<b>1:59.082</b>	1:18.580	<b>40.502</b>	2	15:34:02.743	<b>2:08.099</b>	1:25.115	42.984
11	15:53:34.217	<b>2:19.564</b>	1:31.150	48.414	3	15:37:38.002	<b>3:35.259</b>	2:11.292	1:23.967
12	15:55:35.511	<b>2:01.294</b>	<b>1:18.473</b>	42.821	4	15:39:43.755	<b>2:05.753</b>	1:22.542	43.211
13	15:57:35.633	<b>2:00.122</b>	1:19.416	40.706	5	15:42:40.060	<b>2:56.305</b>	1:52.552	1:03.753
<b>(941) Jeffrey Meurs</b>					6	15:44:46.824	<b>2:06.764</b>	1:23.712	43.052
1	15:31:24.469	<b>2:03.415</b>	1:21.652	41.763	7	15:49:36.237	<b>4:49.413</b>	1:58.214	2:51.199
2	15:33:55.270	<b>2:30.801</b>	1:40.913	49.888	8	15:51:40.832	<b>2:04.595</b>	<b>1:21.900</b>	<b>42.695</b>
3	15:35:57.386	<b>2:02.116</b>	1:20.794	41.322	9	15:54:53.577	<b>3:12.745</b>	2:09.479	1:03.266
4	15:38:35.941	<b>2:38.555</b>	1:44.105	54.450	<b>(159) Tobias Linke</b>				
5	15:40:37.669	<b>2:01.728</b>	1:19.813	41.915	1	15:31:00.827	<b>2:08.718</b>	1:25.662	43.056
6	15:43:04.494	<b>2:26.825</b>	1:36.006	50.819	2	15:33:07.159	<b>2:06.332</b>	1:23.474	42.858
7	15:45:05.418	<b>2:00.924</b>	1:19.834	41.090	3	15:36:34.262	<b>3:27.103</b>	1:40.970	1:46.133
8	15:49:48.431	<b>4:43.013</b>	1:39.766	3:03.247	4	15:38:39.784	<b>2:05.522</b>	<b>1:23.267</b>	42.255
9	15:51:48.998	<b>2:00.567</b>	1:19.683	40.884	5	15:40:46.671	<b>2:06.887</b>	1:24.495	42.392
10	15:54:31.592	<b>2:42.594</b>	1:53.628	48.966	6	15:45:47.609	<b>5:00.938</b>	1:43.970	3:16.968
11	15:56:30.692	<b>1:59.100</b>	<b>1:18.234</b>	<b>40.866</b>					



# ADAC MX Masters Ried i.I.

Klasse 1 Masters

HSV Ried 1,890 Km

Qualifying Group 2

08.08.2015 15:15

Qualifying (30:00 Time) started at 15:25:56

Lap	Time of Day	Lap Tm	S1 Tm	S2 Tm	Lap	Time of Day	Lap Tm	S1 Tm	S2 Tm
7	15:47:54.201	<b>2:06.592</b>	1:23.925	42.667					
8	15:50:00.090	<b>2:05.889</b>	1:23.856	<b>42.033</b>					
9	15:54:06.048	<b>4:05.958</b>	1:43.482	2:22.476					
10	15:56:13.534	<b>2:07.486</b>	1:24.307	43.179					

(787) Thorsten Lindenmeyer

1	15:31:32.639	<b>2:09.671</b>	1:26.206	43.465
2	15:34:42.875	<b>3:10.236</b>	1:58.020	1:12.216
3	15:36:50.375	<b>2:07.500</b>	1:24.709	42.791
4	15:41:15.613	<b>4:25.238</b>	1:48.285	2:36.953
5	15:43:21.172	<b>2:05.559</b>	<b>1:23.015</b>	42.544
6	15:48:06.948	<b>4:45.776</b>	2:00.592	2:45.184
7	15:50:42.819	<b>2:35.871</b>	1:41.094	54.777
8	15:52:48.657	<b>2:05.838</b>	1:23.617	<b>42.221</b>
9	15:57:35.402	<b>4:46.745</b>	2:05.151	2:41.594

(36) Michel Kaschny

1	15:31:53.710	<b>2:10.524</b>	1:27.470	43.054
2	15:34:31.019	<b>2:37.309</b>	1:48.119	49.190
3	15:36:53.413	<b>2:22.394</b>	1:25.861	56.533
4	15:39:00.993	<b>2:07.580</b>	1:24.084	43.496
5	15:43:37.549	<b>4:36.556</b>	1:59.591	2:36.965
6	15:46:06.718	<b>2:29.169</b>	1:39.578	49.591
7	15:48:12.702	<b>2:05.984</b>	<b>1:23.736</b>	<b>42.248</b>
8	15:51:09.268	<b>2:56.566</b>	1:58.772	57.794

**ADAC MX MASTERS Ried (AUT) 8. -9. August 2015****Class: MX Masters****Tracklength: 1.890 m****Startgrid Last Chance****Start-Time: 8th of August 17h00**

Pos.	No.	Name	FNM	Nat./Hometown	Trademark	Entrant / Team
1	136	Olsen, Stefan Kjer	DMU	DEN/ Sønderborg	KAWASAKI	-
2	161	Reuther, Lars	DMSB	GER/ Pleidelsheim	KTM	Reuther Motocross
3	430	Malin, Valtteri	SML	FIN/ Porvoo	KTM	KTM Motorsport Finland
4	48	Schmidinger, Andreas	ÖAMTC	AUT/Waldneukirchen	HONDA	TEAM MIBAG SCHMIDINGER
5	198	Bucas, Vytautas	LMSF	LTU/ Šiauliai	YAMAHA	TEAM Yamaha STC Racing
6	20	Dapor, Dario Gianni	DMSB	GER/ Biebergemünd	YAMAHA	ADAC Hessen-Thüringen
7	414	Hugyecz, Erik	MAMS	HUN/ Szurdokpuspöki	KTM	Team HTS KTM
8	352	Bermanschläger, Manuel	OeAMTC	AUT/ Taiskirchen	KAWASAKI	Team Ernecker
9	312	Gundermann, Chris	DMSB	GER/ Straufhain	YAMAHA	TEAM Yamaha STC Racing
10	981	Schaller, Maik	DMSB	GER/ Rudersberg	KTM	KTM Kosak Racing Team
11	49	Schmidinger, Günter	OeAMTC	AUT/ Waldneukirchen	HONDA	Team Mibag Honda Schmidinger
12	240	Cervenka, Ladislav	ACCR	CZE/ Aš	KTM	HULHO MX TEAM AŠ
13	349	Seiler, Vincent	FMS	SUI/Brot-Plamboz	KAWASAKI	HFour-MX Raceland
14	265	Heinz, Christoph	OeAMTC	AUT/kasten	HUSQVARNA	Team Damianik
15	366	Schafer, Alain	FMS	SUI/Fribourg	KAWASAKI	HFour-MX Raceland Team
16	186	Kalina, Nikolaus	OeAMTC	AUT/Hennersdorf	KAWASAKI	Damianik Racing Team
17	795	Szoke, Mark	MAMS	HUN/ Budapest	SUZUKI	-
18	327	Wimmer, Patrick	OeAMTC	AUT/Schiedelberg	KTM	Mx Greenergy willhaben.at
19	941	Meurs, Jeffrey	KNMV	NED/ Heilbronn	SUZUKI	Suzuki Reinecke
20	228	Lhotsky, Tomas	ACCR	CZE/ Kynšperk nad Ohří	KTM	HULHO MX TEAM AŠ
21	21	Jørgensen, Mathias	DMSB	DEN/ Bjerge	SUZUKI	KMP-Honda-Rapsol-Racing-Team
22	383	Hudak, Peter	SMF	SVK/Matuskovo	KTM	-
23	906	Davet, Olivier	FMS	SUI/ Sviriez	HUSQVARNA	STC-Racing Team
24	869	Köder, Daniel	DMSB	GER/ Mittelfischach	KAWASAKI	-
25	263	Kraus, David	OeAMTC	AUT/Offenhausen	KTM	KTM Team Zweirad Reitbauer
26	791	Beste, Lutz	DMSB	GER/Forst	HONDA	KMP-Honda-Repsol-Racing
27	191	Reuther, Marcel	DMSB	GER/ Pleidelsheim	KTM	-
28	128	Buttinger, Sebastian	OeAMTC	AUT/Haag am Hausruck	HUSQVARNA	HSV-Ried
29	234	Frank, Stefan	DMSB	GER/	KAWASAKI	-
30	924	Stocker, Uli	DMSB	GER/ Altshausen	SUZUKI	-
31	159	Linke, Tobias	DMSB	GER/ Berlin	KAWASAKI	Monster Energy Kawasaki Elf Team Pfeil
32	787	Lindenmeyer, Thorsten	DMSB	GER/ Gaildorf	KAWASAKI	-
33	36	Kaschny, Michel	DMSB	GER/ Borstel-Hohenraden	KAWASAKI	SH Racing Parts

Reserve

**Announcements: These results are provisional until the conclusion of any judicial and technical matters**

Clerk of the course Stephan Saring:

Jury President Olaf Noack:

Timekeeping Meik Wagner:

Posted at: h

Printed: 08.08.2015 16:01

Reg. Nr MX 32/15



# ADAC MX Masters Ried i.I.

Klasse 1 Masters

HSV Ried 1,890 Km

Last Chance Race

08.08.2015 17:00

Race (20:00 and 2 Laps) started at 17:29:52

Pos	No.	Name	FNM	Nat/Hometown	Trademark	Entrant / Team	Laps	Total Tm	Diff	Best Tm	In Lap	Points
1	136	Stefan Kjer Olsen	DMU	DEN/ Sønderborg	KAWASAKI	-	12	24:28.193		2:01.043	8	0
2	161	Lars Reuther	DMSB	GER/ Pleidelsheim	KTM	Reuther Motocross	12	24:53.778	25.585	2:02.665	4	0
3	414	Erik Huguycz	MAMS	HUN/ Szurdokpuspöki	KTM	Team HTS KTM	12	25:01.971	33.778	2:02.610	5	0
4	198	Vytautas Bucas	LMSF	LTU/ Siauliai	YAMAHA	TEAM Yamaha STC Racing	12	25:06.836	38.643	2:03.070	4	0
5	366	Alain Schafer	FMS	SUI/Fribourg	KAWASAKI	HFour-MX Raceland Team	12	25:07.729	39.536	2:04.127	3	0
6	430	Valtteri Malin	SML	FIN/ Porvoo	KTM	KTM Motorsport Finland	12	25:07.869	39.676	2:03.507	3	0
7	349	Vincent Seiler	FMS	SUI/Brot-Plamboz	KAWASAKI	HFour-MX Raceland	12	25:09.286	41.093	2:04.178	4	0
8	795	Mark Szoke	MAMS	HUN/ Budapest	SUZUKI	-	12	25:10.198	42.005	2:03.250	4	0
9	48	Andreas Schmidinger	OAMTC	AUT/Waldneukirchen	HONDA	TEAM MIBAG SCHMIDINGER	12	25:17.961	49.768	2:04.901	2	0
10	327	Patrick Wimmer	OeAMTC	AUT/Schiedelsberg	KTM	Mx Greenergy willhaben.at	12	25:31.734	1:03.541	2:05.870	7	0
11	191	Marcel Reuther	DMSB	GER/ Pleidelsheim	KTM	-	12	25:34.874	1:06.681	2:05.041	5	0
12	265	Christoph Heinz	OeAMTC	AUT/kasten	HUSQVARNA	Team Damianik	12	25:40.340	1:12.147	2:05.225	10	0
13	312	Chris Gundermann	DMSB	GER/ Straufhain	YAMAHA	TEAM Yamaha STC Racing	12	25:42.820	1:14.627	2:02.956	8	0
14	186	Nikolaus Kalina	OeAMTC	AUT/Hennersdorf	KAWASAKI	Damianik Racing Team	12	25:44.260	1:16.067	2:06.029	4	0
15	352	Manuel Bermanschläg	OeAMTC	AUT/ Taiskirchen	KAWASAKI	Team Ernecker	12	25:51.234	1:23.041	2:05.168	5	0
16	981	Maik Schaller	DMSB	GER/ Rudersberg	KTM	KTM Kosak Racing Team	12	25:56.958	1:28.765	2:05.327	9	0
17	228	Tomas Lhotsky	ACCR	CZE/ Kynšperk nad Ohří	KTM	HULHO MX TEAM AS	12	25:58.443	1:30.250	2:05.494	11	0
18	159	Tobias Linke	DMSB	GER/ Berlin	KAWASAKI	Monster Energy Kawasaki Elf Tea	12	26:01.117	1:32.924	2:08.027	5	0
19	240	Ladislav Cervenka	ACCR	CZE/ As	KTM	HULHO MX TEAM AS	12	26:05.349	1:37.156	2:08.542	4	0
20	906	Olivier Davet	FMS	SUI/ Sviriez	HUSQVARNA	STC-Racing Team	12	26:16.474	1:48.281	2:06.144	6	0
21	869	Daniel Köder	DMSB	GER/ Mittelfischach	KAWASAKI	-	12	26:21.511	1:53.318	2:08.364	3	0
22	787	Thorsten Lindenmeyer	DMSB	GER/ Gaildorf	KAWASAKI	-	11	24:29.869	1 Lap	2:11.065	5	0
23	36	Michel Kaschny	DMSB	GER/ Borstel-Hohenrader	KAWASAKI	SH Racing Parts	11	24:36.039	1 Lap	2:10.570	5	0
24	234	Stefan Frank	DMSB	GER/	KAWASAKI	-	11	24:48.059	1 Lap	2:10.244	2	0
25	21	Mathias Jörgensen	DMSB	DEN/ Bjerger	SUZUKI	KMP-Honda-Rapsol-Racing-Team	11	24:50.604	1 Lap	2:07.348	5	0

Not classified (75% = 9 Laps)

DNF	383	Peter Hudak	SMF	SVK/Matuskovo	KTM	-	9	19:54.544	DNF	2:08.743	9	0
DNF	20	Dario Gianni Dapor	DMSB	GER/ Biebergemünd	YAMAHA	ADAC Hessen-Thüringen	8	17:07.602	DNF	2:03.955	3	0
DNF	128	Sebastian Buttinger	OeAMTC	AUT/Haag am Hausruck	HUSQVARNA	HSV-Ried	7	15:44.059	DNF	2:12.326	6	0
DNF	263	David Kraus	OeAMTC	AUT/Offenhausen	KTM	KTM Team Zweirad Reitbauer	6	13:14.674	DNF	2:09.326	4	0
DNF	791	Lutz Beste	DMSB	GER/Forst	HONDA	KMP-Honda-Repsol-Racing	3	6:47.149	DNF	2:11.846	3	0
DNF	924	Uli Stocker	DMSB	GER/ Altshausen	SUZUKI	-	3	6:55.637	DNF	2:14.285	3	0
DNF	941	Jeffrey Meurs	KNMV	NED/ Heilbronn	SUZUKI	Suzuki Reinecke	1	2:12.833	DNF		0	0

## Announcements

Weather: sunny 33 degrees  
 These results are provisional until the conclusion of any judicial and technical matters  
 No. 312 under investigation  
 No. 312 time penalty 30 sec. / decision steward  
 Started: 32 Classified: 25 Not classified: 7

Margin of Victory	Ø km/h	Best Lap Tm	km/h	Best Lap by
25.585	55,611	2:01.043	56,211	136 - Stefan Kjer Olsen

Official Timing [www.camp-company.de](http://www.camp-company.de) / [www.motorsport-events.se](http://www.motorsport-events.se)

Orbits

Timekeeping Meik Wagner:

Clerk of the course Stephan Saring:

[www.mylaps.com](http://www.mylaps.com)

Jury President Olaf Noack:

Reg. Nr MX 32/15

Licensed to: Motorsport Events

Printed: 08.08.2015 18:01:02

posted at:

h



# ADAC MX Masters Ried i.I.

Klasse 1 Masters

HSV Ried 1,890 Km

Last Chance Race

08.08.2015 17:00

Race (20:00 and 2 Laps) started at 17:29:52

Lap	Time of Day	Lap Tm	S1 Tm	S2 Tm	Lap	Time of Day	Lap Tm	S1 Tm	S2 Tm
<b>(136) Stefan Kjer Olsen</b>					9	17:48:42.608	<b>2:05.139</b>	1:22.627	42.512
1	17:31:52.162			<b>40.938</b>	10	17:50:48.206	<b>2:05.598</b>	1:23.082	42.516
2	17:33:53.597	<b>2:01.435</b>	1:20.326	41.109	11	17:52:54.243	<b>2:06.037</b>	1:23.191	42.846
3	17:35:55.265	<b>2:01.668</b>	1:20.332	41.336	12	17:55:00.559	<b>2:06.316</b>	1:23.337	42.979
4	17:37:57.352	<b>2:02.087</b>	1:20.806	41.281	<b>(430) Valteri Malin</b>				
5	17:39:59.447	<b>2:02.095</b>	1:20.462	41.633	1	17:32:01.643			43.859
6	17:42:02.212	<b>2:02.765</b>	1:20.997	41.768	2	17:34:08.616	<b>2:06.973</b>	1:24.227	42.746
7	17:44:04.909	<b>2:02.697</b>	1:20.848	41.849	3	17:36:12.123	<b>2:03.507</b>	1:21.851	<b>41.656</b>
8	17:46:05.952	<b>2:01.043</b>	<b>1:19.440</b>	41.603	4	17:38:16.091	<b>2:03.968</b>	<b>1:21.760</b>	42.208
9	17:48:08.553	<b>2:02.601</b>	1:20.895	41.706	5	17:40:22.172	<b>2:06.081</b>	1:23.304	42.777
10	17:50:11.611	<b>2:03.058</b>	1:21.499	41.559	6	17:42:27.159	<b>2:04.987</b>	1:21.914	43.073
11	17:52:16.052	<b>2:04.441</b>	1:22.338	42.103	7	17:44:31.682	<b>2:04.523</b>	1:22.405	42.118
12	17:54:21.023	<b>2:04.971</b>	1:22.564	42.407	8	17:46:38.151	<b>2:06.469</b>	1:23.686	42.783
<b>(161) Lars Reuther</b>					9	17:48:43.587	<b>2:05.436</b>	1:23.168	42.268
1	17:31:55.544			42.594	10	17:50:49.153	<b>2:05.566</b>	1:23.466	42.100
2	17:33:59.602	<b>2:04.058</b>	1:21.957	42.101	11	17:52:54.725	<b>2:05.572</b>	1:23.753	41.819
3	17:36:02.440	<b>2:02.838</b>	1:21.806	<b>41.032</b>	12	17:55:00.699	<b>2:05.974</b>	1:23.401	42.573
4	17:38:05.105	<b>2:02.665</b>	<b>1:21.195</b>	41.470	<b>(349) Vincent Seiler</b>				
5	17:40:08.580	<b>2:03.475</b>	1:21.806	41.669	1	17:31:58.410			42.634
6	17:42:12.118	<b>2:03.538</b>	1:22.176	41.362	2	17:34:05.199	<b>2:06.789</b>	1:24.981	41.808
7	17:44:15.767	<b>2:03.649</b>	1:21.837	41.812	3	17:36:09.438	<b>2:04.239</b>	<b>1:22.350</b>	41.889
8	17:46:19.486	<b>2:03.719</b>	1:21.864	41.855	4	17:38:13.616	<b>2:04.178</b>	1:22.501	<b>41.677</b>
9	17:48:24.107	<b>2:04.621</b>	1:22.184	42.437	5	17:40:18.810	<b>2:05.194</b>	1:23.181	42.013
10	17:50:29.766	<b>2:05.659</b>	1:23.113	42.546	6	17:42:24.889	<b>2:06.079</b>	1:23.329	42.750
11	17:52:37.959	<b>2:08.193</b>	1:25.330	42.863	7	17:44:30.300	<b>2:05.411</b>	1:22.584	42.827
12	17:54:46.608	<b>2:08.649</b>	1:25.374	43.275	8	17:46:35.922	<b>2:05.622</b>	1:22.867	42.755
<b>(414) Erik Hugyecz</b>					9	17:48:41.778	<b>2:05.856</b>	1:23.416	42.440
1	17:31:56.468			42.814	10	17:50:47.652	<b>2:05.874</b>	1:22.915	42.959
2	17:34:00.155	<b>2:03.687</b>	1:21.874	<b>41.813</b>	11	17:52:56.132	<b>2:08.480</b>	1:26.031	42.449
3	17:36:04.612	<b>2:04.457</b>	1:22.300	42.157	12	17:55:02.116	<b>2:05.984</b>	1:23.101	42.883
4	17:38:07.454	<b>2:02.842</b>	1:20.989	41.853	<b>(795) Mark Szoke</b>				
5	17:40:10.064	<b>2:02.610</b>	<b>1:20.715</b>	41.895	1	17:32:03.446			42.715
6	17:42:13.889	<b>2:03.825</b>	1:21.651	42.174	2	17:34:10.116	<b>2:06.670</b>	1:22.893	43.777
7	17:44:19.992	<b>2:06.103</b>	1:22.791	43.312	3	17:36:14.418	<b>2:04.302</b>	1:23.029	<b>41.273</b>
8	17:46:25.052	<b>2:05.060</b>	1:21.837	43.223	4	17:38:17.668	<b>2:03.250</b>	<b>1:21.093</b>	42.157
9	17:48:31.270	<b>2:06.218</b>	1:23.437	42.781	5	17:40:23.305	<b>2:05.637</b>	1:22.644	42.993
10	17:50:37.250	<b>2:05.980</b>	1:23.186	42.794	6	17:42:28.819	<b>2:05.514</b>	1:23.611	41.903
11	17:52:43.711	<b>2:06.461</b>	1:23.633	42.828	7	17:44:33.306	<b>2:04.487</b>	1:22.956	41.531
12	17:54:54.801	<b>2:11.090</b>	1:25.074	46.016	8	17:46:38.660	<b>2:05.354</b>	1:23.017	42.337
<b>(198) Vytautas Bucas</b>					9	17:48:44.971	<b>2:06.311</b>	1:23.878	42.433
1	17:31:57.131			42.564	10	17:50:48.618	<b>2:03.647</b>	1:21.690	41.957
2	17:34:00.811	<b>2:03.680</b>	1:22.063	41.617	11	17:52:56.666	<b>2:08.048</b>	1:25.484	42.564
3	17:36:05.007	<b>2:04.196</b>	1:22.772	<b>41.424</b>	12	17:55:03.028	<b>2:06.362</b>	1:23.168	43.194
4	17:38:08.077	<b>2:03.070</b>	<b>1:21.451</b>	41.619	<b>(48) Andreas Schmidinger</b>				
5	17:40:12.834	<b>2:04.757</b>	1:22.141	42.616	1	17:31:54.427			42.084
6	17:42:18.748	<b>2:05.914</b>	1:22.913	43.001	2	17:33:59.328	<b>2:04.901</b>	<b>1:22.442</b>	42.459
7	17:44:27.179	<b>2:08.431</b>	1:25.329	43.102	3	17:36:06.602	<b>2:07.274</b>	1:25.128	42.146
8	17:46:34.887	<b>2:07.708</b>	1:23.766	43.942	4	17:38:12.306	<b>2:05.704</b>	1:23.533	42.171
9	17:48:40.734	<b>2:05.847</b>	1:22.936	42.911	5	17:40:17.530	<b>2:05.224</b>	1:23.255	<b>41.969</b>
10	17:50:46.683	<b>2:05.949</b>	1:23.523	42.426	6	17:42:23.998	<b>2:06.468</b>	1:23.893	42.575
11	17:52:53.332	<b>2:06.649</b>	1:23.836	42.813	7	17:44:29.538	<b>2:05.540</b>	1:23.176	42.364
12	17:54:59.666	<b>2:06.334</b>	1:23.842	42.492	8	17:46:36.986	<b>2:07.448</b>	1:24.813	42.635
<b>(366) Alain Schafer</b>					9	17:48:45.631	<b>2:08.645</b>	1:25.352	43.293
1	17:32:00.699			43.157	10	17:50:53.031	<b>2:07.400</b>	1:25.296	42.104
2	17:34:07.024	<b>2:06.325</b>	1:24.040	42.285	11	17:53:00.263	<b>2:07.232</b>	1:24.414	42.818
3	17:36:11.151	<b>2:04.127</b>	1:21.988	42.139	12	17:55:10.791	<b>2:10.528</b>	1:26.561	43.967
4	17:38:15.335	<b>2:04.184</b>	<b>1:21.748</b>	42.436	<b>(327) Patrick Wimmer</b>				
5	17:40:20.319	<b>2:04.984</b>	1:23.217	<b>41.767</b>	1	17:31:59.419			43.062
6	17:42:25.652	<b>2:05.333</b>	1:22.656	42.677	2	17:34:09.461	<b>2:10.042</b>	1:26.178	43.864
7	17:44:31.029	<b>2:05.377</b>	1:22.959	42.418	3	17:36:17.044	<b>2:07.583</b>	1:25.432	42.151
8	17:46:37.469	<b>2:06.440</b>	1:23.359	43.081	4	17:38:23.156	<b>2:06.112</b>	1:23.987	<b>42.125</b>



# ADAC MX Masters Ried i.I.

Klasse 1 Masters

HSV Ried 1,890 Km

Last Chance Race

08.08.2015 17:00

Race (20:00 and 2 Laps) started at 17:29:52

Lap	Time of Day	Lap Tm	S1 Tm	S2 Tm	Lap	Time of Day	Lap Tm	S1 Tm	S2 Tm
5	17:40:30.393	2:07.237	1:24.156	43.081	1	17:32:06.945			43.537
6	17:42:38.017	2:07.624	1:24.373	43.251	2	17:34:16.648	2:09.703	1:26.870	42.833
7	17:44:43.887	2:05.870	1:23.188	42.682	3	17:36:24.288	2:07.640	1:24.591	43.049
8	17:46:51.600	2:07.713	1:24.089	43.624	4	17:38:30.186	2:05.898	1:23.693	42.205
9	17:48:59.282	2:07.682	1:24.500	43.182	5	17:40:35.354	2:05.168	1:22.984	42.184
10	17:51:06.612	2:07.330	1:24.001	43.329	6	17:42:40.576	2:05.222	1:23.119	42.103
11	17:53:14.592	2:07.980	1:24.349	43.631	7	17:44:46.527	2:05.951	1:23.788	42.163
12	17:55:24.564	2:09.972	1:24.679	45.293	8	17:47:09.132	2:22.605	1:23.318	59.287
<b>(191) Marcel Reuther</b>					9	17:49:17.887	2:08.755	1:25.744	43.011
1	17:32:06.540			43.498	10	17:51:23.926	2:06.039	1:23.218	42.821
2	17:34:15.573	2:09.033	1:25.768	43.265	11	17:53:33.030	2:09.104	1:25.072	44.032
3	17:36:22.461	2:06.888	1:24.461	42.427	12	17:55:44.064	2:11.034	1:27.196	43.838
4	17:38:28.734	2:06.273	1:23.921	42.352	<b>(981) Maik Schaller</b>				
5	17:40:33.775	2:05.041	1:22.537	42.504	1	17:32:11.697			45.293
6	17:42:39.465	2:05.690	1:23.404	42.286	2	17:34:24.672	2:12.975	1:29.175	43.800
7	17:44:44.629	2:05.164	1:22.505	42.659	3	17:36:35.548	2:10.876	1:27.004	43.872
8	17:46:59.990	2:15.361	1:24.056	51.305	4	17:38:43.379	2:07.831	1:24.941	42.890
9	17:49:07.371	2:07.381	1:24.310	43.071	5	17:40:51.507	2:08.128	1:24.932	43.196
10	17:51:14.047	2:06.676	1:24.201	42.475	6	17:42:59.373	2:07.866	1:24.915	42.951
11	17:53:20.382	2:06.335	1:23.390	42.945	7	17:45:08.410	2:09.037	1:25.472	43.565
12	17:55:27.704	2:07.322	1:23.371	43.951	8	17:47:18.835	2:10.425	1:25.705	44.720
<b>(265) Christoph Heinz</b>					9	17:49:24.162	2:05.327	1:22.572	42.755
1	17:32:04.475			44.402	10	17:51:31.068	2:06.906	1:24.057	42.849
2	17:34:13.839	2:09.364	1:26.091	43.273	11	17:53:39.880	2:08.812	1:24.808	44.004
3	17:36:25.820	2:11.981	1:25.863	46.118	12	17:55:49.788	2:09.908	1:25.828	44.080
4	17:38:35.623	2:09.803	1:27.019	42.784	<b>(228) Tomas Lhotsky</b>				
5	17:40:42.888	2:07.265	1:24.352	42.913	1	17:32:09.122			44.378
6	17:42:48.886	2:05.998	1:23.406	42.592	2	17:34:17.910	2:08.788	1:26.740	42.048
7	17:44:55.225	2:06.339	1:23.094	43.245	3	17:36:25.833	2:07.923	1:25.187	42.736
8	17:47:02.934	2:07.709	1:24.530	43.179	4	17:38:32.626	2:06.793	1:23.954	42.839
9	17:49:12.111	2:09.177	1:24.008	45.169	5	17:40:38.310	2:05.684	1:23.258	42.426
10	17:51:17.336	2:05.225	1:22.913	42.312	6	17:42:44.478	2:06.168	1:23.765	42.403
11	17:53:23.420	2:06.084	1:24.033	42.051	7	17:44:51.747	2:07.269	1:24.642	42.627
12	17:55:33.170	2:09.750	1:25.195	44.555	8	17:47:00.603	2:08.856	1:24.322	44.534
<b>(312) Chris Gundermann</b>					9	17:49:07.900	2:07.297	1:24.581	42.716
1	17:32:05.095			43.364	10	17:51:15.255	2:07.355	1:24.070	43.285
2	17:34:15.904	2:10.809	1:27.817	42.992	11	17:53:20.749	2:05.494	1:22.878	42.616
3	17:36:23.346	2:07.442	1:24.410	43.032	12	17:55:51.273	2:30.524	1:40.990	49.534
4	17:38:27.446	2:04.100	1:21.709	42.391	<b>(159) Tobias Linke</b>				
5	17:40:31.521	2:04.075	1:21.725	42.350	1	17:32:07.727			43.658
6	17:42:35.535	2:04.014	1:22.178	41.836	2	17:34:19.474	2:11.747	1:29.106	42.641
7	17:44:38.757	2:03.222	1:21.391	41.831	3	17:36:28.354	2:08.880	1:26.060	42.820
8	17:46:41.713	2:02.956	1:21.223	41.733	4	17:38:37.545	2:09.191	1:26.257	42.934
9	17:48:46.141	2:04.428	1:21.802	42.626	5	17:40:45.572	2:08.027	1:24.767	43.260
10	17:50:50.345	2:04.204	1:21.580	42.624	6	17:42:57.037	2:11.465	1:26.652	44.813
11	17:52:57.583	2:07.238	1:24.010	43.228	7	17:45:06.967	2:09.930	1:26.247	43.683
12	17:55:05.650	2:08.067	1:24.206	43.861	8	17:47:18.140	2:11.173	1:26.680	44.493
<b>(186) Nikolaus Kalina</b>					9	17:49:27.361	2:09.221	1:25.997	43.224
1	17:32:00.029			42.876	10	17:51:36.137	2:08.776	1:25.483	43.293
2	17:34:17.009	2:16.980	1:34.102	42.878	11	17:53:44.969	2:08.832	1:26.045	42.787
3	17:36:25.292	2:08.283	1:25.084	43.199	12	17:55:53.947	2:08.978	1:25.495	43.483
4	17:38:31.321	2:06.029	1:23.900	42.129	<b>(240) Ladislav Cervenka</b>				
5	17:40:37.732	2:06.411	1:23.812	42.599	1	17:32:10.672			45.421
6	17:42:45.045	2:07.313	1:23.857	43.456	2	17:34:22.814	2:12.142	1:28.781	43.361
7	17:44:54.469	2:09.424	1:26.134	43.290	3	17:36:31.923	2:09.109	1:26.352	42.757
8	17:47:02.638	2:08.169	1:24.777	43.392	4	17:38:40.465	2:08.542	1:25.489	43.053
9	17:49:09.265	2:06.627	1:24.039	42.588	5	17:40:49.170	2:08.705	1:25.621	43.084
10	17:51:16.888	2:07.623	1:24.847	42.776	6	17:42:58.239	2:09.069	1:25.909	43.160
11	17:53:25.454	2:08.566	1:25.135	43.431	7	17:45:07.827	2:09.588	1:25.971	43.617
12	17:55:37.090	2:11.636	1:26.862	44.774	8	17:47:19.379	2:11.552	1:27.524	44.028
<b>(352) Manuel Bermanschlager</b>					9	17:49:29.135	2:09.756	1:26.014	43.742
					10	17:51:38.243	2:09.108	1:26.118	42.990





# ADAC MX Masters Ried i.I.

Klasse 1 Masters

HSV Ried 1,890 Km

Last Chance Race

08.08.2015 17:00

Race (20:00 and 2 Laps) started at 17:29:52

Lap	Time of Day	Lap Tm	S1 Tm	S2 Tm	Lap	Time of Day	Lap Tm	S1 Tm	S2 Tm
11	17:53:46.799	<b>2:08.556</b>	<b>1:25.168</b>	43.388	9	17:49:57.144	<b>2:13.256</b>	1:28.906	44.350
12	17:55:58.179	<b>2:11.380</b>	1:25.995	45.385	10	17:52:18.414	<b>2:21.270</b>	1:32.316	48.954
					11	17:54:40.889	<b>2:22.475</b>	1:35.057	47.418

(906) Olivier Davet

1	17:32:12.655			44.411
2	17:34:22.093	<b>2:09.438</b>	1:26.384	43.054
3	17:36:30.368	<b>2:08.275</b>	1:25.884	<b>42.391</b>
4	17:38:38.910	<b>2:08.542</b>	1:25.467	43.075
5	17:40:45.893	<b>2:06.983</b>	1:24.132	42.851
6	17:42:52.037	<b>2:06.144</b>	1:23.639	42.505
7	17:44:58.567	<b>2:06.530</b>	<b>1:23.080</b>	43.450
8	17:47:26.532	<b>2:27.965</b>	1:44.582	43.383
9	17:49:35.096	<b>2:08.564</b>	1:25.565	42.999
10	17:51:46.035	<b>2:10.939</b>	1:26.723	44.216
11	17:53:58.389	<b>2:12.354</b>	1:28.196	44.158
12	17:56:09.304	<b>2:10.915</b>	1:26.892	44.023

(21) Mathias Jörgensen

1	17:32:10.857			43.286
2	17:35:06.643	<b>2:55.786</b>	2:12.652	43.134
3	17:37:15.256	<b>2:08.613</b>	1:25.714	42.899
4	17:39:23.242	<b>2:07.986</b>	1:25.057	42.929
5	17:41:30.590	<b>2:07.348</b>	<b>1:24.509</b>	<b>42.839</b>
6	17:43:38.476	<b>2:07.886</b>	1:24.780	43.106
7	17:45:48.857	<b>2:10.381</b>	1:26.905	43.476
8	17:47:57.968	<b>2:09.111</b>	1:25.410	43.701
9	17:50:11.826	<b>2:13.858</b>	1:27.904	45.954
10	17:52:27.871	<b>2:16.045</b>	1:31.623	44.422
11	17:54:43.434	<b>2:15.563</b>	1:30.123	45.440

(869) Daniel Köder

1	17:32:10.261			45.256
2	17:34:21.489	<b>2:11.228</b>	1:27.934	43.294
3	17:36:29.853	<b>2:08.364</b>	1:25.452	<b>42.912</b>
4	17:38:38.485	<b>2:08.632</b>	1:25.333	43.299
5	17:40:47.776	<b>2:09.291</b>	1:25.787	43.504
6	17:42:57.475	<b>2:09.699</b>	1:25.616	44.083
7	17:45:06.195	<b>2:08.720</b>	<b>1:24.911</b>	43.809
8	17:47:18.151	<b>2:11.956</b>	1:26.654	45.302
9	17:49:33.099	<b>2:14.948</b>	1:30.201	44.747
10	17:51:48.181	<b>2:15.082</b>	1:29.542	45.540
11	17:53:59.527	<b>2:11.346</b>	1:27.279	44.067
12	17:56:14.341	<b>2:14.814</b>	1:26.789	48.025

(383) Peter Hudak

1	17:32:15.333			44.790
2	17:34:29.447	<b>2:14.114</b>	1:29.367	44.747
3	17:36:41.334	<b>2:11.887</b>	1:27.196	44.691
4	17:38:53.739	<b>2:12.405</b>	1:28.142	44.263
5	17:41:03.807	<b>2:10.068</b>	1:25.800	44.268
6	17:43:14.648	<b>2:10.841</b>	1:26.882	43.959
7	17:45:26.165	<b>2:11.517</b>	1:27.558	43.959
8	17:47:38.631	<b>2:12.466</b>	1:27.844	44.622
9	17:49:47.374	<b>2:08.743</b>	<b>1:24.975</b>	<b>43.768</b>

(787) Thorsten Lindenmeyer

1	17:32:08.556			44.156
2	17:34:24.073	<b>2:15.517</b>	1:30.599	44.918
3	17:36:37.084	<b>2:13.011</b>	1:28.436	44.575
4	17:38:51.231	<b>2:14.147</b>	1:30.091	44.056
5	17:41:02.296	<b>2:11.065</b>	<b>1:27.752</b>	<b>43.313</b>
6	17:43:16.378	<b>2:14.082</b>	1:29.449	44.633
7	17:45:29.833	<b>2:13.455</b>	1:28.251	45.204
8	17:47:42.281	<b>2:12.448</b>	1:28.893	43.555
9	17:49:54.049	<b>2:11.768</b>	1:27.965	43.803
10	17:52:07.596	<b>2:13.547</b>	1:29.285	44.262
11	17:54:22.699	<b>2:15.103</b>	1:28.517	46.586

(20) Dario Gianni Dapor

1	17:31:58.296			43.313
2	17:34:04.012	<b>2:05.716</b>	1:23.480	42.236
3	17:36:07.967	<b>2:03.955</b>	<b>1:22.116</b>	<b>41.839</b>
4	17:38:14.780	<b>2:06.813</b>	1:23.731	43.082
5	17:40:23.207	<b>2:08.427</b>	1:24.607	43.820
6	17:42:30.582	<b>2:07.375</b>	1:24.991	42.384
7	17:44:40.230	<b>2:09.648</b>	1:25.850	43.798
8	17:47:00.432	<b>2:20.202</b>	1:27.366	52.836

(36) Michel Kaschny

1	17:32:16.853			45.171
2	17:34:30.516	<b>2:13.663</b>	1:29.441	44.222
3	17:36:42.258	<b>2:11.742</b>	1:28.072	<b>43.670</b>
4	17:38:54.646	<b>2:12.388</b>	1:28.455	43.933
5	17:41:05.216	<b>2:10.570</b>	<b>1:26.829</b>	43.741
6	17:43:17.808	<b>2:12.592</b>	1:27.616	44.976
7	17:45:30.537	<b>2:12.729</b>	1:28.052	44.677
8	17:47:44.591	<b>2:14.054</b>	1:29.151	44.903
9	17:49:57.515	<b>2:12.924</b>	1:28.652	44.272
10	17:52:10.873	<b>2:13.358</b>	1:27.600	45.758
11	17:54:28.869	<b>2:17.996</b>	1:31.375	46.621

(128) Sebastian Buttinger

1	17:32:13.777			46.759
2	17:34:27.887	<b>2:14.110</b>	1:29.196	44.914
3	17:36:40.500	<b>2:12.613</b>	<b>1:27.470</b>	45.143
4	17:38:52.955	<b>2:12.455</b>	1:27.890	44.565
5	17:41:06.919	<b>2:13.964</b>	1:29.480	<b>44.484</b>
6	17:43:19.245	<b>2:12.326</b>	1:27.729	44.597
7	17:45:36.889	<b>2:17.644</b>	1:28.093	49.551

(263) David Kraus

1	17:32:15.147			45.743
2	17:34:26.552	<b>2:11.405</b>	1:27.660	43.745
3	17:36:38.237	<b>2:11.685</b>	1:28.188	43.497
4	17:38:47.563	<b>2:09.326</b>	<b>1:25.982</b>	43.344
5	17:40:57.913	<b>2:10.350</b>	1:26.560	43.790
6	17:43:07.504	<b>2:09.591</b>	1:26.654	<b>42.937</b>

(234) Stefan Frank

1	17:32:02.576			43.354
2	17:34:12.820	<b>2:10.244</b>	1:26.934	<b>43.310</b>
3	17:36:23.359	<b>2:10.539</b>	<b>1:26.419</b>	44.120
4	17:38:41.556	<b>2:18.197</b>	1:30.362	47.835
5	17:40:57.466	<b>2:15.910</b>	1:30.826	45.084
6	17:43:12.763	<b>2:15.297</b>	1:30.858	44.439
7	17:45:28.440	<b>2:15.677</b>	1:30.650	45.027
8	17:47:43.888	<b>2:15.448</b>	1:30.551	44.897

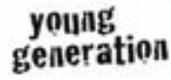
(791) Lutz Beste

1	17:32:14.577			45.827
2	17:34:28.133	<b>2:13.556</b>	1:27.851	45.705
3	17:36:39.979	<b>2:11.846</b>	<b>1:27.826</b>	<b>44.020</b>

(924) Uli Stocker

1	17:32:17.867			47.764
2	17:34:34.182	<b>2:16.315</b>	1:31.088	<b>45.227</b>
3	17:36:48.467	<b>2:14.285</b>	<b>1:27.909</b>	46.376

(941) Jeffrey Meurs



# ADAC MX Masters Ried i.I.

Klasse 1 Masters

HSV Ried 1,890 Km

Last Chance Race

08.08.2015 17:00

Race (20:00 and 2 Laps) started at 17:29:52

Lap	Time of Day	Lap Tm	S1 Tm	S2 Tm	Lap	Time of Day	Lap Tm	S1 Tm	S2 Tm
1	17:32:05.663			43.315					

**ADAC MX MASTERS Ried (AUT) 8. -9. August 2015****Class: MX Masters****Tracklength: 1.890 m****Startgrid 1st and 2nd Heat****Start-Time: 9th of August 134h55 / 16h35**

Pos. No.	Name	FNM	Nat./Hometown	Trademark	Entrant / Team
1	24 Gajser, Tim	AMZS	SLO/ MAKOLE	HONDA	HONDA GARIBOLDI
2	259 Coldenhoff, Glenn	KNMV	NED/ CT Heesch	SUZUKI	Team Rockstar Energy Suzuki Europe
3	766 Rauchenecker, Pascal	OeAMTC AUT/ Eitzing		KTM	HSV Ried / COFAIN Racing KTM
4	91 Seewer, Jeremy	FMS	SUI/ Bülach	SUZUKI	Team Rockstar Energy Suzuki Europe
5	2 Aranda, Gregory	DMSB	FRA/ Kissing	KAWASAKI	Sturm Racing Team
6	71 Brockel, Christian	DMSB	GER/ Petershagen	KTM	KTM GST Berlin Racing
7	997 Watson, Nathan	ACU	GBR/ Nottingham	HUSQVARNA	RED BULL ICEONE HUSQVARNA FACTORY
8	909 Neurauter, Lukas	OeAMTC AUT/ Sautens		KTM	COFAIN Racing KTM
9	470 Waters, Todd	MA	AUS/Lommel	HUSQVARNA	RED BULL ICEONE HUSQVARNA FACTORY
10	926 Delince, Jeremy	FMB	BEL/ Beaufays	HONDA	KMP Honda Repsol Racing Team
11	149 Ullrich, Dennis	DMSB	GER/ Wallerfangen	SUZUKI	Team Castrol Power1 Suzuki Moto-Base
12	727 Maillard, Boris	DMSB	FRA/ GIGNAC	KAWASAKI	Monster Energy Kawasaki Elf Team Pfeil
13	134 Neugebauer, Filip	DMSB	CZE/ DIVAKY	KAWASAKI	Monster Energy Kawasaki Elf Team Pfeil
14	521 Szvoboda, Bence	MAMS	HUN/ Balatonbereny	KTM	Team HTS KTM
15	221 Jaulin, Sullivan	DMSB	FRA/ St Quentin La Polene	SUZUKI	Team Castrol Power1 Suzuki Moto-Base
16	61 Olsen, Thomas Kjer	DMU	DEN/ Sønderborg	KTM	Bodo Schmidt Motorsport
17	108 Nemeth, Kornel	MAMS	HUN/ Salzweg	KTM	Team HTS KTM
18	249 Larsen, Nikolaj	DMU	DEN/ Naestved	HUSQVARNA	Jimmy Joe Husqvarna
19	62 Gercar, Klemen	AMZS	SLO/ Lukovica	HUSQVARNA	MotoSport Husqvarna
20	156 Heidecke, Angus	DMSB	GER/ Delitzsch	KTM	KTM Sarholz Racing Team
21	75 Irt, Peter	AMZS	SLO/ Ljubljana-Polje	HUSQVARNA	Husqvarna Maurer Racing
22	167 Edmonds, Stuart	MCUI	IRL/ Dublin	HONDA	KMP Honda Repsol Racing Team
23	64 Thury, Dominique	DMSB	GER/ Schneeberg	KAWASAKI	Monster Energy Kawasaki Elf Team Pfeil
24	193 Romancik, Jaromir	DMSB	CZE/ Liberec	SUZUKI	-
25	5 Wouts, Kevin	DMSB	BEL/ HOBOKEN	KTM	FMX4EVER/ G.B.R Team
26	26 Stender, Mike	DMSB	GER/ Eutin- Neudorf	SUZUKI	Team DIGA-Procross
27	29 Jacobi, Henry	DMSB	GER/ Bad Sulza	KTM	KTM Sarholz Racing Team
28	37 Weschta, Rudolf	ACCR	CZE/ Stribro	SUZUKI	-
29	66 Koch, Tim	DMSB	GER/ Wormstedt	SUZUKI	stielergruppe.mx Johannes Bikes Suzuki
30	44 Uhlig, Jan	DMSB	GER/ Lugau	KAWASAKI	-
31	136 Olsen, Stefan Kjer	DMU	DEN/ Sønderborg	KAWASAKI	-
32	161 Reuther, Lars	DMSB	GER/ Pleidelsheim	KTM	Reuther Motocross
33	414 Huggyecz, Erik	MAMS	HUN/ Szurdokpuspöki	KTM	Team HTS KTM
34	198 Bucas, Vytautas	LMSF	LTU/ Šiauliai	YAMAHA	TEAM Yamaha STC Racing
35	366 Schafer, Alain	FMS	SUI/Fribourg	KAWASAKI	HFour-MX Raceland Team
36	430 Malin, Valtteri	SML	FIN/ Porvoo	KTM	KTM Motorsport Finland
37	349 Seiler, Vincent	FMS	SUI/Brot-Plamboz	KAWASAKI	HFour-MX Raceland
38	795 Szoke, Mark	MAMS	HUN/ Budapest	SUZUKI	-
39	48 Schmidinger, Andreas	ÖAMTC	AUT/Waldneukirchen	HONDA	TEAM MIBAG SCHMIDINGER
40	327 Wimmer, Patrick	OeAMTC AUT/Schiedelberg		KTM	Mx Greenergy willhaben.at
<b>Reserve</b>					
1	191 Reuther, Marcel	DMSB	GER/ Pleidelsheim	KTM	-
2	265 Heinz, Christoph	OeAMTC AUT/kasten		HUSQVARNA	Team Damianik

**Announcements: These results are provisional until the conclusion of any judicial and technical matters**

Clerk of the course Stephan Saring:

Jury President Olaf Noack:

Timekeeping Meik Wagner:

Posted at: h

Printed: 08.08.2015 18:01

Reg. Nr MX 32/15



# ADAC MX Masters Ried i.I.

Klasse 1 Masters

HSV Ried 1,890 Km

Warm Up

09.08.2015 10:50

Practice (20:00 Time) started at 10:49:45

Pos	No.	Name	FNM	Nat/Hometown	Trademark	Entrant / Team	Laps	Best Tm	Diff	In Lap	km/h
1	24	Tim Gajser	AMZS	SLO/ MAKOLE	HONDA	HONDA GARIBOLDI	7	1:52.822		6	60,307
2	470	Todd Waters	MA	AUS/Lommel	HUSQVARNA	RED BULL ICEONE HUSQVARNA FACTOF	8	1:54.078	1.256	6	59,643
3	259	Glenn Coldenhoff	KNMV	NED/ CT Heesch	SUZUKI	Team Rockstar Energy Suzuki Europe	9	1:54.148	1.326	9	59,607
4	2	Gregory Aranda	DMSB	FRA/ Kissing	KAWASAKI	Sturm Racing Team	6	1:54.164	1.342	5	59,598
5	997	Nathan Watson	ACU	GBR/ Nottingham	HUSQVARNA	RED BULL ICEONE HUSQVARNA FACTOF	8	1:54.390	1.568	6	59,481
6	926	Jeremy Delince	FMB	BEL/ Beaufays	HONDA	KMP Honda Repsol Racing Team	7	1:54.746	1.924	5	59,296
7	62	Klemen Gercar	AMZS	SLO/ Lukovica	HUSQVARNA	MotoSport Husqvarna	8	1:55.055	2.233	8	59,137
8	766	Pascal Rauchenecker	OeAMTC	AUT/ Eitzing	KTM	HSV Ried / COFAIN Racing KTM	7	1:55.314	2.492	3	59,004
9	221	Sullivan Jaulin	DMSB	FRA/ St Quentin L	SUZUKI	Team Castrol Power1 Suzuki Moto-Base	8	1:55.627	2.805	7	58,844
10	91	Jeremy Seewer	FMS	SUI/ Bülach	SUZUKI	Team Rockstar Energy Suzuki Europe	8	1:55.760	2.938	7	58,777
11	61	Thomas Kjer Olsen	DMU	DEN/ Sønderborg	KTM	Bodo Schmidt Motorsport	7	1:55.842	3.020	7	58,735
12	29	Henry Jacobi	DMSB	GER/ Bad Sulza	KTM	KTM Sarholz Racing Team	8	1:55.903	3.081	8	58,704
13	5	Kevin Wouts	DMSB	BEL/ HOBOKEN	KTM	FMX4EVER/ G.B.R Team	8	1:55.976	3.154	7	58,667
14	909	Lukas Neurauter	OeAMTC	AUT/ Sautens	KTM	COFAIN Racing KTM	8	1:56.333	3.511	5	58,487
15	249	Nikolaj Larsen	DMU	DEN/ Naestved	HUSQVARNA	Jimmy Joe Husqvarna	8	1:56.389	3.567	8	58,459
16	727	Boris Maillard	DMSB	FRA/ GIGNAC	KAWASAKI	Monster Energy Kawasaki Elf Team Pfeil	7	1:56.403	3.581	5	58,452
17	167	Stuart Edmonds	MCUI	IRL/ Dublin	HONDA	KMP Honda Repsol Racing Team	7	1:56.422	3.600	4	58,443
18	134	Filip Neugebauer	DMSB	CZE/ DIVAKY	KAWASAKI	Monster Energy Kawasaki Elf Team Pfeil	8	1:56.557	3.735	8	58,375
19	75	Peter Irt	AMZS	SLO/ Ljubljana-Po	HUSQVARNA	Husqvarna Maurer Racing	8	1:56.602	3.780	8	58,352
20	149	Dennis Ullrich	DMSB	GER/ Wallerfangei	SUZUKI	Team Castrol Power1 Suzuki Moto-Base	8	1:56.650	3.828	7	58,328
21	156	Angus Heidecke	DMSB	GER/ Delitzsch	KTM	KTM Sarholz Racing Team	6	1:56.848	4.026	4	58,229
22	430	Valtteri Malin	SML	FIN/ Porvoo	KTM	KTM Motorsport Finland	9	1:56.875	4.053	7	58,216
23	37	Rudolf Weschta	ACCR	CZE/ Stribro	SUZUKI	-	8	1:57.038	4.216	8	58,135
24	521	Bence Szvoboda	MAMS	HUN/ Balatonbereg	KTM	Team HTS KTM	6	1:57.039	4.217	5	58,134
25	66	Tim Koch	DMSB	GER/ Wormstedt	SUZUKI	stielergruppe.mx Johannes Bikes Suzuki	9	1:58.211	5.389	8	57,558
26	71	Christian Brockel	DMSB	GER/ Petershagen	KTM	KTM GST Berlin Racing	8	1:58.357	5.535	6	57,487
27	64	Dominique Thury	DMSB	GER/ Schneeberg	KAWASAKI	Monster Energy Kawasaki Elf Team Pfeil	8	1:58.572	5.750	6	57,383
28	414	Erik Hugycz	MAMS	HUN/ Szurdokpusz	KTM	Team HTS KTM	7	1:58.909	6.087	7	57,220
29	198	Vytautas Bucas	LMSF	LTU/ Siauliai	YAMAHA	TEAM Yamaha STC Racing	7	1:59.384	6.562	7	56,993
30	136	Stefan Kjer Olsen	DMU	DEN/ Sønderborg	KAWASAKI	-	9	1:59.578	6.756	8	56,900
31	44	Jan Uhlig	DMSB	GER/ Lugau	KAWASAKI	-	7	1:59.955	7.133	6	56,721
32	193	Jaromir Romancik	DMSB	CZE/ Liberec	SUZUKI	-	8	2:00.510	7.688	7	56,460
33	366	Alain Schafer	FMS	SUI/Fribourg	KAWASAKI	HFfour-MX Raceland Team	8	2:00.830	8.008	8	56,311
34	795	Mark Szoke	MAMS	HUN/ Budapest	SUZUKI	-	9	2:01.491	8.669	8	56,004
35	161	Lars Reuther	DMSB	GER/ Pleidelsheim	KTM	Reuther Motocross	6	2:01.785	8.963	4	55,869
36	26	Mike Stender	DMSB	GER/ Eutin- Neud	SUZUKI	Team DIGA-Procross	6	2:02.831	10.009	6	55,393
37	349	Vincent Seiler	FMS	SUI/Brot-Plamboz	KAWASAKI	HFfour-MX Raceland	6	2:02.958	10.136	5	55,336
38	191	Marcel Reuther	DMSB	GER/ Pleidelsheim	KTM	-	6	2:03.398	10.576	6	55,139
39	48	Andreas Schmidinger	OeAMTC	AUT/Waldneukirch	HONDA	TEAM MIBAG SCHMIDINGER	6	2:04.017	11.195	6	54,863
40	265	Christoph Heinz	OeAMTC	AUT/kasten	HUSQVARNA	Team Damianik	8	2:07.889	15.067	7	53,202
41	327	Patrick Wimmer	OeAMTC	AUT/Schiedelberg	KTM	Mx Greenergy willhaben.at	6	2:08.102	15.280	5	53,114

## Announcements

Weather: sunny 24 degrees

Official Timing [www.camp-company.de](http://www.camp-company.de) / [www.motorsport-events.se](http://www.motorsport-events.se)

Orbits

Timekeeping Meik Wagner:

Clerk of the course Stephan Saring:

Jury President Olaf Noack:

Reg. Nr MX 32/15

[www.mylaps.com](http://www.mylaps.com)

Printed: 09.08.2015 11:13:12

posted at:

h

Licensed to: Motorsport Events



# ADAC MX Masters Ried i.I.

Klasse 1 Masters

HSV Ried 1,890 Km

Warm Up

09.08.2015 10:50

Practice (20:00 Time) started at 10:49:45

Lap	Time of Day	Lap Tm	S1 Tm	S2 Tm	Lap	Time of Day	Lap Tm	S1 Tm	S2 Tm
<b>(24) Tim Gajser</b>					<b>(766) Pascal Rauchenecker</b>				
1	10:54:14.465	<b>2:13.573</b>	1:28.479	45.094	1	10:57:23.129	<b>5:00.944</b>	1:54.979	3:05.965
2	10:56:27.325	<b>2:12.860</b>	1:27.113	45.747	2	10:59:53.405	<b>2:30.276</b>	1:42.687	47.589
3	11:00:28.310	<b>4:00.985</b>	1:35.393	2:25.592	3	11:01:48.719	<b>1:55.314</b>	<b>1:16.856</b>	<b>38.458</b>
4	11:02:21.600	<b>1:53.290</b>	1:15.571	<b>37.719</b>	4	11:04:22.867	<b>2:34.148</b>	1:43.821	50.327
5	11:04:43.151	<b>2:21.551</b>	1:27.574	53.977	5	11:06:29.415	<b>2:06.548</b>	1:22.247	44.301
6	11:06:35.973	<b>1:52.822</b>	<b>1:14.346</b>	38.476	6	11:08:47.222	<b>2:17.807</b>	1:32.581	45.226
7	11:09:56.665	<b>3:20.692</b>	1:25.656	1:55.036	7	11:10:55.115	<b>2:07.893</b>	1:17.557	50.336
<b>(470) Todd Waters</b>					<b>(221) Sullivan Jaulin</b>				
1	10:56:30.398	<b>2:08.967</b>	1:23.387	45.580	1	10:56:38.593	<b>2:20.945</b>	1:32.812	48.133
2	10:58:51.272	<b>2:20.874</b>	1:23.578	57.296	2	10:58:58.974	<b>2:20.381</b>	1:29.182	51.199
3	11:01:03.859	<b>2:12.587</b>	1:32.190	40.397	3	11:00:56.729	<b>1:57.755</b>	1:18.183	39.572
4	11:02:59.760	<b>1:55.901</b>	1:16.215	39.686	4	11:02:54.189	<b>1:57.460</b>	1:18.323	39.137
5	11:04:58.763	<b>1:59.003</b>	1:18.936	40.067	5	11:05:27.852	<b>2:33.663</b>	1:42.187	51.476
6	11:06:52.841	<b>1:54.078</b>	<b>1:15.334</b>	<b>38.744</b>	6	11:07:37.800	<b>2:09.948</b>	1:26.216	43.732
7	11:08:48.474	<b>1:55.633</b>	1:16.444	39.189	7	11:09:33.427	<b>1:55.627</b>	<b>1:16.661</b>	<b>38.966</b>
8	11:10:44.730	<b>1:56.256</b>	1:16.725	39.531	8	11:12:08.859	<b>2:35.432</b>	1:45.255	50.177
<b>(259) Glenn Coldenhoff</b>					<b>(91) Jeremy Seewer</b>				
1	10:54:47.051	<b>2:15.934</b>	1:31.311	44.623	1	10:54:23.774	<b>2:07.229</b>	1:24.476	42.753
2	10:57:10.656	<b>2:23.605</b>	1:35.253	48.352	2	10:56:28.484	<b>2:04.710</b>	1:23.191	41.519
3	10:59:15.407	<b>2:04.751</b>	1:19.059	45.692	3	10:58:45.992	<b>2:17.508</b>	1:18.905	58.603
4	11:01:09.724	<b>1:54.317</b>	1:16.070	38.247	4	11:00:54.924	<b>2:08.932</b>	1:17.198	51.734
5	11:03:30.563	<b>2:20.839</b>	1:31.729	49.110	5	11:02:51.839	<b>1:56.915</b>	1:17.989	38.926
6	11:05:41.324	<b>2:10.761</b>	1:24.702	46.059	6	11:05:19.776	<b>2:27.937</b>	1:39.237	48.700
7	11:07:42.085	<b>2:00.761</b>	1:16.742	44.019	7	11:07:15.536	<b>1:55.760</b>	<b>1:17.182</b>	<b>38.578</b>
8	11:09:37.136	<b>1:55.051</b>	<b>1:15.488</b>	39.563	8	11:09:51.499	<b>2:35.963</b>	1:45.877	50.086
9	11:11:31.284	<b>1:54.148</b>	1:16.034	<b>38.114</b>	<b>(61) Thomas Kjer Olsen</b>				
<b>(2) Gregory Aranda</b>					1	10:54:19.685	<b>2:12.805</b>	1:28.263	44.542
1	10:56:16.420	<b>2:22.622</b>	1:35.032	47.590	2	10:56:32.818	<b>2:13.133</b>	1:26.378	46.755
2	11:02:03.675	<b>5:47.255</b>	1:52.384	3:54.871	3	10:58:52.435	<b>2:19.617</b>	1:30.408	49.209
3	11:04:00.310	<b>1:56.635</b>	1:17.844	38.791	4	11:00:59.346	<b>2:06.911</b>	1:22.034	44.877
4	11:07:32.641	<b>3:32.331</b>	2:09.525	1:22.806	5	11:03:02.335	<b>2:02.989</b>	1:19.600	43.389
5	11:09:26.805	<b>1:54.164</b>	<b>1:15.543</b>	<b>38.621</b>	6	11:05:03.186	<b>2:00.851</b>	1:20.621	40.230
6	11:12:47.698	<b>3:20.893</b>	1:55.219	1:25.674	7	11:06:59.028	<b>1:55.842</b>	<b>1:17.052</b>	<b>38.790</b>
<b>(997) Nathan Watson</b>					<b>(29) Henry Jacobi</b>				
1	10:55:31.191	<b>2:07.179</b>	1:26.237	40.942	1	10:54:48.929	<b>2:16.251</b>	1:31.613	44.638
2	10:58:28.146	<b>2:56.955</b>	1:31.958	1:24.997	2	10:57:07.960	<b>2:19.031</b>	1:29.891	49.140
3	11:00:36.747	<b>2:08.601</b>	1:25.856	42.745	3	10:59:24.003	<b>2:16.043</b>	1:25.294	50.749
4	11:02:32.296	<b>1:55.549</b>	1:16.948	38.601	4	11:02:30.958	<b>3:06.955</b>	1:24.592	1:42.363
5	11:04:53.695	<b>2:21.399</b>	1:35.599	45.800	5	11:04:27.913	<b>1:56.955</b>	1:17.561	<b>39.394</b>
6	11:06:48.085	<b>1:54.390</b>	<b>1:16.265</b>	<b>38.125</b>	6	11:06:23.897	<b>1:55.984</b>	1:16.261	39.723
7	11:09:16.700	<b>2:28.615</b>	1:40.812	47.803	7	11:08:53.531	<b>2:29.634</b>	1:41.243	48.391
8	11:11:25.793	<b>2:09.093</b>	1:25.252	43.841	8	11:10:49.434	<b>1:55.903</b>	<b>1:16.170</b>	39.733
<b>(926) Jeremy Delince</b>					<b>(5) Kevin Wouts</b>				
1	10:55:19.194	<b>2:07.544</b>	1:24.825	42.719	1	10:56:29.652	<b>2:07.818</b>	1:26.088	41.730
2	10:57:26.146	<b>2:06.952</b>	1:22.972	43.980	2	10:58:29.573	<b>1:59.921</b>	1:20.196	39.725
3	10:59:24.293	<b>1:58.147</b>	1:17.925	40.222	3	11:00:29.221	<b>1:59.648</b>	1:19.455	40.193
4	11:01:28.562	<b>2:04.269</b>	1:23.381	40.888	4	11:02:26.286	<b>1:57.065</b>	1:17.569	39.496
5	11:03:23.308	<b>1:54.746</b>	<b>1:16.488</b>	<b>38.258</b>	5	11:05:13.464	<b>2:47.178</b>	1:51.007	56.171
6	11:07:20.120	<b>3:56.812</b>	1:18.883	2:37.929	6	11:07:48.845	<b>2:35.381</b>	1:38.352	57.029
7	11:09:47.469	<b>2:27.349</b>	1:20.427	1:06.922	7	11:09:44.821	<b>1:55.976</b>	<b>1:16.759</b>	<b>39.217</b>
<b>(62) Klemen Gercar</b>					8	11:12:18.515	<b>2:33.694</b>	1:44.665	49.029
1	10:54:42.135	<b>2:18.773</b>	1:36.000	42.773	<b>(909) Lukas Neurauder</b>				
2	10:56:49.815	<b>2:07.680</b>	1:23.672	44.008	1	10:55:24.606	<b>2:07.002</b>	1:24.680	42.322
3	10:59:04.119	<b>2:14.304</b>	1:28.904	45.400	2	10:57:28.913	<b>2:04.307</b>	1:21.464	42.843
4	11:01:19.079	<b>2:14.960</b>	1:29.159	45.801	3	10:59:31.089	<b>2:02.176</b>	1:20.549	41.627
5	11:04:44.329	<b>3:25.250</b>	1:30.590	1:54.660	4	11:01:42.451	<b>2:11.362</b>	1:25.816	45.546
6	11:06:41.581	<b>1:57.252</b>	1:17.453	39.799	5	11:03:38.784	<b>1:56.333</b>	<b>1:16.877</b>	<b>39.456</b>
7	11:09:07.621	<b>2:26.040</b>	1:32.126	53.914					



# ADAC MX Masters Ried i.I.

Klasse 1 Masters

HSV Ried 1,890 Km

Warm Up

09.08.2015 10:50

Practice (20:00 Time) started at 10:49:45

Lap	Time of Day	Lap Tm	S1 Tm	S2 Tm	Lap	Time of Day	Lap Tm	S1 Tm	S2 Tm
6	11:06:15.967	<b>2:37.183</b>	1:38.630	58.553	4	11:02:42.367	<b>1:56.848</b>	1:17.361	<b>39.487</b>
7	11:08:38.505	<b>2:22.538</b>	1:31.323	51.215	5	11:07:46.551	<b>5:04.184</b>	1:31.796	3:32.388
8	11:11:13.605	<b>2:35.100</b>	1:39.175	55.925	6	11:10:01.858	<b>2:15.307</b>	1:31.502	43.805

(249) Nikolaj Larsen

1	10:55:47.079	<b>2:01.659</b>	1:21.496	40.163
2	10:57:54.418	<b>2:07.339</b>	1:22.345	44.994
3	10:59:55.701	<b>2:01.283</b>	1:19.773	41.510
4	11:01:58.112	<b>2:02.411</b>	1:21.208	41.203
5	11:03:55.600	<b>1:57.488</b>	1:18.022	39.466
6	11:07:12.411	<b>3:16.811</b>	1:19.291	1:57.520
7	11:09:10.478	<b>1:58.067</b>	1:17.371	40.696
8	11:11:06.867	<b>1:56.389</b>	<b>1:16.934</b>	<b>39.455</b>

(430) Valtteri Malin

1	10:54:34.602	<b>2:06.260</b>	1:24.524	41.736
2	10:56:36.290	<b>2:01.688</b>	1:20.644	41.044
3	10:58:48.599	<b>2:12.309</b>	1:29.082	43.227
4	11:00:47.932	<b>1:59.333</b>	1:19.044	40.289
5	11:03:08.989	<b>2:21.057</b>	1:34.238	46.819
6	11:05:31.077	<b>2:22.088</b>	1:37.295	44.793
7	11:07:27.952	<b>1:56.875</b>	<b>1:17.649</b>	<b>39.226</b>
8	11:09:26.833	<b>1:58.881</b>	1:18.546	40.335
9	11:11:57.478	<b>2:30.645</b>	1:42.200	48.445

(727) Boris Maillard

1	10:55:51.193	<b>2:10.509</b>	1:28.797	41.712
2	10:57:50.482	<b>1:59.289</b>	1:19.677	39.612
3	11:00:02.006	<b>2:11.524</b>	1:28.046	43.478
4	11:02:12.863	<b>2:10.857</b>	1:21.251	49.606
5	11:04:09.266	<b>1:56.403</b>	<b>1:17.191</b>	<b>39.212</b>
6	11:06:44.409	<b>2:35.143</b>	1:40.749	54.394
7	11:09:59.455	<b>3:15.046</b>	1:23.472	1:51.574

(37) Rudolf Weschta

1	10:54:21.204	<b>2:12.136</b>	1:27.823	44.313
2	10:56:34.804	<b>2:13.600</b>	1:30.903	42.697
3	10:58:40.595	<b>2:05.791</b>	1:22.788	43.003
4	11:00:40.144	<b>1:59.549</b>	1:20.042	39.507
5	11:02:59.608	<b>2:19.464</b>	1:29.795	49.669
6	11:05:23.748	<b>2:24.140</b>	1:38.031	46.109
7	11:08:40.327	<b>3:16.579</b>	1:23.456	1:53.123
8	11:10:37.365	<b>1:57.038</b>	<b>1:18.223</b>	<b>38.815</b>

(167) Stuart Edmonds

1	10:56:10.996	<b>2:07.375</b>	1:25.561	41.814
2	10:58:39.374	<b>2:28.378</b>	1:38.032	50.346
3	11:01:05.298	<b>2:25.924</b>	1:24.276	1:01.648
4	11:03:01.720	<b>1:56.422</b>	<b>1:16.909</b>	<b>39.513</b>
5	11:07:22.327	<b>4:20.607</b>	1:27.730	2:52.877
6	11:09:30.247	<b>2:07.920</b>	1:21.583	46.337
7	11:11:27.679	<b>1:57.432</b>	1:17.249	40.183

(521) Bence Szvoboda

1	10:54:51.929	<b>2:17.753</b>	1:31.604	46.149
2	10:58:00.093	<b>3:08.164</b>	1:31.425	1:36.739
3	11:00:19.997	<b>2:19.904</b>	1:34.450	45.454
4	11:02:37.147	<b>2:17.150</b>	1:27.669	49.481
5	11:04:34.186	<b>1:57.039</b>	<b>1:17.612</b>	<b>39.427</b>
6	11:08:22.853	<b>3:48.667</b>	1:50.699	1:57.968

(134) Filip Neugebauer

1	10:55:45.081	<b>2:11.989</b>	1:29.280	42.709
2	10:57:49.530	<b>2:04.449</b>	1:23.422	41.027
3	10:59:54.446	<b>2:04.916</b>	1:20.923	43.993
4	11:01:56.352	<b>2:01.906</b>	1:21.210	40.696
5	11:03:54.534	<b>1:58.182</b>	1:18.487	39.695
6	11:06:12.335	<b>2:17.801</b>	1:32.990	44.811
7	11:08:15.757	<b>2:03.422</b>	1:21.429	41.993
8	11:10:12.314	<b>1:56.557</b>	<b>1:17.253</b>	<b>39.304</b>

(66) Tim Koch

1	10:55:17.446	<b>2:12.869</b>	1:29.901	42.968
2	10:57:20.355	<b>2:02.909</b>	1:21.834	41.075
3	10:59:22.418	<b>2:02.063</b>	1:20.662	41.401
4	11:01:22.917	<b>2:00.499</b>	1:20.288	40.211
5	11:03:42.360	<b>2:19.443</b>	1:32.674	46.769
6	11:05:42.095	<b>1:59.735</b>	1:19.625	40.110
7	11:07:42.354	<b>2:00.259</b>	1:19.894	40.365
8	11:09:40.565	<b>1:58.211</b>	<b>1:18.738</b>	<b>39.473</b>
9	11:12:05.528	<b>2:24.963</b>	1:37.405	47.558

(75) Peter Irt

1	10:55:10.332	<b>2:14.961</b>	1:29.900	45.061
2	10:57:13.345	<b>2:03.013</b>	1:21.692	41.321
3	10:59:16.927	<b>2:03.582</b>	1:19.627	43.955
4	11:01:14.974	<b>1:58.047</b>	1:18.566	<b>39.481</b>
5	11:03:31.878	<b>2:16.904</b>	1:28.069	48.835
6	11:05:43.090	<b>2:11.212</b>	1:24.503	46.709
7	11:07:51.543	<b>2:08.453</b>	1:24.442	44.011
8	11:09:48.145	<b>1:56.602</b>	<b>1:16.824</b>	39.778

(71) Christian Brockel

1	10:55:43.060	<b>2:51.080</b>	2:07.575	43.505
2	10:57:43.761	<b>2:00.701</b>	1:20.760	39.941
3	10:59:43.229	<b>1:59.468</b>	1:20.402	<b>39.066</b>
4	11:02:08.105	<b>2:24.876</b>	1:35.533	49.343
5	11:05:09.861	<b>3:01.756</b>	2:13.334	48.422
6	11:07:08.218	<b>1:58.357</b>	<b>1:18.817</b>	39.540
7	11:09:18.127	<b>2:09.909</b>	1:26.352	43.557
8	11:11:22.285	<b>2:04.158</b>	1:22.887	41.271

(149) Dennis Ullrich

1	10:55:35.746	<b>2:11.748</b>	1:28.981	42.767
2	10:57:41.534	<b>2:05.788</b>	1:23.063	42.725
3	10:59:40.517	<b>1:58.983</b>	1:19.401	39.582
4	11:01:44.907	<b>2:04.390</b>	1:19.245	45.145
5	11:04:05.727	<b>2:20.820</b>	1:23.921	56.899
6	11:06:21.604	<b>2:15.877</b>	1:30.294	45.583
7	11:08:18.254	<b>1:56.650</b>	<b>1:17.382</b>	<b>39.268</b>
8	11:10:29.706	<b>2:11.452</b>	1:29.189	42.263

(64) Dominique Thury

1	10:55:38.174	<b>2:35.991</b>	1:37.562	58.429
2	10:57:46.196	<b>2:08.022</b>	1:24.404	43.618
3	11:00:03.602	<b>2:17.406</b>	1:26.337	51.069
4	11:02:19.394	<b>2:15.792</b>	1:33.315	42.477
5	11:04:19.067	<b>1:59.673</b>	1:19.678	39.995
6	11:06:17.639	<b>1:58.572</b>	<b>1:18.849</b>	<b>39.723</b>
7	11:08:56.553	<b>2:38.914</b>	1:48.142	50.772
8	11:11:33.142	<b>2:36.589</b>	1:40.204	56.385

(156) Angus Heidecke

1	10:55:20.766	<b>2:07.681</b>	1:25.223	42.458
2	10:58:41.192	<b>3:20.426</b>	1:19.954	2:00.472
3	11:00:45.519	<b>2:04.327</b>	1:23.544	40.783

(414) Erik Hugyecz

1	10:54:58.080	<b>2:19.598</b>	1:34.463	45.135
---	--------------	-----------------	----------	--------



# ADAC MX Masters Ried i.I.

Klasse 1 Masters


HSV Ried 1,890 Km

Warm Up

09.08.2015 10:50

Practice (20:00 Time) started at 10:49:45

Lap	Time of Day	Lap Tm	S1 Tm	S2 Tm	Lap	Time of Day	Lap Tm	S1 Tm	S2 Tm
2	10:57:16.699	<b>2:18.619</b>	1:31.679	46.940	(161) Lars Reuther				
3	10:59:17.873	<b>2:01.174</b>	1:20.170	41.004	1	10:56:07.356	<b>2:17.103</b>	1:28.705	48.398
4	11:01:49.310	<b>2:31.437</b>	1:42.830	48.607	2	10:58:12.739	<b>2:05.383</b>	1:22.785	42.598
5	11:03:50.141	<b>2:00.831</b>	1:19.792	41.039	3	11:01:46.578	<b>3:33.839</b>	2:49.368	44.471
6	11:06:31.847	<b>2:41.706</b>	1:51.798	49.908	4	11:03:48.363	<b>2:01.785</b>	<b>1:20.940</b>	<b>40.845</b>
7	11:08:30.756	<b>1:58.909</b>	<b>1:18.666</b>	<b>40.243</b>	5	11:06:22.859	<b>2:34.496</b>	1:40.185	54.311
(198) Vytautas Bucas					6	11:10:03.660	<b>3:40.801</b>	2:13.253	1:27.548
1	10:55:11.226	<b>2:18.153</b>	1:30.092	48.061	(26) Mike Stender				
2	10:57:16.172	<b>2:04.946</b>	1:23.056	41.890	1	10:58:25.642	<b>2:30.297</b>	1:38.945	51.352
3	11:01:05.837	<b>3:49.665</b>	1:32.086	2:17.579	2	11:01:12.513	<b>2:46.871</b>	1:59.159	47.712
4	11:03:19.611	<b>2:13.774</b>	1:27.075	46.699	3	11:03:47.180	<b>2:34.667</b>	1:42.097	52.570
5	11:05:21.086	<b>2:01.475</b>	1:20.540	40.935	4	11:06:04.573	<b>2:17.393</b>	1:30.298	47.095
6	11:08:48.798	<b>3:27.712</b>	1:44.879	1:42.833	5	11:08:40.670	<b>2:36.097</b>	1:44.021	52.076
7	11:10:48.182	<b>1:59.384</b>	<b>1:19.554</b>	<b>39.830</b>	6	11:10:43.501	<b>2:02.831</b>	<b>1:21.736</b>	<b>41.095</b>
(136) Stefan Kjer Olsen					(349) Vincent Seiler				
1	10:54:40.753	<b>2:14.658</b>	1:31.114	43.544	1	10:55:56.565	<b>2:18.688</b>	1:34.810	43.878
2	10:56:42.730	<b>2:01.977</b>	1:21.292	40.685	2	10:58:04.701	<b>2:08.136</b>	1:26.010	42.126
3	10:58:59.898	<b>2:17.168</b>	1:33.915	43.253	3	11:00:12.220	<b>2:07.519</b>	1:25.854	41.665
4	11:01:07.243	<b>2:07.345</b>	1:25.245	42.100	4	11:02:20.883	<b>2:08.663</b>	1:25.521	43.142
5	11:03:14.740	<b>2:07.497</b>	1:24.102	43.395	5	11:04:23.841	<b>2:02.958</b>	<b>1:21.884</b>	<b>41.074</b>
6	11:05:14.615	<b>1:59.875</b>	<b>1:20.054</b>	39.821	6	11:10:19.162	<b>5:55.321</b>	1:47.983	4:07.338
7	11:07:43.328	<b>2:28.713</b>	1:40.412	48.301	(191) Marcel Reuther				
8	11:09:42.906	<b>1:59.578</b>	1:20.282	<b>39.296</b>	1	10:55:53.160	<b>2:44.483</b>	1:50.880	53.603
9	11:11:42.904	<b>1:59.998</b>	1:20.184	39.814	2	11:00:02.570	<b>4:09.410</b>	1:24.022	2:45.388
(44) Jan Uhlig					3	11:02:39.884	<b>2:37.314</b>	1:38.255	59.059
1	10:54:54.745	<b>2:18.845</b>	1:32.566	46.279	4	11:04:45.297	<b>2:05.413</b>	1:23.217	42.196
2	10:57:05.605	<b>2:10.860</b>	1:25.613	45.247	5	11:08:00.826	<b>3:15.529</b>	2:22.304	53.225
3	10:59:07.003	<b>2:01.398</b>	1:21.096	<b>40.302</b>	6	11:10:04.224	<b>2:03.398</b>	<b>1:22.471</b>	<b>40.927</b>
4	11:01:38.335	<b>2:31.332</b>	1:38.879	52.453	(48) Andreas Schmidinger				
5	11:03:54.021	<b>2:15.686</b>	1:23.248	52.438	1	10:57:01.506	<b>4:11.625</b>	1:46.299	2:25.326
6	11:05:53.976	<b>1:59.955</b>	<b>1:19.509</b>	40.446	2	10:59:25.924	<b>2:24.418</b>	1:33.303	51.115
7	11:10:10.447	<b>4:16.471</b>	1:31.139	2:45.332	3	11:01:33.010	<b>2:07.086</b>	1:25.256	41.830
(193) Jaromir Romancik					4	11:03:38.377	<b>2:05.367</b>	1:23.966	41.401
1	10:54:37.595	<b>2:18.948</b>	1:33.210	45.738	5	11:09:23.188	<b>5:44.811</b>	2:01.042	3:43.769
2	10:56:52.450	<b>2:14.855</b>	1:30.436	44.419	6	11:11:27.205	<b>2:04.017</b>	<b>1:22.711</b>	<b>41.306</b>
3	10:58:53.473	<b>2:01.023</b>	<b>1:20.538</b>	40.485	(265) Christoph Heinz				
4	11:01:23.236	<b>2:29.763</b>	1:41.921	47.842	1	10:55:03.862	<b>2:15.687</b>	1:30.462	45.225
5	11:03:51.912	<b>2:28.676</b>	1:39.147	49.529	2	10:57:25.152	<b>2:21.290</b>	1:35.204	46.086
6	11:06:07.882	<b>2:15.970</b>	1:27.754	48.216	3	10:59:35.527	<b>2:10.375</b>	1:26.966	43.409
7	11:08:08.392	<b>2:00.510</b>	1:20.581	<b>39.929</b>	4	11:02:05.591	<b>2:30.064</b>	1:42.098	47.966
8	11:11:20.928	<b>3:12.536</b>	1:36.065	1:36.471	5	11:04:14.524	<b>2:08.933</b>	1:25.648	43.285
(366) Alain Schafer					6	11:06:50.753	<b>2:36.229</b>	1:45.551	50.678
1	10:55:00.187	<b>2:18.826</b>	1:33.381	45.445	7	11:08:58.642	<b>2:07.889</b>	<b>1:25.331</b>	<b>42.558</b>
2	10:57:08.230	<b>2:08.043</b>	1:24.799	43.244	8	11:12:11.141	<b>3:12.499</b>	1:39.566	1:32.933
3	10:59:57.978	<b>2:49.748</b>	1:58.893	50.855	(327) Patrick Wimmer				
4	11:02:14.575	<b>2:16.597</b>	1:26.214	50.383	1	10:56:23.241	<b>2:45.840</b>	1:55.362	50.478
5	11:04:15.712	<b>2:01.137</b>	<b>1:20.199</b>	40.938	2	10:58:35.709	<b>2:12.468</b>	1:27.937	44.531
6	11:06:46.507	<b>2:30.795</b>	1:35.876	54.919	3	11:02:46.589	<b>4:10.880</b>	1:27.227	2:43.653
7	11:09:01.153	<b>2:14.646</b>	1:24.542	50.104	4	11:05:35.521	<b>2:48.932</b>	1:52.354	56.578
8	11:11:01.983	<b>2:00.830</b>	1:20.724	<b>40.106</b>	5	11:07:43.623	<b>2:08.102</b>	<b>1:24.355</b>	<b>43.747</b>
(795) Mark Szoke					6	11:10:56.636	<b>3:13.013</b>	1:42.834	1:30.179
1	10:54:26.678	<b>2:11.992</b>	1:28.736	43.256					
2	10:56:37.735	<b>2:11.057</b>	1:26.722	44.335					
3	10:58:43.662	<b>2:05.927</b>	1:23.973	41.954					
4	11:00:47.271	<b>2:03.609</b>	1:22.380	41.229					
5	11:02:50.372	<b>2:03.101</b>	1:21.992	41.109					
6	11:05:22.242	<b>2:31.870</b>	1:41.079	50.791					
7	11:07:24.518	<b>2:02.276</b>	1:21.227	<b>41.049</b>					
8	11:09:26.009	<b>2:01.491</b>	<b>1:20.426</b>	41.065					
9	11:11:51.862	<b>2:25.853</b>	1:39.268	46.585					



# ADAC MX Masters Ried i.I.

Klasse 1 Masters

HSV Ried 1,890 Km

1.Race

09.08.2015 13:55

Race (30:00 and 2 Laps) started at 13:59:45

Pos	No.	Name	FNM	Nat/Hometown	Trademark	Entrant / Team	Laps	Total Tm	Diff	Best Tm	In Lap	Points
1	24	Tim Gajser	AMZS	SLO/ MAKOLE	HONDA	HONDA GARIBOLDI	18	34:34.271		1:53.398	4	25
2	259	Glenn Coldenhoff	KNMV	NED/ CT Heesch	SUZUKI	Team Rockstar Energy Suzuki Eu	18	34:56.510	22.239	1:53.514	4	22
3	91	Jeremy Seewer	FMS	SUI/ Bülach	SUZUKI	Team Rockstar Energy Suzuki Eu	18	35:06.492	32.221	1:54.062	4	20
4	149	Dennis Ullrich	DMSB	GER/ Wallerfangen	SUZUKI	Team Castrol Power1 Suzuki Mot	18	35:15.380	41.109	1:55.323	4	18
5	766	Pascal Rauchenecker	OeAMTC	AUT/ Eitzing	KTM	HSV Ried / COFAIN Racing KTM	18	35:21.322	47.051	1:54.933	3	16
6	2	Gregory Aranda	DMSB	FRA/ Kissing	KAWASAKI	Sturm Racing Team	18	35:22.605	48.334	1:56.008	5	15
7	71	Christian Brockel	DMSB	GER/ Petershagen	KTM	KTM GST Berlin Racing	18	35:23.983	49.712	1:55.982	5	14
8	727	Boris Maillard	DMSB	FRA/ GIGNAC	KAWASAKI	Monster Energy Kawasaki Elf Tea	18	35:31.637	57.366	1:56.786	11	13
9	470	Todd Waters	MA	AUS/Lommel	HUSQVARNA	RED BULL ICEONE HUSQVARNA	18	35:33.860	59.589	1:56.591	12	12
10	134	Filip Neugebauer	DMSB	CZE/ DIVAKY	KAWASAKI	Monster Energy Kawasaki Elf Tea	18	35:36.350	1:02.079	1:57.221	8	11
11	156	Angus Heidecke	DMSB	GER/ Dellitzsch	KTM	KTM Sarholz Racing Team	18	35:42.438	1:08.167	1:56.632	4	10
12	521	Bence Szvoboda	MAMS	HUN/ Balatonbereny	KTM	Team HTS KTM	18	35:45.584	1:11.313	1:57.026	8	9
13	926	Jeremy Delince	FMB	BEL/ Beaufays	HONDA	KMP Honda Repsol Racing Team	18	35:50.810	1:16.539	1:56.181	4	8
14	249	Nikolaj Larsen	DMU	DEN/ Naestved	HUSQVARNA	Jimmy Joe Husqvarna	18	35:55.736	1:21.465	1:57.450	12	7
15	61	Thomas Kjer Olsen	DMU	DEN/ Sønderborg	KTM	Bodo Schmidt Motorsport	18	35:59.234	1:24.963	1:56.727	5	6
16	5	Kevin Wouts	DMSB	BEL/ HOBOKEN	KTM	FMX4EVER/ G.B.R Team	18	35:59.888	1:25.617	1:58.134	7	5
17	997	Nathan Watson	ACU	GBR/ Nottingham	HUSQVARNA	RED BULL ICEONE HUSQVARNA	18	36:04.700	1:30.429	1:58.165	11	4
18	62	Klemen Gercar	AMZS	SLO/ Lukovica	HUSQVARNA	MotoSport Husqvarna	18	36:08.658	1:34.387	1:58.230	10	3
19	66	Tim Koch	DMSB	GER/ Wormstedt	SUZUKI	stielergruppe.mx Johannes Bikes	18	36:21.240	1:46.969	1:58.258	5	2
20	64	Dominique Thury	DMSB	GER/ Schneeberg	KAWASAKI	Monster Energy Kawasaki Elf Tea	18	36:21.885	1:47.614	1:59.034	6	1
21	29	Henry Jacobi	DMSB	GER/ Bad Sulza	KTM	KTM Sarholz Racing Team	18	36:22.691	1:48.420	1:58.743	10	0
22	136	Stefan Kjer Olsen	DMU	DEN/ Sønderborg	KAWASAKI	-	18	36:28.808	1:54.537	1:59.419	3	0
23	167	Stuart Edmonds	MCUI	IRL/ Dublin	HONDA	KMP Honda Repsol Racing Team	17	34:42.910	1 Lap	2:00.250	7	0
24	75	Peter Irt	AMZS	SLO/ Ljubljana-Polje	HUSQVARNA	Husqvarna Maurer Racing	17	34:45.569	1 Lap	1:59.205	6	0
25	909	Lukas Neurauter	OeAMTC	AUT/ Sautens	KTM	COFAIN Racing KTM	17	34:51.643	1 Lap	1:56.539	3	0
26	349	Vincent Seiler	FMS	SUI/Brot-Plamboz	KAWASAKI	HFour-MX Raceland	17	34:52.659	1 Lap	2:01.465	5	0
27	37	Rudolf Weschta	ACCR	CZE/ Stribro	SUZUKI	-	17	34:53.587	1 Lap	2:00.585	3	0
28	366	Alain Schafer	FMS	SUI/Fribourg	KAWASAKI	HFour-MX Raceland Team	17	35:10.269	1 Lap	2:00.503	9	0
29	44	Jan Uhlig	DMSB	GER/ Lugau	KAWASAKI	-	17	35:11.276	1 Lap	2:01.477	9	0
30	795	Mark Szoke	MAMS	HUN/ Budapest	SUZUKI	-	17	35:30.541	1 Lap	2:01.345	4	0
31	430	Valtteri Malin	SML	FIN/ Porvoo	KTM	KTM Motorsport Finland	17	35:57.869	1 Lap	1:59.877	9	0
32	193	Jaromir Romancik	DMSB	CZE/ Liberec	SUZUKI	-	17	36:11.740	1 Lap	2:01.448	3	0
33	48	Andreas Schmidinger	OeAMTC	AUT/Waldneukirchen	HONDA	TEAM MIBAG SCHMIDINGER	17	36:20.812	1 Lap	2:03.234	6	0
34	191	Marcel Reuther	DMSB	GER/ Pleidelsheim	KTM	-	16	34:37.376	2 Laps	2:04.317	11	0
35	327	Patrick Wimmer	OeAMTC	AUT/Schiedelberg	KTM	Mx Greenenergy willhaben.at	16	34:41.276	2 Laps	2:06.134	6	0

Not classified (75% = 14 Laps)

DNF	161	Lars Reuther	DMSB	GER/ Pleidelsheim	KTM	Reuther Motocross	12	26:06.209	DNF	2:01.175	3	0
DNF	414	Erik Hugycsz	MAMS	HUN/ Szurdokpuspöki	KTM	Team HTS KTM	11	22:35.094	DNF	1:59.799	11	0
DNF	108	Kornel Nemeth	MAMS	HUN/ Salzweg	KTM	Team HTS KTM	6	12:26.532	DNF	2:00.646	5	0
DNF	198	Vytautas Bucas	LMSF	LTU/ Siauliai	YAMAHA	TEAM Yamaha STC Racing	6	12:47.478	DNF	2:01.585	4	0
DNS	221	Sullivan Jaulin	DMSB	FRA/ St Quentin La Polen	SUZUKI	Team Castrol Power1 Suzuki Mot			DNS		0	0

## Announcements

Weather: sunny 30 degrees

These results are provisional until the conclusion of any judicial and technical matters

No. 149 winner holeshot

Started: 39 Classified: 35 Not classified: 4

Margin of Victory	Ø km/h	Best Lap Tm	km/h	Best Lap by
22.239	59,043	1:53.398	60,001	24 - Tim Gajser

Official Timing [www.camp-company.de](http://www.camp-company.de) / [www.motorsport-events.se](http://www.motorsport-events.se)

Orbits

Timekeeping Meik Wagner:

Clerk of the course Stephan Saring:

[www.mylaps.com](http://www.mylaps.com)

Jury President Olaf Noack:

Reg. Nr MX 32/15

Licensed to: Motorsport Events

Printed: 09.08.2015 14:37:14

posted at:

h



# ADAC MX Masters Ried i.I.

Klasse 1 Masters


HSV Ried 1,890 Km

1.Race

09.08.2015 13:55

Race (30:00 and 2 Laps) started at 13:59:45

Lap	Time of Day	Lap Tm	S1 Tm	S2 Tm	Lap	Time of Day	Lap Tm	S1 Tm	S2 Tm
<b>(24) Tim Gajser</b>					5	14:09:24.863	<b>1:56.447</b>	1:16.945	39.502
1	14:01:40.267			38.812	6	14:11:21.163	<b>1:56.300</b>	1:16.584	39.716
2	14:03:34.424	<b>1:54.157</b>	1:15.634	38.523	7	14:13:18.898	<b>1:57.735</b>	1:17.740	39.995
3	14:05:27.892	<b>1:53.468</b>	1:15.146	38.322	8	14:15:15.399	<b>1:56.501</b>	1:16.934	39.567
4	14:07:21.290	<b>1:53.398</b>	<b>1:15.020</b>	38.378	9	14:17:13.744	<b>1:58.345</b>	1:17.768	40.577
5	14:09:15.704	<b>1:54.414</b>	1:15.899	38.515	10	14:19:11.128	<b>1:57.384</b>	1:17.857	39.527
6	14:11:09.705	<b>1:54.001</b>	1:16.017	<b>37.984</b>	11	14:21:08.518	<b>1:57.390</b>	1:17.813	39.577
7	14:13:03.744	<b>1:54.039</b>	1:15.672	38.367	12	14:23:06.144	<b>1:57.626</b>	1:17.789	39.837
8	14:14:58.557	<b>1:54.813</b>	1:16.366	38.447	13	14:25:03.550	<b>1:57.406</b>	1:18.084	39.322
9	14:16:51.985	<b>1:53.428</b>	1:15.050	38.378	14	14:27:00.572	<b>1:57.022</b>	1:17.676	39.346
10	14:18:47.194	<b>1:55.209</b>	1:15.826	39.383	15	14:28:58.960	<b>1:58.388</b>	1:18.375	40.013
11	14:20:42.070	<b>1:54.876</b>	1:15.964	38.912	16	14:30:57.786	<b>1:58.826</b>	1:18.568	40.258
12	14:22:37.319	<b>1:55.249</b>	1:16.708	38.541	17	14:32:57.933	<b>2:00.147</b>	1:18.991	41.156
13	14:24:33.735	<b>1:56.416</b>	1:17.797	38.619	18	14:35:01.275	<b>2:03.342</b>	1:21.586	41.756
14	14:26:29.130	<b>1:55.395</b>	1:16.881	38.514	<b>(766) Pascal Rauchenecker</b>				
15	14:28:24.765	<b>1:55.635</b>	1:17.113	38.522	1	14:01:40.907			40.021
16	14:30:22.563	<b>1:57.798</b>	1:18.398	39.400	2	14:03:36.302	<b>1:55.395</b>	1:16.372	39.023
17	14:32:20.220	<b>1:57.657</b>	1:18.337	39.320	3	14:05:31.235	<b>1:54.933</b>	<b>1:16.227</b>	<b>38.706</b>
18	14:34:20.166	<b>1:59.946</b>	1:19.617	40.329	4	14:07:26.791	<b>1:55.556</b>	1:16.387	39.169
<b>(259) Glenn Coldenhoff</b>					5	14:09:23.611	<b>1:56.820</b>	1:17.356	39.464
1	14:01:46.261			39.992	6	14:11:19.620	<b>1:56.009</b>	1:16.667	39.342
2	14:03:43.167	<b>1:56.906</b>	1:17.780	39.126	7	14:13:15.668	<b>1:56.048</b>	1:17.034	39.014
3	14:05:39.984	<b>1:56.817</b>	1:16.644	40.173	8	14:15:13.350	<b>1:57.682</b>	1:18.310	39.372
4	14:07:33.498	<b>1:53.514</b>	1:15.530	<b>37.984</b>	9	14:17:10.458	<b>1:57.108</b>	1:16.782	40.326
5	14:09:27.810	<b>1:54.312</b>	1:15.944	38.368	10	14:19:09.180	<b>1:58.722</b>	1:18.382	40.340
6	14:11:22.090	<b>1:54.280</b>	1:15.654	38.626	11	14:21:07.086	<b>1:57.906</b>	1:17.784	40.122
7	14:13:17.519	<b>1:55.429</b>	1:16.744	38.685	12	14:23:04.410	<b>1:57.324</b>	1:17.169	40.155
8	14:15:12.145	<b>1:54.626</b>	<b>1:15.513</b>	39.113	13	14:25:04.872	<b>2:00.462</b>	1:19.208	41.254
9	14:17:06.932	<b>1:54.787</b>	1:15.741	39.046	14	14:27:04.241	<b>1:59.369</b>	1:19.032	40.337
10	14:19:02.432	<b>1:55.500</b>	1:16.358	39.142	15	14:29:02.811	<b>1:58.570</b>	1:18.086	40.484
11	14:20:58.490	<b>1:56.058</b>	1:16.865	39.193	16	14:31:02.799	<b>1:59.988</b>	1:19.759	40.229
12	14:22:54.726	<b>1:56.236</b>	1:17.126	39.110	17	14:33:06.144	<b>2:03.345</b>	1:21.392	41.953
13	14:24:50.980	<b>1:56.254</b>	1:16.971	39.283	18	14:35:07.217	<b>2:01.073</b>	1:19.896	41.177
14	14:26:49.195	<b>1:58.215</b>	1:18.468	39.747	<b>(2) Gregory Aranda</b>				
15	14:28:45.982	<b>1:56.787</b>	1:17.171	39.616	1	14:01:49.125			40.921
16	14:30:43.420	<b>1:57.438</b>	1:17.829	39.609	2	14:03:47.854	<b>1:58.729</b>	1:17.596	41.133
17	14:32:41.067	<b>1:57.647</b>	1:18.010	39.637	3	14:05:44.810	<b>1:56.956</b>	1:17.736	39.220
18	14:34:42.405	<b>2:01.338</b>	1:19.235	42.103	4	14:07:41.202	<b>1:56.392</b>	1:17.187	39.205
<b>(91) Jeremy Seewer</b>					5	14:09:37.210	<b>1:56.008</b>	<b>1:16.857</b>	<b>39.151</b>
1	14:01:44.743			39.987	6	14:11:34.614	<b>1:57.404</b>	1:17.625	39.779
2	14:03:42.666	<b>1:57.923</b>	1:18.096	39.827	7	14:13:31.950	<b>1:57.336</b>	1:17.743	39.593
3	14:05:38.269	<b>1:55.603</b>	1:16.604	38.999	8	14:15:28.191	<b>1:56.241</b>	1:16.929	39.312
4	14:07:32.331	<b>1:54.062</b>	<b>1:15.471</b>	<b>38.591</b>	9	14:17:24.755	<b>1:56.564</b>	1:17.363	39.201
5	14:09:27.074	<b>1:54.743</b>	1:15.525	39.218	10	14:19:23.078	<b>1:58.323</b>	1:18.988	39.335
6	14:11:23.296	<b>1:56.222</b>	1:16.825	39.397	11	14:21:21.448	<b>1:58.370</b>	1:17.979	40.391
7	14:13:20.264	<b>1:56.968</b>	1:16.968	40.000	12	14:23:20.006	<b>1:58.558</b>	1:18.443	40.115
8	14:15:16.237	<b>1:55.973</b>	1:16.497	39.476	13	14:25:17.336	<b>1:57.330</b>	1:17.834	39.496
9	14:17:13.135	<b>1:56.898</b>	1:17.385	39.513	14	14:27:14.662	<b>1:57.326</b>	1:17.892	39.434
10	14:19:10.212	<b>1:57.077</b>	1:16.915	40.162	15	14:29:12.343	<b>1:57.681</b>	1:18.156	39.525
11	14:21:07.574	<b>1:57.362</b>	1:17.383	39.979	16	14:31:11.199	<b>1:58.856</b>	1:19.112	39.744
12	14:23:05.302	<b>1:57.728</b>	1:17.222	40.506	17	14:33:10.679	<b>1:59.480</b>	1:20.093	39.387
13	14:25:02.560	<b>1:57.258</b>	1:17.769	39.489	18	14:35:08.500	<b>1:57.821</b>	1:18.157	39.664
14	14:26:59.001	<b>1:56.441</b>	1:17.227	39.214	<b>(71) Christian Brockel</b>				
15	14:28:55.623	<b>1:56.622</b>	1:16.603	40.019	1	14:01:45.709			40.546
16	14:30:53.410	<b>1:57.787</b>	1:17.903	39.884	2	14:03:45.231	<b>1:59.522</b>	1:18.918	40.604
17	14:32:51.999	<b>1:58.589</b>	1:18.554	40.035	3	14:05:42.379	<b>1:57.148</b>	1:17.317	39.831
18	14:34:52.387	<b>2:00.388</b>	1:19.480	40.908	4	14:07:38.982	<b>1:56.603</b>	1:17.044	39.559
<b>(149) Dennis Ullrich</b>					5	14:09:34.964	<b>1:55.982</b>	<b>1:16.620</b>	39.362
1	14:01:41.814			40.536	6	14:11:36.360	<b>2:01.396</b>	1:21.977	39.419
2	14:03:37.680	<b>1:55.866</b>	1:17.045	38.821	7	14:13:33.140	<b>1:56.780</b>	1:17.440	<b>39.340</b>
3	14:05:33.093	<b>1:55.413</b>	<b>1:16.542</b>	38.871	8	14:15:30.332	<b>1:57.192</b>	1:17.737	39.455
4	14:07:28.416	<b>1:55.323</b>	1:16.661	<b>38.662</b>	9	14:17:27.368	<b>1:57.036</b>	1:16.889	40.147
					10	14:19:23.996	<b>1:56.628</b>	1:17.051	39.577



# ADAC MX Masters Ried i.I.

Klasse 1 Masters

HSV Ried 1,890 Km

1.Race

09.08.2015 13:55

Race (30:00 and 2 Laps) started at 13:59:45

Lap	Time of Day	Lap Tm	S1 Tm	S2 Tm	Lap	Time of Day	Lap Tm	S1 Tm	S2 Tm
11	14:21:22.227	1:58.231	1:17.814	40.417	17	14:33:22.049	1:59.810	1:18.832	40.978
12	14:23:20.950	1:58.723	1:19.084	39.639	18	14:35:22.245	2:00.196	1:19.462	40.734
13	14:25:18.464	1:57.514	1:17.803	39.711	<b>(156) Angus Heidecke</b>				
14	14:27:16.337	1:57.873	1:17.846	40.027	1	14:01:43.832			40.046
15	14:29:14.977	1:58.640	1:18.344	40.296	2	14:03:41.927	1:58.095	1:18.580	39.515
16	14:31:13.293	1:58.316	1:18.357	39.959	3	14:05:40.849	1:58.922	1:18.619	40.303
17	14:33:11.885	1:58.592	1:18.782	39.810	4	14:07:37.481	1:56.632	1:17.591	39.041
18	14:35:09.878	1:57.993	1:17.901	40.092	5	14:09:34.569	1:57.088	1:17.568	39.520
<b>(727) Boris Maillard</b>					6	14:11:31.954	1:57.385	1:17.730	39.655
1	14:01:50.051			41.299	7	14:13:29.254	1:57.300	1:17.778	39.522
2	14:03:49.978	1:59.927	1:19.681	40.246	8	14:15:26.468	1:57.214	1:17.563	39.651
3	14:05:49.104	1:59.126	1:18.955	40.171	9	14:17:23.648	1:57.180	1:17.478	39.702
4	14:07:46.865	1:57.761	1:18.504	39.257	10	14:19:21.701	1:58.053	1:17.451	40.602
5	14:09:45.137	1:58.272	1:18.722	39.550	11	14:21:20.945	1:59.244	1:18.552	40.692
6	14:11:43.183	1:58.046	1:18.947	39.099	12	14:23:18.747	1:57.802	1:18.167	39.635
7	14:13:40.527	1:57.344	1:17.897	39.447	13	14:25:19.119	2:00.372	1:19.348	41.024
8	14:15:37.575	1:57.048	1:17.891	39.157	14	14:27:19.339	2:00.220	1:19.493	40.727
9	14:17:34.433	1:56.858	1:17.919	38.939	15	14:29:20.380	2:01.041	1:20.152	40.889
10	14:19:32.500	1:58.067	1:17.533	40.534	16	14:31:19.961	1:59.581	1:19.105	40.476
11	14:21:29.286	1:56.786	1:17.500	39.286	17	14:33:21.629	2:01.668	1:19.794	41.874
12	14:23:26.484	1:57.198	1:17.846	39.352	18	14:35:28.333	2:06.704	1:24.897	41.807
13	14:25:24.877	1:58.393	1:18.195	40.198	<b>(521) Bence Szvoboda</b>				
14	14:27:22.757	1:57.880	1:18.172	39.708	1	14:01:50.502			41.457
15	14:29:21.357	1:58.600	1:18.854	39.746	2	14:03:51.442	2:00.940	1:20.261	40.679
16	14:31:20.394	1:59.037	1:18.819	40.218	3	14:05:50.467	1:59.025	1:19.074	39.951
17	14:33:19.516	1:59.122	1:19.154	39.968	4	14:07:49.612	1:59.145	1:18.882	40.263
18	14:35:17.532	1:58.016	1:18.284	39.732	5	14:09:48.307	1:58.695	1:18.752	39.943
<b>(470) Todd Waters</b>					6	14:11:46.147	1:57.840	1:17.665	40.175
1	14:01:47.315			40.293	7	14:13:43.319	1:57.172	1:17.647	39.525
2	14:03:52.078	2:04.763	1:17.439	47.324	8	14:15:40.345	1:57.026	1:17.346	39.680
3	14:05:51.301	1:59.223	1:19.006	40.217	9	14:17:37.944	1:57.599	1:18.001	39.598
4	14:07:50.246	1:58.945	1:18.418	40.527	10	14:19:36.559	1:58.615	1:17.938	40.677
5	14:09:47.209	1:56.963	1:17.472	39.491	11	14:21:34.024	1:57.465	1:17.745	39.720
6	14:11:46.662	1:59.453	1:19.443	40.010	12	14:23:32.679	1:58.655	1:18.462	40.193
7	14:13:44.388	1:57.726	1:17.926	39.800	13	14:25:30.588	1:57.909	1:17.959	39.950
8	14:15:41.500	1:57.112	1:17.406	39.706	14	14:27:28.555	1:57.967	1:18.153	39.814
9	14:17:38.643	1:57.143	1:18.013	39.130	15	14:29:29.163	2:00.608	1:20.053	40.555
10	14:19:35.706	1:57.063	1:17.656	39.407	16	14:31:28.386	1:59.223	1:18.960	40.263
11	14:21:32.833	1:57.127	1:17.415	39.712	17	14:33:29.088	2:00.702	1:19.981	40.721
12	14:23:29.424	1:56.591	1:17.297	39.294	18	14:35:31.479	2:02.391	1:20.967	41.424
13	14:25:27.641	1:58.217	1:17.416	40.801	<b>(926) Jeremy Delince</b>				
14	14:27:25.065	1:57.424	1:17.223	40.201	1	14:01:42.862			39.814
15	14:29:22.800	1:57.735	1:18.602	39.133	2	14:03:39.728	1:56.866	1:17.675	39.191
16	14:31:21.257	1:58.457	1:18.456	40.001	3	14:05:39.588	1:59.860	1:16.636	43.224
17	14:33:20.726	1:59.469	1:19.078	40.391	4	14:07:35.769	1:56.181	1:16.952	39.229
18	14:35:19.755	1:59.029	1:18.535	40.494	5	14:09:32.438	1:56.669	1:17.260	39.409
<b>(134) Filip Neugebauer</b>					6	14:11:28.637	1:56.199	1:17.071	39.128
1	14:01:49.446			41.594	7	14:13:25.202	1:56.565	1:17.411	39.154
2	14:03:49.612	2:00.166	1:19.049	41.117	8	14:15:22.900	1:57.698	1:17.724	39.974
3	14:05:49.875	2:00.263	1:19.854	40.409	9	14:17:21.729	1:58.829	1:18.774	40.055
4	14:07:48.321	1:58.446	1:18.762	39.684	10	14:19:20.768	1:59.039	1:18.595	40.444
5	14:09:46.322	1:58.001	1:18.180	39.821	11	14:21:20.194	1:59.426	1:18.943	40.483
6	14:11:44.294	1:57.972	1:18.303	39.669	12	14:23:22.798	2:02.604	1:20.751	41.853
7	14:13:41.968	1:57.674	1:18.036	39.638	13	14:25:23.501	2:00.703	1:20.038	40.665
8	14:15:39.189	1:57.221	1:17.692	39.529	14	14:27:24.493	2:00.992	1:20.148	40.844
9	14:17:36.867	1:57.678	1:17.937	39.741	15	14:29:28.335	2:03.842	1:22.892	40.950
10	14:19:34.403	1:57.536	1:17.981	39.555	16	14:31:31.762	2:03.427	1:22.293	41.134
11	14:21:32.119	1:57.716	1:18.033	39.683	17	14:33:33.283	2:01.521	1:20.367	41.154
12	14:23:31.229	1:59.110	1:19.580	39.530	18	14:35:36.705	2:03.422	1:20.483	42.939
13	14:25:28.551	1:57.322	1:17.170	40.152	<b>(249) Nikolaj Larsen</b>				
14	14:27:25.918	1:57.367	1:17.383	39.984	1	14:01:52.437			41.733
15	14:29:24.100	1:58.182	1:18.732	39.450	2	14:03:52.753	2:00.316	1:20.155	40.161
16	14:31:22.239	1:58.139	1:18.395	39.744					





# ADAC MX Masters Ried i.I.

Klasse 1 Masters

HSV Ried 1,890 Km

1.Race

09.08.2015 13:55

Race (30:00 and 2 Laps) started at 13:59:45

Lap	Time of Day	Lap Tm	S1 Tm	S2 Tm	Lap	Time of Day	Lap Tm	S1 Tm	S2 Tm
3	14:05:52.131	1:59.378	1:19.595	39.783	9	14:17:52.868	2:00.258	1:19.509	40.749
4	14:07:51.381	1:59.250	1:18.601	40.649	10	14:19:51.872	1:59.004	1:19.172	39.832
5	14:09:49.866	1:58.485	1:18.735	39.750	11	14:21:50.037	1:58.165	1:18.135	40.030
6	14:11:47.838	1:57.972	1:18.490	39.482	12	14:23:49.768	1:59.731	1:19.107	40.624
7	14:13:45.787	1:57.949	1:18.379	39.570	13	14:25:48.996	1:59.228	1:19.111	40.117
8	14:15:44.704	1:58.917	1:19.363	39.554	14	14:27:47.979	1:58.983	1:18.907	40.076
9	14:17:42.595	1:57.891	1:18.401	39.490	15	14:29:48.314	2:00.335	1:19.638	40.697
10	14:19:40.823	1:58.228	1:18.421	39.807	16	14:31:49.063	2:00.749	1:20.468	40.281
11	14:21:39.752	1:58.929	1:19.006	39.923	17	14:33:49.576	2:00.513	1:20.060	40.453
12	14:23:37.202	1:57.450	1:17.528	39.922	18	14:35:50.595	2:01.019	1:19.899	41.120
13	14:25:37.597	2:00.395	1:19.950	40.445	<b>(62) Klemen Gercar</b>				
14	14:27:37.405	1:59.808	1:19.683	40.125	1	14:01:52.259			41.741
15	14:29:36.064	1:58.659	1:18.719	39.940	2	14:03:53.975	2:01.716	1:20.956	40.760
16	14:31:41.802	2:05.738	1:25.458	40.280	3	14:05:53.108	1:59.133	1:18.780	40.353
17	14:33:41.227	1:59.425	1:19.241	40.184	4	14:07:52.278	1:59.170	1:18.403	40.767
18	14:35:41.631	2:00.404	1:19.193	41.211	5	14:09:52.176	1:59.898	1:19.608	40.290
<b>(61) Thomas Kjer Olsen</b>					6	14:11:52.413	2:00.237	1:20.259	39.978
1	14:01:47.785			41.732	7	14:13:51.527	1:59.114	1:18.766	40.348
2	14:03:47.437	1:59.652	1:18.480	41.172	8	14:15:50.819	1:59.292	1:18.616	40.676
3	14:05:45.293	1:57.856	1:17.405	40.451	9	14:17:51.634	2:00.815	1:20.694	40.121
4	14:07:42.817	1:57.524	1:18.289	39.235	10	14:19:49.864	1:58.230	1:18.502	39.728
5	14:09:39.544	1:56.727	1:17.457	39.270	11	14:21:49.708	1:59.844	1:19.645	40.199
6	14:11:37.101	1:57.557	1:16.664	40.893	12	14:23:51.023	2:01.315	1:20.942	40.373
7	14:13:35.786	1:58.685	1:19.096	39.589	13	14:25:50.591	1:59.568	1:19.492	40.076
8	14:15:32.925	1:57.139	1:17.827	39.312	14	14:27:49.451	1:58.860	1:18.845	40.015
9	14:17:31.096	1:58.171	1:18.154	40.017	15	14:29:49.962	2:00.511	1:20.081	40.430
10	14:19:37.746	2:06.650	1:18.421	48.229	16	14:31:50.319	2:00.357	1:19.740	40.617
11	14:21:36.636	1:58.890	1:18.743	40.147	17	14:33:51.754	2:01.435	1:20.885	40.550
12	14:23:36.365	1:59.729	1:19.680	40.049	18	14:35:54.553	2:02.799	1:21.082	41.717
13	14:25:37.048	2:00.683	1:20.100	40.583	<b>(66) Tim Koch</b>				
14	14:27:36.986	1:59.938	1:19.437	40.501	1	14:01:57.863			42.404
15	14:29:42.405	2:05.419	1:24.499	40.920	2	14:04:00.104	2:02.241	1:21.350	40.891
16	14:31:43.945	2:01.540	1:20.999	40.541	3	14:06:01.083	2:00.979	1:20.496	40.483
17	14:33:45.461	2:01.516	1:20.437	41.079	4	14:08:00.866	1:59.783	1:19.748	40.035
18	14:35:45.129	1:59.668	1:19.615	40.053	5	14:09:59.124	1:58.258	1:18.545	39.713
<b>(5) Kevin Wouts</b>					6	14:11:58.351	1:59.227	1:19.137	40.090
1	14:01:53.800			41.403	7	14:13:57.117	1:58.766	1:19.016	39.750
2	14:03:54.413	2:00.613	1:20.102	40.511	8	14:15:56.447	1:59.330	1:18.775	40.555
3	14:05:53.547	1:59.134	1:19.452	39.682	9	14:17:57.942	2:01.495	1:19.969	41.526
4	14:07:53.003	1:59.456	1:18.957	40.499	10	14:19:57.808	1:59.866	1:20.082	39.784
5	14:09:52.701	1:59.698	1:19.067	40.631	11	14:21:56.512	1:58.704	1:18.563	40.141
6	14:11:51.377	1:58.676	1:18.493	40.183	12	14:23:57.319	2:00.807	1:19.780	41.027
7	14:13:49.511	1:58.134	1:18.293	39.841	13	14:25:57.337	2:00.018	1:19.847	40.171
8	14:15:48.671	1:59.160	1:18.916	40.244	14	14:27:57.324	1:59.987	1:19.832	40.155
9	14:17:48.069	1:59.398	1:19.456	39.942	15	14:29:58.265	2:00.941	1:20.340	40.601
10	14:19:46.878	1:58.809	1:18.854	39.955	16	14:31:59.866	2:01.601	1:20.834	40.767
11	14:21:45.942	1:59.064	1:18.485	40.579	17	14:34:02.774	2:02.908	1:21.562	41.346
12	14:23:45.317	1:59.375	1:18.830	40.545	18	14:36:07.135	2:04.361	1:21.358	43.003
13	14:25:44.992	1:59.675	1:18.923	40.752	<b>(64) Dominique Thury</b>				
14	14:27:45.172	2:00.180	1:19.310	40.870	1	14:01:55.015			42.424
15	14:29:45.901	2:00.729	1:19.755	40.974	2	14:03:56.112	2:01.097	1:20.394	40.703
16	14:31:45.862	1:59.961	1:19.180	40.781	3	14:05:55.515	1:59.403	1:19.413	39.990
17	14:33:46.177	2:00.315	1:19.926	40.389	4	14:07:55.484	1:59.969	1:19.791	40.178
18	14:35:45.783	1:59.606	1:19.471	40.135	5	14:09:55.656	2:00.172	1:19.062	41.110
<b>(997) Nathan Watson</b>					6	14:11:54.690	1:59.034	1:18.832	40.202
1	14:01:55.929			42.057	7	14:13:55.107	2:00.417	1:19.786	40.631
2	14:03:56.722	2:00.793	1:20.416	40.377	8	14:15:54.974	1:59.867	1:19.262	40.605
3	14:05:56.667	1:59.945	1:19.549	40.396	9	14:17:56.700	2:01.726	1:20.608	41.118
4	14:07:55.781	1:59.114	1:19.177	39.937	10	14:19:59.878	2:03.178	1:21.943	41.235
5	14:09:56.242	2:00.461	1:19.265	41.196	11	14:22:01.219	2:01.341	1:20.400	40.941
6	14:11:55.442	1:59.200	1:19.246	39.954	12	14:24:01.294	2:00.075	1:19.194	40.881
7	14:13:53.614	1:58.172	1:18.415	39.757	13	14:26:01.999	2:00.705	1:20.130	40.575
8	14:15:52.610	1:58.996	1:18.426	40.570	14	14:28:02.467	2:00.468	1:20.392	40.076



# ADAC MX Masters Ried i.I.

Klasse 1 Masters


HSV Ried 1,890 Km

1.Race

09.08.2015 13:55

Race (30:00 and 2 Laps) started at 13:59:45

Lap	Time of Day	Lap Tm	S1 Tm	S2 Tm	Lap	Time of Day	Lap Tm	S1 Tm	S2 Tm
15	14:30:04.588	<b>2:02.121</b>	1:21.038	41.083	2	14:03:49.247	<b>2:00.914</b>	1:19.840	41.074
16	14:32:06.530	<b>2:01.942</b>	1:21.279	40.663	3	14:05:48.882	<b>1:59.635</b>	1:18.704	40.931
17	14:34:08.286	<b>2:01.756</b>	1:21.219	40.537	4	14:07:51.725	<b>2:02.843</b>	1:21.335	41.508
18	14:36:07.780	<b>1:59.494</b>	1:19.140	40.354	5	14:09:51.584	<b>1:59.859</b>	1:19.484	<b>40.375</b>
<b>(29) Henry Jacobi</b>					6	14:11:50.789	<b>1:59.205</b>	1:18.779	40.426
1	14:02:01.764			44.233	7	14:13:50.182	<b>1:59.393</b>	<b>1:18.460</b>	40.933
2	14:04:04.406	<b>2:02.642</b>	1:21.831	40.811	8	14:15:53.551	<b>2:03.369</b>	1:21.849	41.520
3	14:06:06.031	<b>2:01.625</b>	1:20.388	41.237	9	14:17:56.324	<b>2:02.773</b>	1:21.686	41.087
4	14:08:07.595	<b>2:01.564</b>	1:20.489	41.075	10	14:20:00.995	<b>2:04.671</b>	1:21.493	43.178
5	14:10:07.710	<b>2:00.115</b>	1:20.058	40.057	11	14:22:04.983	<b>2:03.988</b>	1:22.304	41.684
6	14:12:07.275	<b>1:59.565</b>	1:18.842	40.723	12	14:24:08.467	<b>2:03.484</b>	1:21.317	42.167
7	14:14:07.824	<b>2:00.549</b>	1:20.317	40.232	13	14:26:12.705	<b>2:04.238</b>	1:22.564	41.674
8	14:16:07.850	<b>2:00.026</b>	1:19.428	40.598	14	14:28:17.486	<b>2:04.781</b>	1:23.033	41.748
9	14:18:07.051	<b>1:59.201</b>	1:19.320	<b>39.881</b>	15	14:30:21.033	<b>2:03.547</b>	1:22.093	41.454
10	14:20:05.794	<b>1:58.743</b>	<b>1:18.753</b>	39.990	16	14:32:25.535	<b>2:04.502</b>	1:23.150	41.352
11	14:22:05.428	<b>1:59.634</b>	1:19.183	40.451	17	14:34:31.464	<b>2:05.929</b>	1:23.577	42.352
12	14:24:07.434	<b>2:02.006</b>	1:21.615	40.391	<b>(909) Lukas Neurauder</b>				
13	14:26:07.912	<b>2:00.478</b>	1:20.287	40.191	1	14:01:50.981			41.319
14	14:28:08.485	<b>2:00.573</b>	1:20.222	40.351	2	14:03:50.677	<b>1:59.696</b>	1:19.048	40.648
15	14:30:09.217	<b>2:00.732</b>	1:20.149	40.583	3	14:05:47.216	<b>1:56.539</b>	<b>1:16.957</b>	<b>39.582</b>
16	14:32:09.384	<b>2:00.167</b>	1:19.742	40.425	4	14:07:45.498	<b>1:58.282</b>	1:18.130	40.152
17	14:34:09.545	<b>2:00.161</b>	1:19.542	40.619	5	14:09:43.810	<b>1:58.312</b>	1:18.110	40.202
18	14:36:08.586	<b>1:59.041</b>	1:19.079	39.962	6	14:11:45.451	<b>2:01.641</b>	1:19.735	41.906
<b>(136) Stefan Kjer Olsen</b>					7	14:13:48.273	<b>2:02.822</b>	1:21.809	41.013
1	14:01:53.433			41.591	8	14:15:50.135	<b>2:01.862</b>	1:20.966	40.896
2	14:03:55.599	<b>2:02.166</b>	1:21.470	40.696	9	14:17:52.498	<b>2:02.363</b>	1:20.912	41.451
3	14:05:55.018	<b>1:59.419</b>	<b>1:18.840</b>	40.579	10	14:19:58.463	<b>2:05.965</b>	1:23.779	42.186
4	14:07:54.556	<b>1:59.538</b>	1:19.377	40.161	11	14:22:04.114	<b>2:05.651</b>	1:23.830	41.821
5	14:09:54.077	<b>1:59.521</b>	1:19.379	40.142	12	14:24:09.476	<b>2:05.362</b>	1:22.314	43.048
6	14:11:53.682	<b>1:59.605</b>	1:19.606	<b>39.999</b>	13	14:26:16.198	<b>2:06.722</b>	1:23.985	42.737
7	14:13:53.227	<b>1:59.545</b>	1:19.437	40.108	14	14:28:21.547	<b>2:05.349</b>	1:22.671	42.678
8	14:15:53.788	<b>2:00.561</b>	1:20.303	40.258	15	14:30:27.773	<b>2:06.226</b>	1:23.982	42.244
9	14:17:55.042	<b>2:01.254</b>	1:20.732	40.522	16	14:32:33.401	<b>2:05.628</b>	1:23.320	42.308
10	14:19:55.528	<b>2:00.486</b>	1:19.681	40.805	17	14:34:37.538	<b>2:04.137</b>	1:22.569	41.568
11	14:21:56.062	<b>2:00.534</b>	1:19.793	40.741	<b>(349) Vincent Seiler</b>				
12	14:23:58.589	<b>2:02.527</b>	1:21.099	41.428	1	14:01:55.717			42.269
13	14:26:00.713	<b>2:02.124</b>	1:21.413	40.711	2	14:03:58.801	<b>2:03.084</b>	1:22.306	<b>40.778</b>
14	14:28:01.289	<b>2:00.576</b>	1:20.421	40.155	3	14:06:00.635	<b>2:01.834</b>	1:20.660	41.174
15	14:30:03.959	<b>2:02.670</b>	1:21.296	41.374	4	14:08:02.698	<b>2:02.063</b>	1:20.861	41.202
16	14:32:06.073	<b>2:02.114</b>	1:21.282	40.832	5	14:10:04.163	<b>2:01.465</b>	1:20.656	40.809
17	14:34:10.382	<b>2:04.309</b>	1:21.035	43.274	6	14:12:06.841	<b>2:02.678</b>	<b>1:20.378</b>	42.300
18	14:36:14.703	<b>2:04.321</b>	1:21.628	42.693	7	14:14:09.363	<b>2:02.522</b>	1:20.385	42.137
<b>(167) Stuart Edmonds</b>					8	14:16:11.354	<b>2:01.991</b>	1:20.613	41.378
1	14:01:59.600			43.122	9	14:18:13.651	<b>2:02.297</b>	1:20.697	41.600
2	14:04:02.697	<b>2:03.097</b>	1:22.009	41.088	10	14:20:15.193	<b>2:01.542</b>	1:20.391	41.151
3	14:06:03.305	<b>2:00.608</b>	1:19.613	40.995	11	14:22:16.777	<b>2:01.584</b>	1:20.653	40.931
4	14:08:04.268	<b>2:00.963</b>	1:19.655	41.308	12	14:24:18.734	<b>2:01.957</b>	1:20.526	41.431
5	14:10:05.167	<b>2:00.899</b>	1:19.855	41.044	13	14:26:20.752	<b>2:02.018</b>	1:20.764	41.254
6	14:12:05.953	<b>2:00.786</b>	1:19.720	41.066	14	14:28:24.018	<b>2:03.266</b>	1:21.704	41.562
7	14:14:06.203	<b>2:00.250</b>	<b>1:19.256</b>	40.994	15	14:30:28.864	<b>2:04.846</b>	1:22.661	42.185
8	14:16:07.292	<b>2:01.089</b>	1:19.914	41.175	16	14:32:34.181	<b>2:05.317</b>	1:23.738	41.579
9	14:18:09.300	<b>2:02.008</b>	1:20.851	41.157	17	14:34:38.554	<b>2:04.373</b>	1:22.369	42.004
10	14:20:10.847	<b>2:01.547</b>	1:20.517	41.030	<b>(37) Rudolf Weschta</b>				
11	14:22:12.711	<b>2:01.864</b>	1:20.769	41.095	1	14:02:08.230			40.488
12	14:24:13.579	<b>2:00.868</b>	1:20.176	<b>40.692</b>	2	14:04:10.105	<b>2:01.875</b>	1:21.167	40.708
13	14:26:17.368	<b>2:03.789</b>	1:22.222	41.567	3	14:06:10.690	<b>2:00.585</b>	1:20.146	<b>40.439</b>
14	14:28:20.218	<b>2:02.850</b>	1:21.793	41.057	4	14:08:11.324	<b>2:00.634</b>	<b>1:19.805</b>	40.829
15	14:30:23.556	<b>2:03.338</b>	1:20.953	42.385	5	14:10:12.828	<b>2:01.504</b>	1:20.000	41.504
16	14:32:26.075	<b>2:02.519</b>	1:21.298	41.221	6	14:12:14.093	<b>2:01.265</b>	1:20.143	41.122
17	14:34:28.805	<b>2:02.730</b>	1:21.684	41.046	7	14:14:15.441	<b>2:01.348</b>	1:20.371	40.977
<b>(75) Peter Irt</b>					8	14:16:17.714	<b>2:02.273</b>	1:20.835	41.438
1	14:01:48.333			41.556	9	14:18:18.810	<b>2:01.096</b>	1:20.031	41.065
					10	14:20:19.558	<b>2:00.748</b>	1:20.155	40.593



# ADAC MX Masters Ried i.I.

Klasse 1 Masters

HSV Ried 1,890 Km

1.Race

09.08.2015 13:55

Race (30:00 and 2 Laps) started at 13:59:45

Lap	Time of Day	Lap Tm	S1 Tm	S2 Tm	Lap	Time of Day	Lap Tm	S1 Tm	S2 Tm
11	14:22:20.275	<b>2:00.717</b>	1:20.039	40.678	1	14:02:00.273			43.266
12	14:24:21.260	<b>2:00.985</b>	1:20.031	40.954	2	14:04:14.389	<b>2:14.116</b>	1:22.549	51.567
13	14:26:24.334	<b>2:03.074</b>	1:21.880	41.194	3	14:06:14.557	<b>2:00.168</b>	1:19.410	40.758
14	14:28:28.379	<b>2:04.045</b>	1:21.753	42.292	4	14:08:15.937	<b>2:01.380</b>	1:20.117	41.263
15	14:30:31.976	<b>2:03.597</b>	1:22.658	40.939	5	14:10:18.361	<b>2:02.424</b>	1:21.709	40.715
16	14:32:35.249	<b>2:03.273</b>	1:21.165	42.108	6	14:12:20.796	<b>2:02.435</b>	1:20.540	41.895
17	14:34:39.482	<b>2:04.233</b>	1:21.698	42.535	7	14:14:22.950	<b>2:02.154</b>	1:20.402	41.752
<hr/>					8	14:16:23.715	<b>2:00.765</b>	1:20.296	<b>40.469</b>
<b>(366) Alain Schafer</b>					9	14:18:23.592	<b>1:59.877</b>	<b>1:18.855</b>	41.022
1	14:01:59.574			43.590	10	14:20:23.659	<b>2:00.067</b>	1:19.427	40.640
2	14:04:03.834	<b>2:04.260</b>	1:22.877	41.383	11	14:22:23.892	<b>2:00.233</b>	1:19.482	40.751
3	14:06:05.321	<b>2:01.487</b>	1:20.334	41.153	12	14:24:25.325	<b>2:01.433</b>	1:20.383	41.050
4	14:08:07.200	<b>2:01.879</b>	1:20.334	41.545	13	14:26:53.298	<b>2:27.973</b>	1:43.729	44.244
5	14:10:11.101	<b>2:03.901</b>	1:21.990	41.911	14	14:29:04.414	<b>2:11.116</b>	1:26.491	44.625
6	14:12:13.500	<b>2:02.399</b>	1:21.040	41.359	15	14:31:07.175	<b>2:02.761</b>	1:22.129	40.632
7	14:14:14.926	<b>2:01.426</b>	1:20.353	41.073	16	14:33:35.327	<b>2:28.152</b>	1:44.473	43.679
8	14:16:17.314	<b>2:02.388</b>	1:21.130	41.258	17	14:35:43.764	<b>2:08.437</b>	1:25.952	42.485
9	14:18:17.817	<b>2:00.503</b>	<b>1:19.487</b>	<b>41.016</b>	<hr/>				
10	14:20:22.686	<b>2:04.869</b>	1:23.200	41.669	<b>(193) Jaromir Romancik</b>				
11	14:22:28.201	<b>2:05.515</b>	1:23.713	41.802	1	14:02:03.461			42.535
12	14:24:31.391	<b>2:03.190</b>	1:21.892	41.298	2	14:04:08.573	<b>2:05.112</b>	1:23.410	41.702
13	14:26:36.247	<b>2:04.856</b>	1:23.710	41.146	3	14:06:10.021	<b>2:01.448</b>	1:20.877	<b>40.571</b>
14	14:28:40.113	<b>2:03.866</b>	1:22.396	41.470	4	14:08:22.239	<b>2:12.218</b>	1:30.061	42.157
15	14:30:45.546	<b>2:05.433</b>	1:21.928	43.505	5	14:10:26.333	<b>2:04.094</b>	1:22.353	41.741
16	14:32:51.321	<b>2:05.775</b>	1:23.479	42.296	6	14:12:28.762	<b>2:02.429</b>	1:21.079	41.350
17	14:34:56.164	<b>2:04.843</b>	1:23.596	41.247	7	14:14:30.353	<b>2:01.591</b>	<b>1:20.739</b>	40.852
<hr/>					8	14:16:32.701	<b>2:02.348</b>	1:21.137	41.211
<b>(44) Jan Uhlig</b>					9	14:18:37.314	<b>2:04.613</b>	1:23.089	41.524
1	14:01:59.204			42.973	10	14:20:44.486	<b>2:07.172</b>	1:23.521	43.651
2	14:04:05.231	<b>2:06.027</b>	1:24.229	41.798	11	14:22:50.099	<b>2:05.613</b>	1:23.413	42.200
3	14:06:07.194	<b>2:01.963</b>	1:21.425	<b>40.538</b>	12	14:24:58.185	<b>2:08.086</b>	1:26.234	41.852
4	14:08:16.484	<b>2:09.290</b>	1:21.636	47.654	13	14:27:09.399	<b>2:11.214</b>	1:28.998	42.216
5	14:10:20.529	<b>2:04.045</b>	1:22.511	41.534	14	14:29:18.916	<b>2:09.517</b>	1:26.592	42.925
6	14:12:23.749	<b>2:03.220</b>	1:21.185	42.035	15	14:31:33.913	<b>2:14.997</b>	1:31.735	43.262
7	14:14:26.395	<b>2:02.646</b>	1:21.381	41.265	16	14:33:42.896	<b>2:08.983</b>	1:25.736	43.247
8	14:16:29.573	<b>2:03.178</b>	1:20.976	42.202	17	14:35:57.635	<b>2:14.739</b>	1:30.752	43.987
9	14:18:31.050	<b>2:01.477</b>	1:20.763	40.714	<hr/>				
10	14:20:33.491	<b>2:02.441</b>	<b>1:20.624</b>	41.817	<b>(48) Andreas Schmidinger</b>				
11	14:22:35.785	<b>2:02.294</b>	1:20.765	41.529	1	14:02:02.099			44.193
12	14:24:39.498	<b>2:03.713</b>	1:21.317	42.396	2	14:04:09.059	<b>2:06.960</b>	1:24.236	42.724
13	14:26:42.033	<b>2:02.535</b>	1:21.463	41.072	3	14:06:15.729	<b>2:06.670</b>	1:23.599	43.071
14	14:28:44.732	<b>2:02.699</b>	1:21.233	41.466	4	14:08:23.086	<b>2:07.357</b>	1:24.059	43.298
15	14:30:49.084	<b>2:04.352</b>	1:22.829	41.523	5	14:10:28.392	<b>2:05.306</b>	1:23.161	42.145
16	14:32:53.181	<b>2:04.097</b>	1:21.766	42.331	6	14:12:31.626	<b>2:03.234</b>	<b>1:21.075</b>	42.159
17	14:34:57.171	<b>2:03.990</b>	1:22.256	41.734	7	14:14:37.328	<b>2:05.702</b>	1:23.344	42.358
<hr/>					8	14:16:42.931	<b>2:05.603</b>	1:22.986	42.617
<b>(795) Mark Szoke</b>					9	14:18:49.463	<b>2:06.532</b>	1:23.248	43.284
1	14:02:06.880			41.859	10	14:20:53.790	<b>2:04.327</b>	1:22.129	42.198
2	14:04:11.453	<b>2:04.573</b>	1:22.873	41.700	11	14:22:59.479	<b>2:05.689</b>	1:23.869	<b>41.820</b>
3	14:06:13.685	<b>2:02.232</b>	1:21.416	<b>40.816</b>	12	14:25:10.373	<b>2:10.894</b>	1:28.113	42.781
4	14:08:15.030	<b>2:01.345</b>	1:20.261	41.084	13	14:27:20.178	<b>2:09.805</b>	1:25.681	44.124
5	14:10:17.906	<b>2:02.876</b>	1:21.608	41.268	14	14:29:31.433	<b>2:11.255</b>	1:28.236	43.019
6	14:12:19.982	<b>2:02.076</b>	1:20.623	41.453	15	14:31:41.857	<b>2:10.424</b>	1:26.988	43.436
7	14:14:22.182	<b>2:02.200</b>	1:20.835	41.365	16	14:33:55.746	<b>2:13.889</b>	1:30.531	43.358
8	14:16:23.718	<b>2:01.536</b>	<b>1:20.252</b>	41.284	17	14:36:06.707	<b>2:10.961</b>	1:27.618	43.343
9	14:18:27.071	<b>2:03.353</b>	1:21.882	41.471	<hr/>				
10	14:20:32.174	<b>2:05.103</b>	1:22.554	42.549	<b>(191) Marcel Reuther</b>				
11	14:22:36.616	<b>2:04.442</b>	1:21.175	43.267	1	14:02:03.107			44.591
12	14:24:42.101	<b>2:05.485</b>	1:23.485	42.000	2	14:04:10.956	<b>2:07.849</b>	1:24.722	43.127
13	14:26:45.191	<b>2:03.090</b>	1:21.868	41.222	3	14:06:20.365	<b>2:09.409</b>	1:25.295	44.114
14	14:28:50.443	<b>2:05.252</b>	1:23.647	41.605	4	14:08:26.718	<b>2:06.353</b>	1:23.914	42.439
15	14:30:56.643	<b>2:06.200</b>	1:24.287	41.913	5	14:10:33.183	<b>2:06.465</b>	1:23.212	43.253
16	14:33:06.982	<b>2:10.339</b>	1:26.341	43.998	6	14:12:38.530	<b>2:05.347</b>	1:22.989	42.358
17	14:35:16.436	<b>2:09.454</b>	1:26.540	42.914	7	14:14:45.307	<b>2:06.777</b>	1:23.736	43.041
<hr/>					8	14:16:53.320	<b>2:08.013</b>	1:23.851	44.162
<b>(430) Valteri Malin</b>					9	14:19:01.060	<b>2:07.740</b>	1:23.922	43.818



# ADAC MX Masters Ried i.I.

Klasse 1 Masters

HSV Ried 1,890 Km

1.Race

09.08.2015 13:55

Race (30:00 and 2 Laps) started at 13:59:45

Lap	Time of Day	Lap Tm	S1 Tm	S2 Tm	Lap	Time of Day	Lap Tm	S1 Tm	S2 Tm
10	14:21:12.261	2:11.201	1:27.111	44.090	5	14:10:16.715	2:11.000	1:30.152	40.848
11	14:23:16.578	<b>2:04.317</b>	1:22.208	42.109	6	14:12:33.373	2:16.658	1:21.064	55.594
12	14:25:31.924	2:15.346	1:27.665	47.681					
13	14:27:42.585	2:10.661	1:26.779	43.882					
14	14:29:54.011	2:11.426	1:27.293	44.133					
15	14:32:09.449	2:15.438	1:28.156	47.282					
16	14:34:23.271	2:13.822	1:27.683	46.139					

(327) Patrick Wimmer

1	14:02:04.805			44.091
2	14:04:13.131	2:08.326	1:24.489	43.837
3	14:06:20.982	2:07.851	1:24.316	43.535
4	14:08:27.931	2:06.949	1:24.180	42.769
5	14:10:34.764	2:06.833	1:24.328	42.505
6	14:12:40.898	<b>2:06.134</b>	1:23.408	42.726
7	14:14:48.983	2:08.085	1:24.706	43.379
8	14:16:56.782	2:07.799	1:23.640	44.159
9	14:19:04.896	2:08.114	1:23.946	44.168
10	14:21:14.461	2:09.565	1:26.265	43.300
11	14:23:24.352	2:09.891	1:23.821	46.070
12	14:25:34.461	2:10.109	1:25.667	44.442
13	14:27:46.891	2:12.430	1:26.832	45.598
14	14:30:06.638	2:19.747	1:25.255	54.492
15	14:32:16.093	2:09.455	1:26.030	43.425
16	14:34:27.171	2:11.078	1:26.954	44.124

(161) Lars Reuther

1	14:01:58.264			43.391
2	14:04:01.293	2:03.029	1:21.831	41.198
3	14:06:02.468	<b>2:01.175</b>	1:20.519	40.656
4	14:08:12.660	2:10.192	1:27.582	42.610
5	14:10:15.181	2:02.521	1:21.051	41.470
6	14:12:16.942	2:01.761	1:20.886	40.875
7	14:14:20.089	2:03.147	1:21.229	41.918
8	14:16:21.315	2:01.226	1:19.864	41.362
9	14:18:23.048	2:01.733	1:20.744	40.989
10	14:21:09.911	2:46.863	1:26.208	1:20.655
11	14:23:12.476	2:02.565	1:21.451	41.114
12	14:25:52.104	2:39.628	1:19.689	1:19.939

(414) Erik Huguycz

1	14:02:00.876			44.216
2	14:04:05.903	2:05.027	1:22.805	42.222
3	14:06:07.990	2:02.087	1:20.713	41.374
4	14:08:09.723	2:01.733	1:20.751	40.982
5	14:10:11.931	2:02.208	1:20.720	41.488
6	14:12:15.805	2:03.874	1:21.863	42.011
7	14:14:17.928	2:02.123	1:20.485	41.638
8	14:16:19.673	2:01.745	1:20.074	41.671
9	14:18:20.340	2:00.667	1:19.330	41.337
10	14:20:21.190	2:00.850	1:19.914	40.936
11	14:22:20.989	<b>1:59.799</b>	1:18.869	40.930

(108) Kornel Nemeth

1	14:01:56.740			42.578
2	14:03:59.713	2:02.973	1:21.685	41.288
3	14:06:01.683	2:01.970	1:20.272	41.698
4	14:08:06.523	2:04.840	1:22.125	42.715
5	14:10:07.169	<b>2:00.646</b>	1:19.894	40.752
6	14:12:12.427	2:05.258	1:22.839	42.419

(198) Vytautas Bucas

1	14:01:57.581			42.678
2	14:04:02.282	2:04.701	1:23.595	41.106
3	14:06:04.130	2:01.848	1:20.699	41.149
4	14:08:05.715	<b>2:01.585</b>	1:20.377	41.208



# ADAC MX Masters Ried i.I.

# Lapchart

Klasse 1 Masters

HSV Ried 1,890 Km

1.Race

09.08.2015 13:55

Race (30:00 and 2 Laps) started at 13:59:45

Competitors	Laps																	
	1	2	3	4	5	6	7	8	9	10	11	12	13	14	15	16	17	18
Tim Gajser (24)	1	24	24	24	24	24	24	24	24	24	24	24	24	24	24	24	24	24
Pascal Rauchenecker (766)	2	766	766	766	766	766	766	766	259	259	259	259	259	259	259	259	259	259
Dennis Ullrich (149)	3	149	149	149	149	149	149	259	766	766	766	766	91	91	91	91	91	91
Jeremy Delince (926)	4	926	926	91	91	91	259	149	149	91	91	91	149	149	149	149	149	149
Angus Heidecke (156)	5	156	156	926	259	259	91	91	91	149	149	149	149	766	766	766	766	766
Jeremy Seewer (91)	6	91	91	259	926	926	926	926	926	926	926	156	2	2	2	2	2	2
Christian Brockel (71)	7	71	259	156	156	156	156	156	156	156	156	2	71	71	71	71	71	71
Glenn Coldenhoff (259)	8	259	71	71	71	71	2	2	2	2	2	2	71	156	156	156	156	727
Todd Waters (470)	9	470	61	2	2	2	71	71	71	71	71	71	926	926	727	727	727	470
Thomas Kjer Olsen (61)	10	61	2	61	61	61	61	61	61	61	61	727	727	727	926	470	470	156
Peter Irt (75)	11	75	75	909	909	909	727	727	727	727	134	134	470	470	470	134	134	134
Gregory Aranda (2)	12	2	134	75	727	727	134	134	134	134	470	470	134	134	134	926	521	521
Filip Neugebauer (134)	13	134	727	727	134	134	909	521	521	521	521	521	521	521	521	926	926	926
Boris Maillard (727)	14	727	909	134	521	470	521	470	470	470	61	61	61	61	249	249	249	249
Bence Szvoboda (521)	15	521	521	521	470	521	470	249	249	249	249	249	249	249	61	61	61	61
Lukas Neurauter (909)	16	909	470	470	249	249	249	909	5	5	5	5	5	5	5	5	5	5
Klemen Gercar (62)	17	62	249	249	75	75	75	5	909	62	62	62	997	997	997	997	997	997
Nikolaj Larsen (249)	18	249	62	62	62	62	5	75	62	909	997	997	62	62	62	62	62	62
Stefan Kjer Olsen (136)	19	136	5	5	5	5	62	62	997	997	136	136	66	66	66	66	66	66
Kevin Wouts (5)	20	5	136	136	136	136	136	136	75	136	66	66	136	136	136	136	64	64
Dominique Thury (64)	21	64	64	64	64	64	997	136	75	909	64	64	64	64	64	64	29	29
Vincent Seiler (349)	22	349	997	997	997	997	64	64	64	64	909	29	29	29	29	29	136	136
Nathan Watson (997)	23	997	349	349	66	66	66	66	66	66	75	75	75	75	75	75	167	167
Kornel Nemeth (108)	24	108	108	66	349	349	167	167	167	29	29	29	909	909	167	167	167	75
Vytautas Bucas (198)	25	198	66	108	167	167	349	29	29	167	167	167	167	167	909	909	909	909
Tim Koch (66)	26	66	161	161	198	108	29	349	349	349	349	349	349	349	349	349	349	349
Lars Reuther (161)	27	161	198	167	108	29	108	366	366	366	37	37	37	37	37	37	37	37
Jan Uhlig (44)	28	44	167	198	366	366	366	37	37	37	414	414	430	366	366	366	366	366
Alain Schafer (366)	29	366	366	366	29	414	37	414	414	414	366	430	366	44	44	44	44	44
Stuart Edmonds (167)	30	167	29	29	414	37	414	161	161	161	430	366	44	795	795	795	795	795
Valtteri Malin (430)	31	430	44	44	37	161	161	795	430	430	795	44	795	430	430	430	430	430
Erik Hugyecz (414)	32	414	414	414	161	198	795	430	795	795	44	795	193	193	193	193	193	193
Henry Jacobi (29)	33	29	193	193	795	795	430	44	44	44	193	193	48	48	48	48	48	48
Andreas Schmidinger (48)	34	48	48	37	430	430	44	193	193	193	48	48	191	191	191	191	191	191
Marcel Reuther (191)	35	191	37	795	44	44	193	48	48	48	161	161	327	327	327	327	327	327
Jaromir Romancik (193)	36	193	191	430	193	193	48	191	191	191	191	191	161					
Patrick Wimmer (327)	37	327	795	48	48	48	198	327	327	327	327	327						
Mark Szoke (795)	38	795	327	191	191	191	191											
Rudolf Weschta (37)	39	37	430	327	327	327	327											
-	40																	

Timekeeping Meik Wagner:

Clerk of the course Stephan Saring:

Jury President Olaf Noack:

Reg. Nr MX 32/15

www.mylaps.com

Licensed to: Motorsport Events



# ADAC MX Masters Ried i.I.

Klasse 1 Masters

HSV Ried 1,890 Km

2.Race

09.08.2015 16:35

Race (30:00 and 2 Laps) started at 16:39:45

Pos	No.	Name	FNM	Nat/Hometown	Trademark	Entrant / Team	Laps	Total Tm	Diff	Best Tm	In Lap	Points
1	24	Tim Gajser	AMZS	SLO/ MAKOLE	HONDA	HONDA GARIBOLDI	18	35:29.530		1:56.502	4	25
2	259	Glenn Coldenhoff	KNMV	NED/ CT Heesch	SUZUKI	Team Rockstar Energy Suzuki Eu	18	35:46.079	16.549	1:57.130	5	22
3	91	Jeremy Seewer	FMS	SUI/ Bülach	SUZUKI	Team Rockstar Energy Suzuki Eu	18	35:54.097	24.567	1:57.981	11	20
4	766	Pascal Rauchenecker	OeAMTC	AUT/ Eitzing	KTM	HSV Ried / COFAIN Racing KTM	18	36:05.377	35.847	1:57.914	10	18
5	149	Dennis Ullrich	DMSB	GER/ Wallerfangen	SUZUKI	Team Castrol Power1 Suzuki Mot	18	36:11.369	41.839	1:59.234	8	16
6	71	Christian Brockel	DMSB	GER/ Petershagen	KTM	KTM GST Berlin Racing	18	36:18.785	49.255	1:59.099	5	15
7	134	Filip Neugebauer	DMSB	CZE/ DIVAKY	KAWASAKI	Monster Energy Kawasaki Elf Tea	18	36:25.124	55.594	1:59.678	8	14
8	5	Kevin Wouts	DMSB	BEL/ HOBOKEN	KTM	FMX4EVER/ G.B.R Team	18	36:27.827	58.297	1:59.321	4	13
9	727	Boris Maillard	DMSB	FRA/ GIGNAC	KAWASAKI	Monster Energy Kawasaki Elf Tea	18	36:32.309	1:02.779	2:00.516	7	12
10	156	Angus Heidecke	DMSB	GER/ Delitzsch	KTM	KTM Sarholz Racing Team	18	36:34.460	1:04.930	2:00.427	8	11
11	2	Gregory Aranda	DMSB	FRA/ Kissing	KAWASAKI	Sturm Racing Team	18	36:46.468	1:16.938	1:59.411	5	10
12	521	Bence Szvoboda	MAMS	HUN/ Balatonbereny	KTM	Team HTS KTM	18	36:49.525	1:19.995	2:00.275	12	9
13	62	Klemen Gercar	AMZS	SLO/ Lukovica	HUSQVARNA	MotoSport Husqvarna	18	36:56.909	1:27.379	2:00.713	7	8
14	29	Henry Jacobi	DMSB	GER/ Bad Sulza	KTM	KTM Sarholz Racing Team	18	36:59.784	1:30.254	2:01.016	18	7
15	909	Lukas Neurauder	OeAMTC	AUT/ Sautens	KTM	COFAIN Racing KTM	18	37:13.034	1:43.504	2:01.172	2	6
16	66	Tim Koch	DMSB	GER/ Wormstedt	SUZUKI	stielergruppe.mx Johannes Bikes	18	37:18.133	1:48.603	2:02.603	9	5
17	61	Thomas Kjer Olsen	DMU	DEN/ Sønderborg	KTM	Bodo Schmidt Motorsport	18	37:23.924	1:54.394	2:01.760	5	4
18	37	Rudolf Weschta	ACCR	CZE/ Stribro	SUZUKI	-	18	37:27.786	1:58.256	2:01.860	10	3
19	136	Stefan Kjer Olsen	DMU	DEN/ Sønderborg	KAWASAKI	-	18	37:30.748	2:01.218	2:02.986	8	2
20	44	Jan Uhlig	DMSB	GER/ Lugau	KAWASAKI	-	17	35:31.239	1 Lap	2:03.479	5	1
21	430	Valtteri Malin	SML	FIN/ Porvoo	KTM	KTM Motorsport Finland	17	35:35.659	1 Lap	2:02.574	7	0
22	414	Erik Hugycsz	MAMS	HUN/ Szurdokpuszpóki	KTM	Team HTS KTM	17	35:47.450	1 Lap	2:02.853	8	0
23	167	Stuart Edmonds	MCUI	IRL/ Dublin	HONDA	KMP Honda Repsol Racing Team	17	35:49.154	1 Lap	2:03.592	5	0
24	795	Mark Szoke	MAMS	HUN/ Budapest	SUZUKI	-	17	35:49.755	1 Lap	2:04.048	9	0
25	366	Alain Schafer	FMS	SUI/Fribourg	KAWASAKI	HFfour-MX Raceland Team	17	35:52.331	1 Lap	2:03.932	11	0
26	161	Lars Reuther	DMSB	GER/ Pleidelsheim	KTM	Reuther Motocross	17	36:21.567	1 Lap	2:04.311	11	0
27	349	Vincent Seiler	FMS	SUI/Brot-Plamboz	KAWASAKI	HFfour-MX Raceland	17	36:23.432	1 Lap	2:04.265	8	0
28	997	Nathan Watson	ACU	GBR/ Nottingham	HUSQVARNA	RED BULL ICEONE HUSQVARNA	17	36:33.734	1 Lap	2:01.918	5	0
29	198	Vytautas Bucas	LMSF	LTU/ Siauliai	YAMAHA	TEAM Yamaha STC Racing	17	36:39.437	1 Lap	2:02.991	3	0
30	64	Dominique Thury	DMSB	GER/ Schneeberg	KAWASAKI	Monster Energy Kawasaki Elf Tea	17	36:42.054	1 Lap	2:03.469	2	0
31	191	Marcel Reuther	DMSB	GER/ Pleidelsheim	KTM	-	17	37:58.348	1 Lap	2:07.473	4	0
32	327	Patrick Wimmer	OeAMTC	AUT/Schiedelberg	KTM	Mx Greenergy willhaben.at	16	35:44.082	2 Laps	2:08.258	7	0

Not classified (75% = 14 Laps)

DNF	221	Sullivan Jaulin	DMSB	FRA/ St Quentin La Polen	SUZUKI	Team Castrol Power1 Suzuki Mot	13	26:59.262	DNF	2:00.533	5	0
DNF	48	Andreas Schmidinger	ÖAMTC	AUT/Waldneukirchen	HONDA	TEAM MIBAG SCHMIDINGER	12	27:44.636	DNF	2:08.769	7	0
DNF	470	Todd Waters	MA	AUS/Lommel	HUSQVARNA	RED BULL ICEONE HUSQVARNA	6	12:09.474	DNF	1:59.324	5	0
DNF	75	Peter Irt	AMZS	SLO/ Ljubljana-Polje	HUSQVARNA	Husqvarna Maurer Racing	6	12:33.626	DNF	2:02.173	4	0
DNF	249	Nikolaj Larsen	DMU	DEN/ Naestved	HUSQVARNA	Jimmy Joe Husqvarna	5	10:19.087	DNF	2:01.579	4	0
DNF	926	Jeremy Delince	FMB	BEL/ Beaufays	HONDA	KMP Honda Repsol Racing Team	4	8:12.421	DNF	2:00.201	4	0
DNF	265	Christoph Heinz	OeAMTC	AUT/kasten	HUSQVARNA	Team Damianik	4	9:07.172	DNF	2:11.237	4	0

## Announcements

Weather: sunny 30 degrees

These results are provisional until the conclusion of any judicial and technical matters

No. 766 winner hole shot

Margin of Victory	Ø km/h	Best Lap Tm	km/h	Best Lap by
16.549	57,511	1:56.502	58,402	24 - Tim Gajser

Official Timing [www.camp-company.de](http://www.camp-company.de) / [www.motorsport-events.se](http://www.motorsport-events.se)

Orbits

Timekeeping Meik Wagner:

Clerk of the course Stephan Saring:

[www.mylaps.com](http://www.mylaps.com)

Jury President Olaf Noack:


Reg. Nr MX 32/15

Licensed to: Motorsport Events

Printed: 09.08.2015 17:21:20

posted at:

h



# ADAC MX Masters Ried i.I.

Klasse 1 Masters

HSV Ried 1,890 Km

2.Race

09.08.2015 16:35

Race (30:00 and 2 Laps) started at 16:39:45

Lap	Time of Day	Lap Tm	S1 Tm	S2 Tm	Lap	Time of Day	Lap Tm	S1 Tm	S2 Tm
<b>(24) Tim Gajser</b>					5	16:49:45.164	<b>2:00.958</b>	1:19.644	41.314
1	16:41:39.982			39.622	6	16:51:44.284	<b>1:59.120</b>	1:18.828	40.292
2	16:43:37.150	<b>1:57.168</b>	1:17.228	39.940	7	16:53:40.030	<b>1:58.746</b>	1:18.356	40.390
3	16:45:33.723	<b>1:56.573</b>	<b>1:16.850</b>	39.723	8	16:55:42.373	<b>1:59.343</b>	1:18.935	40.408
4	16:47:30.225	<b>1:56.502</b>	1:17.042	39.460	9	16:57:40.377	<b>1:58.004</b>	1:18.250	<b>39.754</b>
5	16:49:27.072	<b>1:56.847</b>	1:17.633	39.214	10	16:59:38.291	<b>1:57.914</b>	<b>1:17.696</b>	40.218
6	16:51:24.215	<b>1:57.143</b>	1:17.586	39.557	11	17:01:37.673	<b>1:59.382</b>	1:18.926	40.456
7	16:53:21.083	<b>1:56.868</b>	1:17.714	<b>39.154</b>	12	17:03:37.366	<b>1:59.693</b>	1:19.152	40.541
8	16:55:19.325	<b>1:58.242</b>	1:18.496	39.746	13	17:05:39.015	<b>2:01.649</b>	1:21.321	40.328
9	16:57:16.661	<b>1:57.336</b>	1:17.129	40.207	14	17:07:39.482	<b>2:00.467</b>	1:19.767	40.700
10	16:59:14.579	<b>1:57.918</b>	1:18.285	39.633	15	17:09:39.638	<b>2:00.156</b>	1:19.560	40.596
11	17:01:13.691	<b>1:59.112</b>	1:18.585	40.527	16	17:11:41.434	<b>2:01.796</b>	1:20.494	41.302
12	17:03:12.066	<b>1:58.375</b>	1:18.312	40.063	17	17:13:43.910	<b>2:02.476</b>	1:20.607	41.869
13	17:05:10.953	<b>1:58.887</b>	1:18.670	40.217	18	17:15:50.599	<b>2:06.689</b>	1:23.104	43.585
14	17:07:10.086	<b>1:59.133</b>	1:18.662	40.471	<b>(149) Dennis Ullrich</b>				
15	17:09:09.624	<b>1:59.538</b>	1:19.002	40.536	1	16:41:47.126			41.802
16	17:11:09.849	<b>2:00.225</b>	1:19.168	41.057	2	16:43:47.797	<b>2:00.671</b>	1:19.549	41.122
17	17:13:10.855	<b>2:01.006</b>	1:20.069	40.937	3	16:45:47.138	<b>1:59.341</b>	1:18.790	40.551
18	17:15:14.752	<b>2:03.897</b>	1:22.374	41.523	4	16:47:46.935	<b>1:59.797</b>	1:19.085	40.712
<b>(259) Glenn Coldenhoff</b>					5	16:49:46.187	<b>1:59.252</b>	1:18.666	40.586
1	16:41:45.740			40.938	6	16:51:45.662	<b>1:59.475</b>	1:18.742	40.733
2	16:43:44.639	<b>1:58.899</b>	1:18.282	40.617	7	16:53:45.056	<b>1:59.394</b>	1:18.909	40.485
3	16:45:43.007	<b>1:58.368</b>	1:17.346	41.022	8	16:55:44.290	<b>1:59.234</b>	1:18.852	<b>40.382</b>
4	16:47:40.526	<b>1:57.519</b>	1:17.298	40.221	9	16:57:43.672	<b>1:59.382</b>	1:18.941	40.441
5	16:49:37.656	<b>1:57.130</b>	<b>1:16.975</b>	40.155	10	16:59:43.077	<b>1:59.405</b>	1:18.835	40.570
6	16:51:35.936	<b>1:58.280</b>	1:17.970	40.310	11	17:01:43.453	<b>2:00.376</b>	<b>1:18.464</b>	41.912
7	16:53:33.442	<b>1:57.506</b>	1:17.569	39.937	12	17:03:43.549	<b>2:00.096</b>	1:19.341	40.755
8	16:55:30.916	<b>1:57.474</b>	1:17.820	<b>39.654</b>	13	17:05:45.112	<b>2:01.563</b>	1:20.811	40.752
9	16:57:29.075	<b>1:58.159</b>	1:18.134	40.025	14	17:07:44.726	<b>1:59.614</b>	1:19.049	40.565
10	16:59:27.609	<b>1:58.534</b>	1:17.880	40.654	15	17:09:45.090	<b>2:00.364</b>	1:19.540	40.824
11	17:01:26.664	<b>1:59.055</b>	1:18.625	40.430	16	17:11:47.999	<b>2:02.909</b>	1:20.789	42.120
12	17:03:25.081	<b>1:58.417</b>	1:18.374	40.043	17	17:13:50.566	<b>2:02.567</b>	1:20.979	41.588
13	17:05:23.092	<b>1:58.011</b>	1:17.779	40.232	18	17:15:56.591	<b>2:06.025</b>	1:23.327	42.698
14	17:07:21.348	<b>1:58.256</b>	1:18.056	40.200	<b>(71) Christian Brockel</b>				
15	17:09:20.566	<b>1:59.218</b>	1:18.071	41.147	1	16:41:47.846			42.170
16	17:11:23.145	<b>2:02.579</b>	1:20.569	42.010	2	16:43:48.890	<b>2:01.044</b>	1:19.953	41.091
17	17:13:26.535	<b>2:03.390</b>	1:21.093	42.297	3	16:45:48.410	<b>1:59.520</b>	1:18.832	40.688
18	17:15:31.301	<b>2:04.766</b>	1:21.654	43.112	4	16:47:48.067	<b>1:59.657</b>	1:19.058	40.599
<b>(91) Jeremy Seewer</b>					5	16:49:47.166	<b>1:59.099</b>	<b>1:18.402</b>	40.697
1	16:41:44.649			41.101	6	16:51:46.691	<b>1:59.525</b>	1:18.815	40.710
2	16:43:46.460	<b>2:01.811</b>	1:20.745	41.066	7	16:53:46.869	<b>2:00.178</b>	1:19.121	41.057
3	16:45:45.347	<b>1:58.887</b>	1:18.887	40.000	8	16:55:46.393	<b>1:59.524</b>	1:18.894	40.630
4	16:47:45.215	<b>1:59.868</b>	1:19.228	40.640	9	16:57:46.557	<b>2:00.164</b>	1:19.717	<b>40.447</b>
5	16:49:44.169	<b>1:58.954</b>	1:18.474	40.480	10	16:59:46.754	<b>2:00.197</b>	1:19.313	40.884
6	16:51:43.008	<b>1:58.839</b>	1:18.732	40.107	11	17:01:47.495	<b>2:00.741</b>	1:19.354	41.387
7	16:53:41.198	<b>1:58.190</b>	1:18.254	39.936	12	17:03:48.210	<b>2:00.715</b>	1:19.902	40.813
8	16:55:40.253	<b>1:59.055</b>	1:18.267	40.788	13	17:05:49.518	<b>2:01.308</b>	1:19.872	41.436
9	16:57:38.574	<b>1:58.321</b>	1:18.538	39.783	14	17:07:49.669	<b>2:00.151</b>	1:19.444	40.707
10	16:59:36.792	<b>1:58.218</b>	1:18.448	<b>39.770</b>	15	17:09:52.428	<b>2:02.759</b>	1:20.870	41.889
11	17:01:34.773	<b>1:57.981</b>	<b>1:17.761</b>	40.220	16	17:11:57.426	<b>2:04.998</b>	1:23.521	41.477
12	17:03:33.237	<b>1:58.464</b>	1:18.302	40.162	17	17:13:59.782	<b>2:02.356</b>	1:20.229	42.127
13	17:05:33.685	<b>2:00.448</b>	1:19.006	41.442	18	17:16:04.007	<b>2:04.225</b>	1:21.612	42.613
14	17:07:33.894	<b>2:00.209</b>	1:19.603	40.606	<b>(134) Filip Neugebauer</b>				
15	17:09:33.936	<b>2:00.042</b>	1:18.945	41.097	1	16:41:52.130			42.584
16	17:11:34.100	<b>2:00.164</b>	1:19.550	40.614	2	16:43:56.055	<b>2:03.925</b>	1:22.156	41.769
17	17:13:35.939	<b>2:01.839</b>	1:20.586	41.253	3	16:45:58.097	<b>2:02.042</b>	1:20.793	41.249
18	17:15:39.319	<b>2:03.380</b>	1:21.465	41.915	4	16:47:58.311	<b>2:00.214</b>	1:19.296	40.918
<b>(766) Pascal Rauchenecker</b>					5	16:49:58.506	<b>2:00.195</b>	1:19.526	40.669
1	16:41:43.650			41.236	6	16:51:59.811	<b>2:01.305</b>	1:19.864	41.441
2	16:43:43.452	<b>1:59.802</b>	1:19.140	40.662	7	16:54:01.112	<b>2:01.301</b>	1:19.962	41.339
3	16:45:43.922	<b>2:00.470</b>	1:17.850	42.620	8	16:56:00.790	<b>1:59.678</b>	<b>1:18.727</b>	40.951
4	16:47:44.206	<b>2:00.284</b>	1:19.580	40.704	9	16:58:00.621	<b>1:59.831</b>	1:19.226	40.605
					10	17:00:01.123	<b>2:00.502</b>	1:19.455	41.047





# ADAC MX Masters Ried i.I.

Klasse 1 Masters

HSV Ried 1,890 Km

2.Race

09.08.2015 16:35

Race (30:00 and 2 Laps) started at 16:39:45

Lap	Time of Day	Lap Tm	S1 Tm	S2 Tm	Lap	Time of Day	Lap Tm	S1 Tm	S2 Tm
11	17:02:02.313	<b>2:01.190</b>	1:19.583	41.607	17	17:14:16.029	<b>2:01.342</b>	1:20.118	41.224
12	17:04:04.448	<b>2:02.135</b>	1:20.903	41.232	18	17:16:19.682	<b>2:03.653</b>	1:21.561	42.092
13	17:06:06.186	<b>2:01.738</b>	1:20.451	41.287	<b>(2) Gregory Aranda</b>				
14	17:08:06.634	<b>2:00.448</b>	1:19.273	41.175	1	16:41:53.053			43.078
15	17:10:07.287	<b>2:00.653</b>	1:20.087	<b>40.566</b>	2	16:43:54.666	<b>2:01.613</b>	1:20.132	41.481
16	17:12:07.582	<b>2:00.295</b>	1:19.436	40.859	3	16:45:55.841	<b>2:01.175</b>	1:19.661	41.514
17	17:14:08.153	<b>2:00.571</b>	1:19.231	41.340	4	16:47:56.360	<b>2:00.519</b>	1:19.512	41.007
18	17:16:10.346	<b>2:02.193</b>	1:20.164	42.029	5	16:49:55.771	<b>1:59.411</b>	<b>1:18.773</b>	40.638
<b>(5) Kevin Wouts</b>					6	16:51:55.506	<b>1:59.735</b>	1:19.171	40.564
1	16:41:48.574			42.091	7	16:53:56.349	<b>2:00.843</b>	1:19.659	41.184
2	16:43:50.272	<b>2:01.698</b>	1:20.426	41.272	8	16:55:59.740	<b>2:03.391</b>	1:20.633	42.758
3	16:45:50.170	<b>1:59.898</b>	1:19.039	40.859	9	16:58:03.031	<b>2:03.291</b>	1:22.117	41.174
4	16:47:49.491	<b>1:59.321</b>	1:18.712	<b>40.609</b>	10	17:00:04.175	<b>2:01.144</b>	1:20.422	40.722
5	16:49:48.886	<b>1:59.395</b>	1:18.347	41.048	11	17:02:05.203	<b>2:01.028</b>	1:20.305	40.723
6	16:51:48.771	<b>1:59.885</b>	1:18.517	41.368	12	17:04:06.654	<b>2:01.451</b>	1:20.682	40.769
7	16:53:49.899	<b>2:01.128</b>	1:19.336	41.792	13	17:06:08.067	<b>2:01.413</b>	1:20.959	<b>40.454</b>
8	16:55:49.930	<b>2:00.031</b>	1:18.769	41.262	14	17:08:09.878	<b>2:01.811</b>	1:20.959	40.852
9	16:57:50.882	<b>2:00.952</b>	1:19.091	41.861	15	17:10:12.482	<b>2:02.604</b>	1:21.306	41.298
10	16:59:52.126	<b>2:01.244</b>	1:19.378	41.866	16	17:12:18.656	<b>2:06.174</b>	1:24.034	42.140
11	17:01:53.735	<b>2:01.609</b>	1:19.873	41.736	17	17:14:23.549	<b>2:04.893</b>	1:22.266	42.627
12	17:03:55.150	<b>2:01.415</b>	1:19.277	42.138	18	17:16:31.690	<b>2:08.141</b>	1:23.989	44.152
13	17:05:56.842	<b>2:01.692</b>	1:19.808	41.884	<b>(521) Bence Szvoboda</b>				
14	17:08:00.402	<b>2:03.560</b>	1:21.064	42.496	1	16:41:57.199			43.961
15	17:10:03.053	<b>2:02.651</b>	1:20.702	41.949	2	16:44:00.735	<b>2:03.536</b>	1:21.031	42.505
16	17:12:06.495	<b>2:03.442</b>	1:21.121	42.321	3	16:46:04.426	<b>2:03.691</b>	1:21.359	42.332
17	17:14:09.581	<b>2:03.086</b>	1:21.354	41.732	4	16:48:06.301	<b>2:01.875</b>	1:20.056	41.819
18	17:16:13.049	<b>2:03.468</b>	1:21.340	42.128	5	16:50:09.416	<b>2:03.115</b>	1:21.538	41.577
<b>(727) Boris Maillard</b>					6	16:52:10.950	<b>2:01.534</b>	1:20.054	41.480
1	16:41:49.102			42.330	7	16:54:11.504	<b>2:00.554</b>	1:19.856	<b>40.698</b>
2	16:43:51.732	<b>2:02.630</b>	1:21.595	41.035	8	16:56:12.773	<b>2:01.269</b>	1:19.003	42.266
3	16:45:52.383	<b>2:00.651</b>	1:19.742	40.909	9	16:58:13.300	<b>2:00.527</b>	1:19.331	41.196
4	16:47:53.682	<b>2:01.299</b>	1:20.649	<b>40.650</b>	10	17:00:14.049	<b>2:00.749</b>	1:19.302	41.447
5	16:49:55.541	<b>2:01.859</b>	1:20.855	41.004	11	17:02:15.861	<b>2:01.812</b>	1:19.327	42.485
6	16:51:57.094	<b>2:01.553</b>	1:20.873	40.680	12	17:04:16.136	<b>2:00.275</b>	<b>1:18.578</b>	41.697
7	16:53:57.610	<b>2:00.516</b>	1:19.817	40.699	13	17:06:18.610	<b>2:02.474</b>	1:19.684	42.790
8	16:55:58.308	<b>2:00.698</b>	1:19.744	40.954	14	17:08:19.909	<b>2:01.299</b>	1:19.736	41.563
9	16:57:59.529	<b>2:01.221</b>	1:19.882	41.339	15	17:10:21.035	<b>2:01.126</b>	1:19.638	41.488
10	17:00:00.221	<b>2:00.692</b>	1:19.587	41.105	16	17:12:22.943	<b>2:01.908</b>	1:20.022	41.886
11	17:02:03.337	<b>2:03.116</b>	1:21.425	41.691	17	17:14:27.674	<b>2:04.731</b>	1:21.830	42.901
12	17:04:05.751	<b>2:02.414</b>	1:20.867	41.547	18	17:16:34.747	<b>2:07.073</b>	1:23.645	43.428
13	17:06:07.627	<b>2:01.876</b>	1:20.665	41.211	<b>(62) Klemen Gercar</b>				
14	17:08:08.570	<b>2:00.943</b>	<b>1:19.508</b>	41.435	1	16:41:53.710			43.012
15	17:10:09.644	<b>2:01.074</b>	1:20.036	41.038	2	16:43:57.274	<b>2:03.564</b>	1:21.393	42.171
16	17:12:10.744	<b>2:01.100</b>	1:20.236	40.864	3	16:45:59.705	<b>2:02.431</b>	1:20.935	41.496
17	17:14:12.708	<b>2:01.964</b>	1:20.156	41.808	4	16:48:00.489	<b>2:00.784</b>	1:19.421	41.363
18	17:16:17.531	<b>2:04.823</b>	1:22.084	42.739	5	16:50:01.825	<b>2:01.336</b>	1:19.627	41.709
<b>(156) Angus Heidecke</b>					6	16:52:02.583	<b>2:00.758</b>	<b>1:18.809</b>	41.949
1	16:41:54.456			42.656	7	16:54:03.296	<b>2:00.713</b>	1:19.488	41.225
2	16:43:57.805	<b>2:03.349</b>	1:21.679	41.670	8	16:56:05.596	<b>2:02.300</b>	1:19.703	42.597
3	16:46:00.305	<b>2:02.500</b>	1:21.256	41.244	9	16:58:07.829	<b>2:02.233</b>	1:20.493	41.740
4	16:48:01.116	<b>2:00.811</b>	1:19.779	41.032	10	17:00:10.276	<b>2:02.447</b>	1:19.959	42.488
5	16:50:02.145	<b>2:01.029</b>	1:20.312	40.717	11	17:02:12.035	<b>2:01.759</b>	1:20.573	<b>41.186</b>
6	16:52:03.159	<b>2:01.014</b>	1:20.202	40.812	12	17:04:14.663	<b>2:02.628</b>	1:20.645	41.983
7	16:54:03.689	<b>2:00.530</b>	<b>1:19.716</b>	40.814	13	17:06:17.107	<b>2:02.444</b>	1:20.212	42.232
8	16:56:04.116	<b>2:00.427</b>	1:19.941	40.486	14	17:08:22.575	<b>2:05.468</b>	1:23.698	41.770
9	16:58:05.035	<b>2:00.919</b>	1:19.899	41.020	15	17:10:26.939	<b>2:04.364</b>	1:22.131	42.233
10	17:00:06.449	<b>2:01.414</b>	1:20.133	41.281	16	17:12:31.470	<b>2:04.531</b>	1:21.923	42.608
11	17:02:07.643	<b>2:01.194</b>	1:20.155	41.039	17	17:14:35.640	<b>2:04.170</b>	1:21.566	42.604
12	17:04:09.514	<b>2:01.871</b>	1:20.797	41.074	18	17:16:42.131	<b>2:06.491</b>	1:22.896	43.595
13	17:06:11.203	<b>2:01.689</b>	1:20.680	41.009	<b>(29) Henry Jacobi</b>				
14	17:08:11.782	<b>2:00.579</b>	1:20.115	<b>40.464</b>	1	16:41:55.036			43.778
15	17:10:13.067	<b>2:01.285</b>	1:19.962	41.323	2	16:43:59.610	<b>2:04.574</b>	1:22.249	42.325
16	17:12:14.687	<b>2:01.620</b>	1:20.440	41.180					



# ADAC MX Masters Ried i.I.

Klasse 1 Masters

HSV Ried 1,890 Km

2.Race

09.08.2015 16:35

Race (30:00 and 2 Laps) started at 16:39:45

Lap	Time of Day	Lap Tm	S1 Tm	S2 Tm	Lap	Time of Day	Lap Tm	S1 Tm	S2 Tm
3	16:46:03.497	<b>2:03.887</b>	1:21.877	42.010	9	16:58:19.237	<b>2:02.536</b>	1:20.993	41.543
4	16:48:05.588	<b>2:02.091</b>	1:20.742	41.349	10	17:00:21.761	<b>2:02.524</b>	<b>1:20.400</b>	42.124
5	16:50:08.528	<b>2:02.940</b>	1:21.227	41.713	11	17:02:26.983	<b>2:05.222</b>	1:22.112	43.110
6	16:52:11.806	<b>2:03.278</b>	1:21.734	41.544	12	17:04:32.521	<b>2:05.538</b>	1:23.234	42.304
7	16:54:14.395	<b>2:02.589</b>	1:20.846	41.743	13	17:06:36.309	<b>2:03.788</b>	1:22.029	41.759
8	16:56:17.425	<b>2:03.030</b>	1:21.076	41.954	14	17:08:42.474	<b>2:06.165</b>	1:22.702	43.463
9	16:58:19.946	<b>2:02.521</b>	1:21.584	40.937	15	17:10:49.602	<b>2:07.128</b>	1:24.512	42.616
10	17:00:23.586	<b>2:03.640</b>	1:20.962	42.678	16	17:12:55.556	<b>2:05.954</b>	1:23.080	42.874
11	17:02:26.245	<b>2:02.659</b>	1:21.341	41.318	17	17:15:01.816	<b>2:06.260</b>	1:24.080	42.180
12	17:04:27.925	<b>2:01.680</b>	1:20.516	41.164	18	17:17:09.146	<b>2:07.330</b>	1:23.926	43.404
13	17:06:29.509	<b>2:01.584</b>	1:20.471	41.113	<b>(37) Rudolf Weschta</b>				
14	17:08:31.019	<b>2:01.510</b>	1:20.633	40.877	1	16:41:58.327			44.301
15	17:10:33.786	<b>2:02.767</b>	1:20.912	41.855	2	16:44:02.771	<b>2:04.444</b>	1:22.126	42.318
16	17:12:38.954	<b>2:05.168</b>	1:22.583	42.585	3	16:46:05.917	<b>2:03.146</b>	1:21.490	41.656
17	17:14:43.990	<b>2:05.036</b>	1:22.505	42.531	4	16:48:07.862	<b>2:01.945</b>	1:20.240	41.705
18	17:16:45.006	<b>2:01.016</b>	<b>1:20.288</b>	<b>40.728</b>	5	16:50:10.371	<b>2:02.509</b>	1:20.685	41.824
<b>(909) Lukas Neurauter</b>					6	16:52:13.639	<b>2:03.268</b>	1:21.379	41.889
1	16:41:49.796			42.278	7	16:54:15.754	<b>2:02.115</b>	1:20.512	<b>41.603</b>
2	16:43:50.968	<b>2:01.172</b>	1:20.442	<b>40.730</b>	8	16:56:30.464	<b>2:14.710</b>	1:21.138	53.572
3	16:45:52.967	<b>2:01.999</b>	1:20.337	41.662	9	16:58:34.353	<b>2:03.889</b>	1:21.994	41.895
4	16:47:55.112	<b>2:02.145</b>	1:20.471	41.674	10	17:00:36.213	<b>2:01.860</b>	<b>1:19.919</b>	41.941
5	16:49:57.637	<b>2:02.525</b>	1:21.169	41.356	11	17:02:38.832	<b>2:02.619</b>	1:20.423	42.196
6	16:51:59.125	<b>2:01.488</b>	1:20.356	41.132	12	17:04:42.687	<b>2:03.855</b>	1:21.727	42.128
7	16:54:00.398	<b>2:01.273</b>	<b>1:20.256</b>	41.017	13	17:06:47.222	<b>2:04.535</b>	1:21.985	42.550
8	16:56:02.273	<b>2:01.875</b>	1:20.836	41.039	14	17:08:52.437	<b>2:05.215</b>	1:22.523	42.692
9	16:58:04.765	<b>2:02.492</b>	1:20.698	41.794	15	17:10:57.607	<b>2:05.170</b>	1:23.323	41.847
10	17:00:09.737	<b>2:04.972</b>	1:22.377	42.595	16	17:13:02.129	<b>2:04.522</b>	1:21.965	42.557
11	17:02:15.306	<b>2:05.569</b>	1:23.069	42.500	17	17:15:06.735	<b>2:04.606</b>	1:21.832	42.774
12	17:04:20.095	<b>2:04.789</b>	1:23.162	41.627	18	17:17:13.008	<b>2:06.273</b>	1:23.182	43.091
13	17:06:23.403	<b>2:03.308</b>	1:21.545	41.763	<b>(136) Stefan Kjer Olsen</b>				
14	17:08:27.052	<b>2:03.649</b>	1:21.640	42.009	1	16:41:56.273			43.702
15	17:10:33.295	<b>2:06.243</b>	1:23.530	42.713	2	16:44:01.849	<b>2:05.576</b>	1:23.666	41.910
16	17:12:41.499	<b>2:08.204</b>	1:25.333	42.871	3	16:46:06.256	<b>2:04.407</b>	1:21.960	42.447
17	17:14:48.256	<b>2:06.757</b>	1:23.697	43.060	4	16:48:09.410	<b>2:03.154</b>	1:21.607	41.547
18	17:16:58.256	<b>2:10.000</b>	1:25.194	44.806	5	16:50:13.273	<b>2:03.863</b>	1:22.097	41.766
<b>(66) Tim Koch</b>					6	16:52:17.065	<b>2:03.792</b>	1:21.953	41.839
1	16:42:01.153			44.748	7	16:54:22.376	<b>2:05.311</b>	1:22.754	42.557
2	16:44:05.684	<b>2:04.531</b>	1:22.859	41.672	8	16:56:25.362	<b>2:02.986</b>	1:21.482	<b>41.504</b>
3	16:46:09.016	<b>2:03.332</b>	1:22.342	<b>40.990</b>	9	16:58:28.748	<b>2:03.386</b>	1:21.855	41.531
4	16:48:11.761	<b>2:02.745</b>	1:21.160	41.585	10	17:00:31.935	<b>2:03.187</b>	<b>1:21.276</b>	41.911
5	16:50:14.738	<b>2:02.977</b>	1:21.551	41.426	11	17:02:36.004	<b>2:04.069</b>	1:21.456	42.613
6	16:52:17.930	<b>2:03.192</b>	1:21.636	41.556	12	17:04:41.497	<b>2:05.493</b>	1:22.788	42.705
7	16:54:20.678	<b>2:02.748</b>	1:21.167	41.581	13	17:06:48.296	<b>2:06.799</b>	1:22.798	44.001
8	16:56:23.756	<b>2:03.078</b>	1:21.397	41.681	14	17:08:54.148	<b>2:05.852</b>	1:23.602	42.250
9	16:58:26.359	<b>2:02.603</b>	1:21.317	41.286	15	17:10:58.500	<b>2:04.352</b>	1:22.186	42.166
10	17:00:29.034	<b>2:02.675</b>	1:21.158	41.517	16	17:13:03.591	<b>2:05.091</b>	1:22.764	42.327
11	17:02:31.708	<b>2:02.674</b>	<b>1:21.085</b>	41.589	17	17:15:08.623	<b>2:05.032</b>	1:22.571	42.461
12	17:04:34.720	<b>2:03.012</b>	1:21.794	41.218	18	17:17:15.970	<b>2:07.347</b>	1:23.354	43.993
13	17:06:37.714	<b>2:02.994</b>	1:21.503	41.491	<b>(44) Jan Uhlig</b>				
14	17:08:41.380	<b>2:03.666</b>	1:21.370	42.296	1	16:42:02.477			45.547
15	17:10:45.325	<b>2:03.945</b>	1:22.063	41.882	2	16:44:07.834	<b>2:05.357</b>	1:22.664	42.693
16	17:12:50.226	<b>2:04.901</b>	1:22.934	41.967	3	16:46:11.572	<b>2:03.738</b>	1:22.170	41.568
17	17:14:54.908	<b>2:04.682</b>	1:22.910	41.772	4	16:48:15.252	<b>2:03.680</b>	<b>1:21.552</b>	42.128
18	17:17:03.355	<b>2:08.447</b>	1:24.394	44.053	5	16:50:18.731	<b>2:03.479</b>	1:22.081	<b>41.398</b>
<b>(61) Thomas Kjer Olsen</b>					6	16:52:22.516	<b>2:03.785</b>	1:21.872	41.913
1	16:41:55.372			43.590	7	16:54:27.494	<b>2:04.978</b>	1:22.943	42.035
2	16:43:59.869	<b>2:04.497</b>	1:21.792	42.705	8	16:56:32.715	<b>2:05.221</b>	1:22.924	42.297
3	16:46:02.454	<b>2:02.585</b>	1:20.862	41.723	9	16:58:36.688	<b>2:03.973</b>	1:21.766	42.207
4	16:48:04.511	<b>2:02.057</b>	1:20.701	41.356	10	17:00:41.489	<b>2:04.801</b>	1:22.836	41.965
5	16:50:06.271	<b>2:01.760</b>	1:20.705	<b>41.055</b>	11	17:02:45.193	<b>2:03.704</b>	1:21.749	41.955
6	16:52:10.091	<b>2:03.820</b>	1:21.595	42.225	12	17:04:49.870	<b>2:04.677</b>	1:22.238	42.439
7	16:54:13.078	<b>2:02.987</b>	1:21.337	41.650	13	17:06:54.853	<b>2:04.983</b>	1:22.341	42.642
8	16:56:16.701	<b>2:03.623</b>	1:21.826	41.797	14	17:08:58.739	<b>2:03.886</b>	1:21.783	42.103



# ADAC MX Masters Ried i.I.

Klasse 1 Masters

HSV Ried 1,890 Km

2.Race

09.08.2015 16:35

Race (30:00 and 2 Laps) started at 16:39:45

Lap	Time of Day	Lap Tm	S1 Tm	S2 Tm	Lap	Time of Day	Lap Tm	S1 Tm	S2 Tm
15	17:11:03.465	<b>2:04.726</b>	1:21.666	43.060	5	16:50:28.455	<b>2:08.273</b>	1:25.509	42.764
16	17:13:07.675	<b>2:04.210</b>	1:22.274	41.936	6	16:52:35.088	<b>2:06.633</b>	1:24.502	42.131
17	17:15:16.461	<b>2:08.786</b>	1:23.547	45.239	7	16:54:39.965	<b>2:04.877</b>	1:22.597	42.280
<b>(430) Valteri Malin</b>					8	16:56:46.029	<b>2:06.064</b>	1:23.405	42.659
1	16:42:10.045			42.082	9	16:58:50.077	<b>2:04.048</b>	<b>1:21.432</b>	42.616
2	16:44:14.650	<b>2:04.605</b>	1:22.466	42.139	10	17:00:55.074	<b>2:04.997</b>	1:22.194	42.803
3	16:46:18.983	<b>2:04.333</b>	1:23.118	41.215	11	17:03:00.096	<b>2:05.022</b>	1:22.607	42.415
4	16:48:23.709	<b>2:04.726</b>	1:23.022	41.704	12	17:05:04.713	<b>2:04.617</b>	1:22.289	42.328
5	16:50:26.474	<b>2:02.765</b>	1:21.275	41.490	13	17:07:11.627	<b>2:06.914</b>	1:22.999	43.915
6	16:52:30.708	<b>2:04.234</b>	1:22.874	41.360	14	17:09:16.555	<b>2:04.928</b>	1:22.871	<b>42.057</b>
7	16:54:33.282	<b>2:02.574</b>	1:21.608	<b>40.966</b>	15	17:11:24.374	<b>2:07.819</b>	1:22.826	44.993
8	16:56:37.478	<b>2:04.196</b>	1:21.843	42.353	16	17:13:30.126	<b>2:05.752</b>	1:23.530	42.222
9	16:58:40.435	<b>2:02.957</b>	<b>1:20.866</b>	42.091	17	17:15:34.977	<b>2:04.851</b>	1:22.581	42.270
10	17:00:44.312	<b>2:03.877</b>	1:22.440	41.437	<b>(366) Alain Schafer</b>				
11	17:02:50.000	<b>2:05.688</b>	1:22.777	42.911	1	16:42:03.162			45.085
12	17:04:53.988	<b>2:03.988</b>	1:22.122	41.866	2	16:44:10.300	<b>2:07.138</b>	1:24.301	42.837
13	17:06:57.739	<b>2:03.751</b>	1:21.690	42.061	3	16:46:14.996	<b>2:04.696</b>	1:22.408	42.288
14	17:09:01.500	<b>2:03.761</b>	1:22.223	41.538	4	16:48:20.616	<b>2:05.620</b>	1:22.968	42.652
15	17:11:05.447	<b>2:03.947</b>	1:22.117	41.830	5	16:50:26.101	<b>2:05.485</b>	1:23.244	42.241
16	17:13:12.577	<b>2:07.130</b>	1:23.395	43.735	6	16:52:32.684	<b>2:06.583</b>	1:24.109	42.474
17	17:15:20.881	<b>2:08.304</b>	1:25.019	43.285	7	16:54:39.269	<b>2:06.585</b>	1:24.109	42.476
<b>(414) Erik Hügycz</b>					8	16:56:44.727	<b>2:05.458</b>	1:23.582	<b>41.876</b>
1	16:42:13.375			43.608	9	16:58:48.994	<b>2:04.267</b>	1:21.623	42.644
2	16:44:19.830	<b>2:06.455</b>	1:24.029	42.426	10	17:00:54.256	<b>2:05.262</b>	1:22.732	42.530
3	16:46:23.236	<b>2:03.406</b>	1:21.087	42.319	11	17:02:58.188	<b>2:03.932</b>	<b>1:21.243</b>	42.689
4	16:48:27.528	<b>2:04.292</b>	1:21.696	42.596	12	17:05:04.154	<b>2:05.966</b>	1:22.712	43.254
5	16:50:32.662	<b>2:05.134</b>	1:22.966	42.168	13	17:07:13.009	<b>2:08.855</b>	1:24.824	44.031
6	16:52:36.705	<b>2:04.043</b>	1:22.023	42.020	14	17:09:18.631	<b>2:05.622</b>	1:22.839	42.783
7	16:54:40.496	<b>2:03.791</b>	1:22.085	41.706	15	17:11:26.300	<b>2:07.669</b>	1:24.978	42.691
8	16:56:43.349	<b>2:02.853</b>	1:21.154	<b>41.699</b>	16	17:13:31.681	<b>2:05.381</b>	1:23.029	42.352
9	16:58:46.756	<b>2:03.407</b>	1:21.256	42.151	17	17:15:37.553	<b>2:05.872</b>	1:22.804	43.068
10	17:00:52.034	<b>2:05.278</b>	1:22.650	42.628	<b>(161) Lars Reuther</b>				
11	17:02:56.275	<b>2:04.241</b>	1:21.936	42.305	1	16:42:03.364			45.645
12	17:05:00.160	<b>2:03.885</b>	1:21.887	41.998	2	16:44:12.935	<b>2:09.571</b>	1:26.758	42.813
13	17:07:03.821	<b>2:03.661</b>	1:21.752	41.909	3	16:46:17.953	<b>2:05.018</b>	1:23.053	41.965
14	17:09:07.299	<b>2:03.478</b>	<b>1:21.076</b>	42.402	4	16:48:24.553	<b>2:06.600</b>	1:23.518	43.082
15	17:11:14.063	<b>2:06.764</b>	1:23.419	43.345	5	16:50:32.623	<b>2:08.070</b>	1:25.602	42.468
16	17:13:21.428	<b>2:07.365</b>	1:23.905	43.460	6	16:52:41.405	<b>2:08.782</b>	1:26.310	42.472
17	17:15:32.672	<b>2:11.244</b>	1:27.506	43.738	7	16:54:48.051	<b>2:06.646</b>	1:24.134	42.512
<b>(167) Stuart Edmonds</b>					8	16:56:56.139	<b>2:08.088</b>	1:24.610	43.478
1	16:42:06.440			53.597	9	16:59:06.282	<b>2:10.143</b>	1:25.733	44.410
2	16:44:11.675	<b>2:05.235</b>	1:22.573	42.662	10	17:01:15.020	<b>2:08.738</b>	1:25.183	43.555
3	16:46:16.269	<b>2:04.594</b>	1:22.643	41.951	11	17:03:19.331	<b>2:04.311</b>	1:22.247	42.064
4	16:48:20.971	<b>2:04.702</b>	1:22.697	42.005	12	17:05:28.104	<b>2:08.773</b>	1:26.623	42.150
5	16:50:24.563	<b>2:03.592</b>	<b>1:21.783</b>	41.809	13	17:07:37.521	<b>2:09.417</b>	1:27.504	41.913
6	16:52:30.125	<b>2:05.562</b>	1:23.608	41.954	14	17:09:48.747	<b>2:11.226</b>	1:29.563	<b>41.663</b>
7	16:54:36.156	<b>2:06.031</b>	1:24.226	41.805	15	17:11:53.205	<b>2:04.458</b>	<b>1:21.942</b>	42.516
8	16:56:40.692	<b>2:04.536</b>	1:22.678	41.858	16	17:13:59.082	<b>2:05.877</b>	1:23.164	42.713
9	16:58:44.645	<b>2:03.953</b>	1:21.897	42.056	17	17:16:06.789	<b>2:07.707</b>	1:24.691	43.016
10	17:00:49.193	<b>2:04.548</b>	1:22.465	42.083	<b>(349) Vincent Seiler</b>				
11	17:02:53.266	<b>2:04.073</b>	1:22.023	42.050	1	16:42:01.185			46.057
12	17:04:58.382	<b>2:05.116</b>	1:23.336	<b>41.780</b>	2	16:44:08.634	<b>2:07.449</b>	1:25.165	42.284
13	17:07:03.007	<b>2:04.625</b>	1:22.698	41.927	3	16:46:13.260	<b>2:04.626</b>	1:22.693	41.933
14	17:09:12.253	<b>2:09.246</b>	1:24.075	45.171	4	16:48:19.373	<b>2:06.113</b>	1:23.040	43.073
15	17:11:19.710	<b>2:07.457</b>	1:24.296	43.161	5	16:50:24.168	<b>2:04.795</b>	1:22.912	<b>41.883</b>
16	17:13:28.626	<b>2:08.916</b>	1:26.510	42.406	6	16:52:31.875	<b>2:07.707</b>	1:24.660	43.047
17	17:15:34.376	<b>2:05.750</b>	1:23.411	42.339	7	16:54:38.527	<b>2:06.652</b>	1:24.487	42.165
<b>(795) Mark Szoke</b>					8	16:56:42.792	<b>2:04.265</b>	1:22.250	42.015
1	16:42:02.009			45.931	9	16:58:59.898	<b>2:17.106</b>	<b>1:22.144</b>	54.962
2	16:44:09.562	<b>2:07.553</b>	1:24.822	42.731	10	17:01:06.489	<b>2:06.591</b>	1:23.588	43.003
3	16:46:14.694	<b>2:05.132</b>	1:22.312	42.820	11	17:03:16.100	<b>2:09.611</b>	1:26.134	43.477
4	16:48:20.182	<b>2:05.488</b>	1:22.855	42.633	12	17:05:25.172	<b>2:09.072</b>	1:25.228	43.844
					13	17:07:32.985	<b>2:07.813</b>	1:24.701	43.112



# ADAC MX Masters Ried i.I.

Klasse 1 Masters

HSV Ried 1,890 Km

2.Race

09.08.2015 16:35

Race (30:00 and 2 Laps) started at 16:39:45

Lap	Time of Day	Lap Tm	S1 Tm	S2 Tm	Lap	Time of Day	Lap Tm	S1 Tm	S2 Tm
14	17:09:43.086	<b>2:10.101</b>	1:25.633	44.468	4	16:48:29.879	<b>2:07.473</b>	<b>1:23.781</b>	43.692
15	17:11:52.411	<b>2:09.325</b>	1:25.952	43.373	5	16:50:38.238	<b>2:08.359</b>	1:25.073	43.286
16	17:14:00.258	<b>2:07.847</b>	1:23.670	44.177	6	16:52:47.723	<b>2:09.485</b>	1:25.606	43.879
17	17:16:08.654	<b>2:08.396</b>	1:25.031	43.365	7	16:54:55.512	<b>2:07.789</b>	1:24.822	42.967
<b>(997) Nathan Watson</b>					8	16:57:03.932	<b>2:08.420</b>	1:25.046	43.374
1	16:42:04.214			43.667	9	16:59:13.342	<b>2:09.410</b>	1:26.374	43.036
2	16:44:10.650	<b>2:06.436</b>	1:23.404	43.032	10	17:01:22.295	<b>2:08.953</b>	1:25.069	43.884
3	16:46:15.485	<b>2:04.835</b>	1:23.059	41.776	11	17:03:34.764	<b>2:12.469</b>	1:26.400	46.069
4	16:48:18.001	<b>2:02.516</b>	1:21.029	41.487	12	17:05:50.989	<b>2:16.225</b>	1:29.867	46.358
5	16:50:19.919	<b>2:01.918</b>	<b>1:20.461</b>	41.457	13	17:08:04.068	<b>2:13.079</b>	1:27.910	45.169
6	16:52:22.514	<b>2:02.595</b>	1:22.461	<b>40.134</b>	14	17:10:25.867	<b>2:21.799</b>	1:32.561	49.238
7	16:54:26.186	<b>2:03.672</b>	1:21.167	42.505	15	17:12:46.131	<b>2:20.264</b>	1:33.932	46.332
8	16:56:37.133	<b>2:10.947</b>	1:28.259	42.688	16	17:15:10.370	<b>2:24.239</b>	1:33.651	50.588
9	16:58:44.894	<b>2:07.761</b>	1:25.100	42.661	17	17:17:43.570	<b>2:33.200</b>	1:40.678	52.522
10	17:00:53.766	<b>2:08.872</b>	1:24.824	44.048	<b>(327) Patrick Wimmer</b>				
11	17:03:06.105	<b>2:12.339</b>	1:28.185	44.154	1	16:42:07.905			47.507
12	17:05:16.982	<b>2:10.877</b>	1:26.525	44.352	2	16:44:22.493	<b>2:14.588</b>	1:28.925	45.663
13	17:07:26.439	<b>2:09.457</b>	1:25.668	43.789	3	16:46:33.890	<b>2:11.397</b>	1:25.805	45.592
14	17:09:36.707	<b>2:10.268</b>	1:25.352	44.916	4	16:48:43.059	<b>2:09.169</b>	1:25.100	44.069
15	17:11:48.902	<b>2:12.195</b>	1:27.786	44.409	5	16:50:52.906	<b>2:09.847</b>	1:25.729	44.118
16	17:14:03.864	<b>2:14.962</b>	1:29.325	45.637	6	16:53:01.594	<b>2:08.688</b>	1:25.098	43.590
17	17:16:18.956	<b>2:15.092</b>	1:29.346	45.746	7	16:55:09.852	<b>2:08.258</b>	<b>1:24.938</b>	<b>43.320</b>
<b>(198) Vytautas Bucas</b>					8	16:57:20.099	<b>2:10.247</b>	1:25.434	44.813
1	16:41:58.892			44.324	9	16:59:30.558	<b>2:10.459</b>	1:25.535	44.924
2	16:44:04.100	<b>2:05.208</b>	1:22.692	42.516	10	17:01:42.829	<b>2:12.271</b>	1:27.790	44.481
3	16:46:07.091	<b>2:02.991</b>	<b>1:21.620</b>	<b>41.371</b>	11	17:03:53.394	<b>2:10.565</b>	1:26.856	43.709
4	16:48:11.102	<b>2:04.011</b>	1:22.335	41.676	12	17:06:04.232	<b>2:10.838</b>	1:27.046	43.792
5	16:50:15.959	<b>2:04.857</b>	1:21.802	43.055	13	17:08:21.614	<b>2:17.382</b>	1:30.039	47.343
6	16:52:21.040	<b>2:05.081</b>	1:22.927	42.154	14	17:10:42.514	<b>2:20.900</b>	1:34.475	46.425
7	16:54:25.144	<b>2:04.104</b>	1:22.120	41.984	15	17:13:03.729	<b>2:21.215</b>	1:32.588	48.627
8	16:56:29.324	<b>2:04.180</b>	1:22.110	42.070	16	17:15:29.304	<b>2:25.575</b>	1:36.794	48.781
9	16:58:36.036	<b>2:06.712</b>	1:23.020	43.692	<b>(221) Sullivan Jaulin</b>				
10	17:00:40.751	<b>2:04.715</b>	1:21.996	42.719	1	16:41:59.503			43.919
11	17:02:50.988	<b>2:10.237</b>	1:26.055	44.182	2	16:44:02.998	<b>2:03.495</b>	1:21.570	41.925
12	17:05:03.740	<b>2:12.752</b>	1:28.291	44.461	3	16:46:04.714	<b>2:01.716</b>	1:20.056	41.660
13	17:07:17.994	<b>2:14.254</b>	1:28.690	45.564	4	16:48:06.930	<b>2:02.216</b>	1:20.718	41.498
14	17:09:33.900	<b>2:15.906</b>	1:29.429	46.477	5	16:50:07.463	<b>2:00.533</b>	<b>1:19.305</b>	41.228
15	17:11:51.705	<b>2:17.805</b>	1:31.815	45.990	6	16:52:09.439	<b>2:01.976</b>	1:20.793	<b>41.183</b>
16	17:14:10.922	<b>2:19.217</b>	1:32.678	46.539	7	16:54:10.449	<b>2:01.010</b>	1:19.691	41.319
17	17:16:24.659	<b>2:13.737</b>	1:26.500	47.237	8	16:56:12.425	<b>2:01.976</b>	1:19.694	42.282
<b>(64) Dominique Thury</b>					9	16:58:17.492	<b>2:05.067</b>	1:22.448	42.619
1	16:42:24.570			1:05.149	10	17:00:21.098	<b>2:03.606</b>	1:20.688	42.918
2	16:44:28.039	<b>2:03.469</b>	1:21.954	41.515	11	17:02:24.881	<b>2:03.783</b>	1:21.399	42.384
3	16:46:32.098	<b>2:04.059</b>	1:22.668	41.391	12	17:04:31.340	<b>2:06.459</b>	1:22.388	44.071
4	16:48:36.122	<b>2:04.024</b>	<b>1:21.752</b>	42.272	13	17:06:44.484	<b>2:13.144</b>	1:25.588	47.556
5	16:50:40.763	<b>2:04.641</b>	1:23.162	41.479	<b>(48) Andreas Schmidinger</b>				
6	16:52:45.370	<b>2:04.607</b>	1:23.496	<b>41.111</b>	1	16:42:05.160			46.185
7	16:54:49.743	<b>2:04.373</b>	1:23.080	41.293	2	16:44:18.938	<b>2:13.778</b>	1:28.756	45.022
8	16:56:53.549	<b>2:03.806</b>	1:22.308	41.498	3	16:46:29.328	<b>2:10.390</b>	1:26.035	44.355
9	16:59:18.612	<b>2:25.063</b>	1:42.540	42.523	4	16:48:40.137	<b>2:10.809</b>	1:26.507	44.302
10	17:01:30.410	<b>2:11.798</b>	1:28.525	43.273	5	16:50:50.653	<b>2:10.516</b>	1:26.121	44.395
11	17:03:39.505	<b>2:09.095</b>	1:25.878	43.217	6	16:53:00.565	<b>2:09.912</b>	1:26.306	43.606
12	17:05:46.412	<b>2:06.907</b>	1:24.241	42.666	7	16:55:09.334	<b>2:08.769</b>	<b>1:24.541</b>	44.228
13	17:07:51.893	<b>2:05.481</b>	1:23.593	41.888	8	16:57:18.376	<b>2:09.042</b>	1:25.479	<b>43.563</b>
14	17:09:58.225	<b>2:06.332</b>	1:23.837	42.495	9	16:59:28.895	<b>2:10.519</b>	1:26.352	44.167
15	17:12:07.591	<b>2:09.366</b>	1:25.827	43.539	10	17:01:41.554	<b>2:12.659</b>	1:27.724	44.935
16	17:14:18.819	<b>2:11.228</b>	1:26.572	44.656	11	17:03:56.633	<b>2:15.079</b>	1:27.741	47.338
17	17:16:27.276	<b>2:08.457</b>	1:25.298	43.159	12	17:07:29.858	<b>3:33.225</b>	1:37.081	1:56.144
<b>(191) Marcel Reuther</b>					<b>(470) Todd Waters</b>				
1	16:42:05.544			45.766	1	16:41:50.449			42.015
2	16:44:13.913	<b>2:08.369</b>	1:25.439	<b>42.930</b>	2	16:43:52.605	<b>2:02.156</b>	1:20.716	41.440
3	16:46:22.406	<b>2:08.493</b>	1:25.168	43.325	3	16:45:53.910	<b>2:01.305</b>	1:19.656	41.649

Timekeeping Meik Wagner:

Clerk of the course Stephan Saring:

Jury President Olaf Noack:

Reg. Nr MX 32/15



# ADAC MX Masters Ried i.I.

Klasse 1 Masters

HSV Ried 1,890 Km

2.Race

09.08.2015 16:35

Race (30:00 and 2 Laps) started at 16:39:45

Lap	Time of Day	Lap Tm	S1 Tm	S2 Tm	Lap	Time of Day	Lap Tm	S1 Tm	S2 Tm
4	16:47:54.827	2:00.917	1:20.191	40.726					
5	16:49:54.151	1:59.324	1:18.775	40.549					
6	16:51:54.696	2:00.545	1:18.757	41.788					

(75) Peter Irt

1	16:42:00.118			45.110
2	16:44:04.552	2:04.434	1:22.074	42.360
3	16:46:07.963	2:03.411	1:21.701	41.710
4	16:48:10.136	2:02.173	1:20.851	41.322
5	16:50:13.967	2:03.831	1:21.713	42.118
6	16:52:18.848	2:04.881	1:22.038	42.843

(249) Nikolaj Larsen


1	16:41:55.805			42.510
2	16:43:58.869	2:03.064	1:20.876	42.188
3	16:46:00.741	2:01.872	1:20.791	41.081
4	16:48:02.320	2:01.579	1:20.721	40.858
5	16:50:04.309	2:01.989	1:21.140	40.849

(926) Jeremy Delince

1	16:41:51.656			42.678
2	16:43:55.398	2:03.742	1:21.183	42.559
3	16:45:57.442	2:02.044	1:20.563	41.481
4	16:47:57.643	2:00.201	1:19.295	40.906

(265) Christoph Heinz

1	16:42:16.209			46.841
2	16:44:29.575	2:13.366	1:28.092	45.274
3	16:46:41.157	2:11.582	1:26.843	44.739
4	16:48:52.394	2:11.237	1:26.919	44.318



# ADAC MX Masters Ried i.I.

# Lapchart

Klasse 1 Masters

HSV Ried 1,890 Km

2.Race

09.08.2015 16:35

Race (30:00 and 2 Laps) started at 16:39:45

Competitors	Laps																	
	1	2	3	4	5	6	7	8	9	10	11	12	13	14	15	16	17	18
Tim Gajser (24)	1	24	24	24	24	24	24	24	24	24	24	24	24	24	24	24	24	24
Pascal Rauchenecker (766)	2	766	766	259	259	259	259	259	259	259	259	259	259	259	259	259	259	259
Jeremy Seewer (91)	3	91	259	766	766	91	91	91	91	91	91	91	91	91	91	91	91	91
Glenn Coldenhoff (259)	4	259	91	91	91	766	766	766	766	766	766	766	766	766	766	766	766	766
Dennis Ullrich (149)	5	149	149	149	149	149	149	149	149	149	149	149	149	149	149	149	149	149
Christian Brockel (71)	6	71	71	71	71	71	71	71	71	71	71	71	71	71	71	71	71	71
Kevin Wouts (5)	7	5	5	5	5	5	5	5	5	5	5	5	5	5	5	5	5	134
Boris Maillard (727)	8	727	909	727	727	470	470	2	727	727	727	134	134	134	134	134	5	5
Lukas Neurauder (909)	9	909	727	909	470	727	2	727	2	134	134	727	727	727	727	727	727	727
Todd Waters (470)	10	470	470	470	909	2	727	909	134	2	2	2	2	2	2	156	156	156
Jeremy Delince (926)	11	926	2	2	2	909	909	134	909	909	156	156	156	156	156	2	2	2
Filip Neugebauer (134)	12	134	926	926	926	134	134	62	156	156	909	62	62	62	521	521	521	521
Gregory Aranda (2)	13	2	134	134	134	62	62	156	62	62	62	909	521	521	62	62	62	62
Klemen Gercar (62)	14	62	62	62	62	156	156	221	221	521	521	521	909	909	909	909	29	29
Angus Heidecke (156)	15	156	156	156	156	249	221	521	521	221	221	221	29	29	29	29	909	909
Henry Jacobi (29)	16	29	249	249	249	61	61	61	61	61	61	29	221	61	66	66	66	66
Thomas Kjer Olsen (61)	17	61	29	61	61	221	521	29	29	29	29	61	61	61	61	61	61	61
Nikolaj Larsen (249)	18	249	61	29	29	29	29	29	66	66	66	66	66	66	221	37	37	37
Stefan Kjer Olsen (136)	19	136	521	521	521	521	37	66	136	136	136	136	136	37	136	136	136	136
Bence Szvoboda (521)	20	521	136	221	221	37	136	136	198	37	37	37	37	136	44	44	44	44
Rudolf Weschta (37)	21	37	37	37	37	136	66	198	37	198	198	44	44	44	430	430	430	430
Vytautas Bucas (198)	22	198	221	136	136	75	75	997	44	44	44	430	430	430	414	414	414	414
Sulivann Jaulin (221)	23	221	198	198	75	66	198	44	997	430	430	198	167	167	167	167	167	167
Peter Irt (75)	24	75	75	75	198	198	997	430	430	167	167	167	414	414	795	795	795	795
Tim Koch (66)	25	66	66	66	66	44	44	167	167	997	414	414	198	795	366	366	366	366
Vincent Seiler (349)	26	349	44	44	44	997	167	349	349	414	997	366	366	366	198	997	161	161
Mark Szoke (795)	27	795	349	349	997	349	430	366	414	366	366	795	795	198	997	198	349	349
Jan Uhlig (44)	28	44	795	795	349	167	349	795	366	795	795	997	997	997	349	349	997	997
Alain Schafer (366)	29	366	366	366	795	366	366	414	795	349	349	349	349	349	161	161	198	198
Lars Reuther (161)	30	161	997	997	366	430	795	161	64	161	161	161	161	161	64	64	64	64
Nathan Watson (997)	31	997	167	167	167	795	414	64	161	191	191	191	64	64	191	191	191	191
Andreas Schmidinger (48)	32	48	161	161	430	161	161	191	191	64	64	64	191	191	327	327	327	327
Marcel Reuther (191)	33	191	191	430	161	414	64	48	48	48	48	327	327	327	327	327	327	327
Stuart Edmonds (167)	34	167	430	191	414	191	191	327	327	327	327	48	48	48	48	48	48	48
Patrick Wimmer (327)	35	327	48	414	191	64	48	48	48	48	48	48	48	48	48	48	48	48
Valteri Malin (430)	36	430	414	48	64	48	48	327	327	327	327	48	48	48	48	48	48	48
Erik Hugyec (414)	37	414	327	64	48	327	327	327	327	327	327	48	48	48	48	48	48	48
Christoph Heinz (265)	38	265	64	327	327	327	327	327	327	327	327	48	48	48	48	48	48	48
Dominique Thury (64)	39	64	265	265	265	265	265	265	265	265	265	265	265	265	265	265	265	265

Timekeeping Meik Wagner:

Clerk of the course Stephan Saring:

Jury President Olaf Noack:

Reg. Nr MX 32/15

[www.mylaps.com](http://www.mylaps.com)

Printed: 09.08.2015 17:22:17

posted at: h

Licensed to: Motorsport Events

**ADAC MX MASTERS 2015 Ried (AUT)****MX Masters****Track length: 1.890 m****Eventresults Ried (AUT)****Date: 8th and 9th of August 2015**

Pos.	No.	Name	Nat./Hometown	Trademark	Entrant / Team	Race 1		Race 2		total
						Points	Pos	Points	Pos	
1	24	Gajser, Tim	SLO/ MAKOLE	HONDA	HONDA GARIBOLDI	25	1	25	1	50
2	259	Coldenhoff, Glenn	NED/ CT Heesch	SUZUKI	Team Rockstar Energy Suzuki Europe	22	2	22	2	44
3	91	Seewer, Jeremy	SUI/ Bülach	SUZUKI	Team Rockstar Energy Suzuki Europe	20	3	20	3	40
4	766	Rauchenecker, Pascal	AUT/ Eitzing	KTM	HSV Ried / COFAIN Racing KTM	16	5	18	4	34
5	149	Ullrich, Dennis	GER/ Wallerfangen	SUZUKI	Team Castrol Power1 Suzuki Moto-Base	18	4	16	5	34
6	71	Brockel, Christian	GER/ Petershagen	KTM	KTM GST Berlin Racing	14	7	15	6	29
7	134	Neugebauer, Filip	CZE/ DIVAKY	KAWASAKI	Monster Energy Kawasaki Elf Team Pfeil	11	10	14	7	25
8	727	Maillard, Boris	FRA/ GIGNAC	KAWASAKI	Monster Energy Kawasaki Elf Team Pfeil	13	8	12	9	25
9	2	Aranda, Gregory	FRA/ Kissing	KAWASAKI	Sturm Racing Team	15	6	10	11	25
10	156	Heidecke, Angus	GER/ Delitzsch	KTM	KTM Sarholz Racing Team	10	11	11	10	21
11	5	Wouts, Kevin	BEL/ HOBOKEN	KTM	FMX4EVER/ G.B.R Team	5	16	13	8	18
12	521	Szvoboda, Bence	HUN/ Balatonbereny	KTM	Team HTS KTM	9	12	9	12	18
13	470	Waters, Todd	AUS/Lommel	HUSQVARNA	RED BULL ICEONE HUSQVARNA FACTO	12	9	0	DNF	12
14	62	Gercar, Klemen	SLO/ Lukovica	HUSQVARNA	MotoSport Husqvarna	3	18	8	13	11
15	61	Olsen, Thomas Kjer	DEN/ Sønderborg	KTM	Bodo Schmidt Motorsport	6	15	4	17	10
16	926	Delince, Jeremy	BEL/ Beaufays	HONDA	KMP Honda Repsol Racing Team	8	13	0	DNF	8
17	29	Jacobi, Henry	GER/ Bad Sulza	KTM	KTM Sarholz Racing Team	0	21	7	14	7
18	66	Koch, Tim	GER/ Wormstedt	SUZUKI	stielergruppe.mx Johannes Bikes Suzuki	2	19	5	16	7
19	249	Larsen, Nikolaj	DEN/ Naestved	HUSQVARNA	Jimmy Joe Husqvarna	7	14	0	DNF	7
20	909	Neurauter, Lukas	AUT/ Sautens	KTM	COFAIN Racing KTM	0	25	6	15	6
21	997	Watson, Nathan	GBR/ Nottingham	HUSQVARNA	RED BULL ICEONE HUSQVARNA FACTO	4	17	0	28	4
22	37	Weschta, Rudolf	CZE/ Stribro	SUZUKI	-	0	27	3	18	3
23	136	Olsen, Stefan Kjer	DEN/ Sønderborg	KAWASAKI	-	0	22	2	19	2
24	44	Uhlig, Jan	GER/ Lugau	KAWASAKI	-	0	29	1	20	1
25	64	Thury, Dominique	GER/ Schneeberg	KAWASAKI	Monster Energy Kawasaki Elf Team Pfeil	1	20	0	30	1
26	430	Malin, Valtteri	FIN/ Porvoo	KTM	KTM Motorsport Finland	0	31	0	21	0
27	414	Hugyec, Erik	HUN/ Szurdokpuspöki	KTM	Team HTS KTM	0	DNF	0	22	0
28	167	Edmonds, Stuart	IRL/ Dublin	HONDA	KMP Honda Repsol Racing Team	0	23	0	23	0
29	795	Szoke, Mark	HUN/ Budapest	SUZUKI	-	0	30	0	24	0
30	366	Schafer, Alain	SUI/Fribourg	KAWASAKI	HFour-MX Raceland Team	0	28	0	25	0
31	161	Reuther, Lars	GER/ Pleidelsheim	KTM	Reuther Motocross	0	DNF	0	26	0
32	349	Seiler, Vincent	SUI/Brot-Plamboz	KAWASAKI	HFour-MX Raceland	0	26	0	27	0
33	198	Bucas, Vytautas	LTU/ Šiauliai	YAMAHA	TEAM Yamaha STC Racing	0	DNF	0	29	0
34	191	Reuther, Marcel	GER/ Pleidelsheim	KTM	-	0	34	0	31	0
35	327	Wimmer, Patrick	AUT/Schiedelberg	KTM	Mx Greenergy willhaben.at	0	35	0	32	0
36	75	Irt, Peter	SLO/ Ljubljana-Polje	HUSQVARNA	Husqvarna Maurer Racing	0	24	0	DNF	0
37	48	Schmidinger, Andreas	AUT/Waldneukirchen	HONDA	TEAM MIBAG SCHMIDINGER	0	33	0	DNF	0
38	221	Jaulin, Sullivan	FRA/ St Quentin La Polene	SUZUKI	Team Castrol Power1 Suzuki Moto-Base	0	DNS	0	DNF	0
39	265	Heinz, Christoph	AUT/kasten	HUSQVARNA	Team Damianik	0	x	0	DNF	0
40	193	Romancik, Jaromir	CZE/ Liberec	SUZUKI	-	0	32	0	x	0
41	108	Nemeth, Kornel	HUN/ Salzweg	KTM	Team HTS KTM	0	DNF	0	x	0

**Announcements: These results are provisional until the conclusion of any judicial and technical matters**

Clerk of the course Stephan Saring:

Jury President Olaf Noack:

Timekeeping Meik Wagner:

Posted at: h

Printed: 09.08.2015 17:19

Reg. Nr.: MX 32/15



young generation



24MX



**ADAC MX MASTERS 2015 Ried (AUT)**

Constructors

Track length: 1.890 m

Eventresults Ried (AUT)

Date: 8th and 9th of August 2015

Pos.	Trademark	Race 1		Race 2		total Points
		Points	Pos	Points	Pos	
1	HONDA	25	1	25	1	50
2	SUZUKI	22	2	22	2	44
3	KTM	16	5	18	4	34
4	KAWASAKI	15	6	14	7	29
5	HUSQVARNA	12	9	8	13	20
6	YAMAHA	0	DNF	0	29	0
7	TM	0	x	0	x	0

Announcements: These results are provisional until the conclusion of any judicial and technical matters

Clerk of the course Stephan Saring:

Jury President Olaf Noack:

Timekeeping Meik Wagner:

Posted at: h

Printed: 09.08.2015 17:19

Reg. Nr.: MX 32/15

Pos	No.	Rider / Nat. Team	Trademark	Race 1	Race 2	Race 3	Race 4	Race 5	Race 6	Race 7	Race 8	Points total
1	259	<b>Coldenhoff, Glenn / NED/ Ct Heesch</b> Team Rockstar Energy Suzuki Europe	<b>SUZUKI</b>	25 22	22 22	22 22	16 22	25 22	22 22	- -	- -	<b>264</b>
2	149	<b>Ullrich, Dennis / GER/ Wallerfangen</b> Team Castrol Power1 Suzuki Moto-Base	<b>SUZUKI</b>	12 20	18 20	20 20	20 15	18 16	18 16	- -	- -	<b>213</b>
3	91	<b>Seewer, Jeremy / SUI/ Bülach</b> Team Rockstar Energy Suzuki Europe	<b>SUZUKI</b>	20 0	15 18	25 25	14 14	20 18	20 20	- -	- -	<b>209</b>
4	766	<b>Rauchenecker, Pascal / AUT/ Eitzing</b> HSV Ried / COFAIN Racing KTM	<b>KTM</b>	15 16	10 15	10 14	18 20	9 13	16 18	- -	- -	<b>174</b>
5	156	<b>Heidecke, Angus / GER/ Delitzsch</b> KTM Sarholz Racing Team	<b>KTM</b>	0 7	20 16	6 13	22 16	16 15	10 11	- -	- -	<b>152</b>
6	134	<b>Neugebauer, Filip / CZE/ Divaky</b> Monster Energy Kawasaki Elf Team Pfeil	<b>KAWASAKI</b>	4 11	11 11	16 15	12 10	13 14	11 14	- -	- -	<b>142</b>
7	71	<b>Brockel, Christian / GER/ Petershagen</b> KTM GST Berlin Racing	<b>KTM</b>	18 18	12 12	3 10	2 7	0 20	14 15	- -	- -	<b>131</b>
8	2	<b>Aranda, Gregory / FRA/ Kissing</b> Sturm Racing Team	<b>KAWASAKI</b>	11 2	16 14	13 18	13 13	- -	15 10	- -	- -	<b>125</b>
9	24	<b>Gajser, Tim / SLO/ MAKOLE</b> HONDA GARIBOLDI	<b>HONDA</b>	- -	- -	- -	25 25	- -	25 25	- -	- -	<b>100</b>
10	22	<b>Stribos, Kevin / BEL/ Balen</b> Team Rockstar Energy Suzuki World MXGP	<b>SUZUKI</b>	- -	25 25	- -	- -	22 25	- -	- -	- -	<b>97</b>
11	926	<b>Delince, Jeremy / BEL/ Beaufays</b> KMP Honda Repsol Racing Team	<b>HONDA</b>	13 0	3 13	8 16	4 2	14 10	8 0	- -	- -	<b>91</b>
12	29	<b>Jacobi, Henry / GER/ Bad Sulza</b> KTM Sarholz Racing Team	<b>KTM</b>	14 14	0 8	15 8	0 -	12 8	0 7	- -	- -	<b>86</b>
13	249	<b>Larsen, Nikolaj / DEN/ Naestved</b> Jimmy Joe Husqvarna	<b>HUSQVARNA</b>	10 15	13 10	5 0	0 0	10 6	7 0	- -	- -	<b>76</b>
14	727	<b>Maillard, Boris / FRA/ Gignac</b> Monster Energy Kawasaki Elf Team Pfeil	<b>KAWASAKI</b>	0 3	8 0	11 2	7 8	7 4	13 12	- -	- -	<b>75</b>
15	5	<b>Wouts, Kevin / BEL/ Hoboken</b> Monster Energy Kawasaki Elf Team Pfeil	<b>KAWASAKI</b>	9 13	0 7	4 11	3 9	0 0	5 13	- -	- -	<b>74</b>
16	909	<b>Neurauter, Lukas / AUT/ Sautens</b> COFAIN Racing KTM	<b>KTM</b>	- -	0 6	9 12	15 18	0 0	0 6	- -	- -	<b>66</b>
17	64	<b>Thury, Dominique / GER/ Schneeberg</b> Monster Energy Kawasaki Elf Team Pfeil	<b>KAWASAKI</b>	6 12	5 0	12 5	10 6	0 9	1 0	- -	- -	<b>66</b>
18	61	<b>Olsen, Thomas Kjer / DEN/ Sønderborg</b> Bodo Schmidt Motorsport	<b>KTM</b>	16 0	6 4	- -	- -	15 12	6 4	- -	- -	<b>63</b>
19	12	<b>Nagl, Maximilian / GER/ Weilheim</b> RED BULL ICEONE HUSQVARNA FACTORY RACING	<b>HUSQVARNA</b>	22 25	- -	- -	- -	- -	- -	- -	- -	<b>47</b>
20	221	<b>Jaulin, Sullivan / FRA/ St Quentin La Pole</b> Team Castrol Power1 Suzuki Moto-Base	<b>SUZUKI</b>	0 0	- -	14 9	11 11	0 0	0 0	- -	- -	<b>45</b>
21	26	<b>Stender, Mike / GER/ Eutin- Neudorf</b> Team DIGA-Procross	<b>SUZUKI</b>	7 1	- -	7 3	8 4	6 0	- -	- -	- -	<b>36</b>
22	246	<b>Renner, Ricky / USA/ Plant City</b> -	<b>YAMAHA</b>	- -	14 0	18 0	- -	- -	- -	- -	- -	<b>32</b>
23	136	<b>Olsen, Stefan Kjer / DEN/ Sønderborg</b> -	<b>KAWASAKI</b>	8 9	9 2	0 1	- -	- -	0 2	- -	- -	<b>31</b>
24	193	<b>Romancik, Jaromir / CZE/ Liberec</b> -	<b>SUZUKI</b>	0 0	- -	1 6	9 12	0 0	0 -	- -	- -	<b>28</b>
25	163	<b>Klein Kromhof, Cerial / NED/ Daarlerveen</b> HSF Logistics Motorsport	<b>KTM</b>	- -	- -	- -	- -	11 11	- -	- -	- -	<b>22</b>
26	75	<b>Irt, Peter / SLO/ Ljubljana-Polje</b> Husqvarna Maurer Racing	<b>HUSQVARNA</b>	0 0	1 1	0 0	5 5	3 5	0 0	- -	- -	<b>20</b>
27	521	<b>Szvoboda, Bence / HUN/ Balatonbereny</b> Team HTS KTM	<b>KTM</b>	- 0	- -	- -	- -	- -	9 9	- -	- -	<b>18</b>

Pos	No.	Rider / Nat. Team	Trademark	Race 1	Race 2	Race 3	Race 4	Race 5	Race 6	Race 7	Race 8	Points total
28	161	<b>Reuther, Lars / GER/ Pleidelsheim</b> Reuther Motocross	<b>KTM</b>	0 10	7 0	0 0	- -	0 0	0 0	- -	- -	<b>17</b>
29	152	<b>van Berkel, Lars / NED/ Veghel</b> Team HNHF	<b>KAWASAKI</b>	- -	- -	0 0	- -	8 7	- -	- -	- -	<b>15</b>
30	62	<b>Gercar, Klemen / SLO/ Lukovica</b> 62 MotoSport Husqvarna	<b>HUSQVARNA</b>	1 0	0 0	0 0	1 0	2 0	3 8	- -	- -	<b>15</b>
31	198	<b>Bucas, Vytautas / LTU/ Šiauliai</b> TEAM Yamaha STC Racing	<b>YAMAHA</b>	0 0	0 0	0 0	6 0	5 3	0 0	- -	- -	<b>14</b>
32	37	<b>Weschta, Rudolf / CZE/ Stribro</b> -	<b>SUZUKI</b>	0 0	- -	2 7	0 1	0 0	0 3	- -	- -	<b>13</b>
33	66	<b>Koch, Tim / GER/ Wormstedt</b> stielergruppe.mx Johannes Bikes Suzuki	<b>SUZUKI</b>	0 -	0 3	0 0	0 0	1 2	2 5	- -	- -	<b>13</b>
34	470	<b>Waters, Todd / AUS/Lommel</b> RED BULL ICEONE HUSQVARNA FACTORY RACING	<b>HUSQVARNA</b>	- -	- -	- -	- -	- -	12 0	- -	- -	<b>12</b>
35	210	<b>Irt, Jernej / SLO/ Ljubljana Polje</b> Husqvarna Maurer Racing	<b>HUSQVARNA</b>	0 0	2 9	- -	- -	- -	- -	- -	- -	<b>11</b>
36	122	<b>Volber, Hannes / GER/ Gardelegen Ot Alg</b> KTM GST Berlin Racing	<b>KTM</b>	5 6	0 0	- -	- -	0 0	- -	- -	- -	<b>11</b>
37	519	<b>Baudrexl, Dennis / GER/ Garmisch-Parter</b> Team Lowo TM Racing Germany	<b>TM</b>	0 5	4 0	- -	- -	- -	- -	- -	- -	<b>9</b>
38	262	<b>Lonka, Lukasz / POL/ Wrzesnia</b> -	<b>HONDA</b>	0 8	- -	0 0	- -	- -	- -	- -	- -	<b>8</b>
39	430	<b>Malin, Valtteri / FIN/ Porvoo</b> KTM Motorsport Finland	<b>KTM</b>	3 0	0 5	- -	- -	- -	0 0	- -	- -	<b>8</b>
40	44	<b>Uhlig, Jan / GER/ Lugau</b> -	<b>KAWASAKI</b>	- -	0 0	0 0	0 3	4 0	0 1	- -	- -	<b>8</b>
41	167	<b>Edmonds, Stuart / IRL/ Dublin</b> KMP Honda Repsol Racing Team	<b>HONDA</b>	0 0	0 0	0 4	0 0	0 0	0 0	- -	- -	<b>4</b>
42	222	<b>Noffz, Ron / GER/ Greifswald</b> BvZ Racing Team	<b>KTM</b>	0 4	- -	0 0	- -	0 -	- -	- -	- -	<b>4</b>
43	997	<b>Watson, Nathan / GBR/ Nottingham</b> RED BULL ICEONE HUSQVARNA FACTORY RACING	<b>HUSQVARNA</b>	- -	- -	- -	- -	- -	4 0	- -	- -	<b>4</b>
44	43	<b>Smitka, Petr / CZE/ Mesto Tousek</b> COFAIN Racing KTM	<b>KTM</b>	2 0	- -	- -	- -	- -	- -	- -	- -	<b>2</b>
45	810	<b>Haase, Kai / GER/ Gaildorf</b>	<b>SUZUKI</b>	- -	- -	- -	- -	0 1	- -	- -	- -	<b>1</b>

Pos	Trademark	Race	Race	Race	Race	Race	Race	Race	Race	Points total
		1	2	3	4	5	6	7	8	
1	SUZUKI	25	25	25	20	25	22	-	-	283
		22	25	25	22	25	22	-	-	
2	KTM	18	20	15	22	16	16	-	-	213
		18	16	14	20	20	18	-	-	
3	HONDA	13	3	8	25	14	25	-	-	185
		8	13	16	25	10	25	-	-	
4	KAWASAKI	11	16	16	13	13	15	-	-	170
		13	14	18	13	14	14	-	-	
5	HUSQVARNA	22	13	5	5	10	12	-	-	121
		25	10	0	5	6	8	-	-	
6	YAMAHA	0	14	18	6	5	0	-	-	46
		0	0	0	0	3	0	-	-	
7	TM	0	4	-	-	-	-	-	-	9
		5	0	-	-	-	-	-	-	



# ADAC MX MASTERS Championship 2015

## Class Privatfahrerchallenge



Timing by [www.camp-company.de](http://www.camp-company.de)

Pos	No.	Rider / Nat. Team	Trademark	Race 1 Points		Race 2 Points		Race 3 Points		Race 4 Points		Race 5 Points		Race 6 Points		Race 7 Points		Race 8 Points		Points total
				Event	Heat 1 Heat 2	Event	Heat 1 Heat 2	Event	Heat 1 Heat 2	EvePt	Heat 1 Heat 2	Event	Heat 1 Heat 2	Event	Heat 1 Heat 2	Event	Heat 1 Heat 2	Event	Heat 1 Heat 2	
1	122	Volber, Hannes / GER/ Gardelegen OT Algenst KTM GST Berlin Racing	KTM	5	25 26	5	16	-	-	-	-	5	0	-	-	-	-	-	-	82
2	97	Engel, Manuel / GER/ Möckmühl -	HONDA	5	- -	5	6 9	5	7 8	5	- -	-	- -	-	- -	-	- -	-	- -	50
3	191	Reuther, Marcel / GER/ Pleidelsheim -	KTM	-	- -	-	- -	5	- -	5	- -	-	- 10	5	7	-	-	-	-	32
4	314	Münchhofen, Tim / GER/ Düsseldorf -	KTM	5	- -	5	- 8	5	- -	-	- -	5	- -	-	- -	-	- -	-	- -	28
5	869	Köder, Daniel / GER/ Mittelfischach -	KAWASAKI	5	- -	5	- -	5	- -	5	- -	-	- -	5	- -	-	- -	-	- -	25
6	55	Bender, Patrik / GER/ Biebertal KTM Sarholz Racing Team	KTM	-	- -	5	- -	5	- -	5	- -	-	- -	5	- -	-	- -	-	- -	20
7	20	Dapor, Dario Gianni / GER/ Biebergemünd ADAC Hessen-Thüringen	YAMAHA	-	- -	5	5	-	- -	-	- -	-	- -	5	- -	-	- -	-	- -	15
8	46	Voss, Jens / GER/ Rosengarten MSV Bühlertann	YAMAHA	5	- -	5	- -	-	- -	5	- -	-	- -	-	- -	-	- -	-	- -	15
9	15	Bihlmaier, Skatty / GER/ Gaildorf MSC Gaildorf	KTM	5	- -	-	- -	5	- -	5	- -	-	- -	-	- -	-	- -	-	- -	15



Z4MX



SUZUKI



young generation





# ADAC MX MASTERS Team Championship 2015



(M = Masters // Y = Youngster // J = Junior)

Timing by www.camp-company.de

Pos	Team	Race 1			Race 2			Race 3			Race 4			Race 5			Race 6			Race 7			Race 8			Points total			
		M	Y	J	M	Y	J	M	Y	J	M	Y	J	M	Y	J	M	Y	J	M	Y	J	M	Y	J				
1	Rockstar Energy Suzuki Europe	50	22	0	50	25	0	50	25	0	32	25	0	50	25	0	44	25	0	0	0	0	0	0	0	0	0	0	838
		44	14	0	50	25	0	50	25	0	44	25	0	50	22	0	44	22	0	0	0	0	0	0	0	0	0	0	
2	Monster Energy Kawasaki Elf Team	18	25	0	22	20	0	32	0	0	24	0	0	26	22	0	26	22	11	0	0	0	0	0	0	0	0	0	497
		26	22	0	22	22	0	30	0	0	20	0	0	28	25	0	28	25	1	0	0	0	0	0	0	0	0	0	
3	Castrol Power 1 Moto-Web	24	0	0	36	0	0	40	5	0	40	9	0	36	0	0	36	0	0	0	0	0	0	0	0	0	0	0	448
		40	1	0	40	0	0	40	7	0	30	0	0	32	0	0	32	0	0	0	0	0	0	0	0	0	0	0	
4	Cofain Racing KTM	30	0	0	20	0	0	20	0	0	36	10	0	18	0	0	32	10	0	0	0	0	0	0	0	0	0	0	399
		32	0	0	30	4	0	28	8	0	40	12	0	26	0	0	36	7	0	0	0	0	0	0	0	0	0	0	
5	KTM Sarholz Racing Team	28	0	0	40	0	0	30	0	0	44	0	0	32	0	0	20	0	0	0	0	0	0	0	0	0	0	0	364
		28	0	0	32	0	0	26	0	0	32	0	0	30	0	0	22	0	0	0	0	0	0	0	0	0	0	0	
6	Bodo Schmidt Motorsport	32	20	0	12	0	0	0	20	0	0	18	0	30	6	0	12	18	0	0	0	0	0	0	0	0	0	0	315
		0	25	0	8	15	0	0	20	0	0	20	0	24	13	0	8	14	0	0	0	0	0	0	0	0	0	0	
7	GST Berlin	36	0	0	24	0	3	6	0	0	4	0	1	0	0	0	28	0	4	0	0	0	0	0	0	0	0	0	285
		36	0	2	24	0	3	20	0	0	14	0	0	40	0	0	30	0	10	0	0	0	0	0	0	0	0	0	
8	KMP-Honda-Rapsol-Racing-Team	26	0	13	6	0	16	16	0	0	8	0	11	28	0	0	16	0	13	0	0	0	0	0	0	0	0	0	278
		0	0	10	26	1	15	32	0	0	4	0	11	20	0	0	0	0	6	0	0	0	0	0	0	0	0	0	
9	Sturm Racing Team	22	0	0	32	0	0	26	0	0	26	0	0	0	0	0	30	0	0	0	0	0	0	0	0	0	0	0	250
		4	0	0	28	0	0	36	0	0	26	0	0	0	0	0	20	0	0	0	0	0	0	0	0	0	0	0	
10	G.P.R. PROMO MX TEAM	0	14	10	0	14	6	0	22	0	0	22	13	0	0	0	0	5	0	0	0	0	0	0	0	0	0	0	211
		0	13	3	0	12	10	0	22	0	0	13	14	0	10	0	0	8	0	0	0	0	0	0	0	0	0	0	
11	Kosak-KTM-Team	0	16	25	0	0	25	0	0	0	0	0	25	0	0	0	0	0	15	0	0	0	0	0	0	0	0	0	204
		0	0	22	0	0	25	0	0	0	0	4	22	0	0	0	0	0	25	0	0	0	0	0	0	0	0	0	
12	Team Yamaha STC	0	0	0	0	18	0	0	13	0	12	14	0	10	4	0	0	12	0	0	0	0	0	0	0	0	0	0	155
		0	12	0	0	20	0	0	11	0	0	0	0	6	5	0	0	18	0	0	0	0	0	0	0	0	0	0	
13	Team Diga-Procross	14	7	0	0	5	0	14	0	0	16	0	0	12	15	0	0	0	0	0	0	0	0	0	0	0	0	0	120
		2	0	0	0	10	0	6	0	0	8	0	0	0	11	0	0	0	0	0	0	0	0	0	0	0	0	0	
14	RED BULL ICEONE HUSQVARNA FACTORY RACING	44	0	0	0	0	0	0	0	0	0	0	0	0	0	0	24	0	0	0	0	0	0	0	0	0	0	0	118
		50	0	0	0	0	0	0	0	0	0	0	0	0	0	0	0	0	0	0	0	0	0	0	0	0	0	0	
15	Team Jimmy Joe Husqvarna	0	0	0	26	0	0	10	0	0	0	0	0	20	0	0	14	0	0	0	0	0	0	0	0	0	0	0	102
		0	0	0	20	0	0	0	0	0	0	0	0	12	0	0	0	0	0	0	0	0	0	0	0	0	0	0	
16	Husqvarna Maurer Racing	0	0	0	4	0	0	0	9	0	10	0	0	6	0	0	0	0	0	0	0	0	0	0	0	0	0	0	78
		0	0	0	18	0	0	0	0	0	10	9	0	10	0	0	0	2	0	0	0	0	0	0	0	0	0	0	
17	Husqvarna SKS Racing NL	0	0	0	0	0	0	0	0	0	0	8	0	0	16	0	0	0	0	0	0	0	0	0	0	0	0	0	49
		0	20	0	0	0	0	0	0	0	0	5	0	0	0	0	0	0	0	0	0	0	0	0	0	0	0	0	
18	Team HTS-KTM	0	0	0	0	0	0	0	0	0	0	0	0	0	0	0	18	0	0	0	0	0	0	0	0	0	0	0	36
		0	0	0	0	0	0	0	0	0	0	0	0	0	0	0	18	0	0	0	0	0	0	0	0	0	0	0	



Z4MX



SUZUKI



young generation





# ADAC MX MASTERS Team Championship 2015



(M = Masters // Y = Youngster // J = Junior)

Timing by www.camp-company.de

Pos	Team	Race 1			Race 2			Race 3			Race 4			Race 5			Race 6			Race 7			Race 8			Points total	
		M	Y	J	M	Y	J	M	Y	J	M	Y	J	M	Y	J	M	Y	J	M	Y	J	M	Y	J		
19	Team Suzuki Reinecke	0	11	0	0	7	0	0	0	0	0	0	0	0	0	0	0	0	0	0	0	0	0	0	0	0	35
		0	8	0	0	5	0	0	0	0	0	0	0	0	0	0	0	4	0	0	0	0	0	0	0	0	
20	Team SH Racing Parts	0	0	0	0	0	0	0	0	0	0	0	0	10	0	0	0	0	0	0	0	0	0	0	0	0	10
		0	0	0	0	0	0	0	0	0	0	0	0	0	0	0	0	0	0	0	0	0	0	0	0	0	
21	Team Lowo TM Racing Germany	0	0	0	8	0	0	0	0	0	0	0	0	0	0	0	0	0	0	0	0	0	0	0	0	0	8
		0	0	0	0	0	0	0	0	0	0	0	0	0	0	0	0	0	0	0	0	0	0	0	0	0	



24MX



SUZUKI



young generation

