

ADAC GT Masters

Pit Stops Race 1



Provisional

Reg. Nr.: KNAF 0304.22.267

Saturday, June 25, 2022 13:00:00

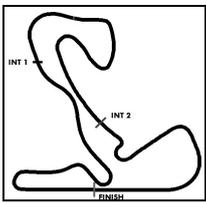
Circuit Zandvoort, Length: 4259m

Air temperature: 19.83°C

Track temperature: 35°C

Weather condition: Dry

Nr	Driver in	Day time in	Time in	Driver out	Day time out	Time out	Reason	Nett Time
90	Ezequiel Perez Companc	13:19:26.071	6:24.413	Ezequiel Perez Companc	13:20:16.189	7:14.531	Technical	50.118
84	Frank Bird	13:21:15.552	8:13.894	Frank Bird	13:22:10.762	9:09.104	Technical	55.210
33	Thierry Vermeulen	13:27:24.859	14:23.201	Thierry Vermeulen	13:27:40.304	14:38.646	Penalty	15.445
90	Ezequiel Perez Companc	13:38:13.331	25:11.673	Maximilian Götz	13:39:18.828	26:17.170		1:05.497
54	Simon Reicher	13:38:27.522	25:25.864	Norbert Siedler	13:39:34.146	26:32.488		1:06.624
27	Kim-Luis Schramm	13:38:28.066	25:26.408	Dennis Marschall	13:39:33.627	26:31.969		1:05.561
28	Salman Owega	13:38:37.550	25:35.892	Christopher Haase	13:39:55.558	26:53.900		1:18.008
69	Florian Spengler	13:38:42.296	25:40.638	Markus Winkelhock	13:39:48.003	26:46.345		1:05.707
84	Frank Bird	13:38:43.083	25:41.425	Elias Seppänen	13:39:49.055	26:47.397		1:05.972
1	Tim Zimmermann	13:40:13.916	27:12.258	Christopher Mies	13:41:19.289	28:17.631		1:05.373
15	Luca Engstler	13:40:16.230	27:14.572	Patric Niederhauser	13:41:21.234	28:19.576		1:05.004
10	Ben Green	13:40:20.142	27:18.484	Ben Green	13:41:26.106	28:24.448		1:05.964
91	Christian Engelhart	13:41:42.474	28:40.816	Christian Engelhart	13:42:48.012	29:46.354		1:05.538
22	Joel Sturm	13:41:49.166	28:47.508	Joel Sturm	13:42:54.722	29:53.064		1:05.556
48	Lorenzo Ferrari	13:41:51.540	28:49.882	Lorenzo Ferrari	13:42:58.509	29:56.851		1:06.969
14	Mick Wishofer	13:43:06.592	30:04.934	Mick Wishofer	13:44:12.028	31:10.370		1:05.436
44	Jannes Fittje	13:43:14.898	30:13.240	Jaxon Evans	13:44:21.130	31:19.472		1:06.232
63	Albert Costa Balboa	13:43:27.160	30:25.502	Jack Aitken	13:44:33.699	31:32.041		1:06.539
29	Jusuf Owega	13:44:52.012	31:50.354	Ricardo Feller	13:45:58.253	32:56.595		1:06.241
19	Arthur Rougier	13:44:54.553	31:52.895	Franck Perera	13:46:01.224	32:59.566		1:06.671
71	Maximilian Paul	13:44:55.281	31:53.623	Maximilian Paul	13:46:00.649	32:58.991		1:05.368
20	Jesse Krohn	13:46:38.110	33:36.452	Nicky Catsburg	13:47:43.809	34:42.151		1:05.699
33	Thierry Vermeulen	13:47:00.460	33:58.802	Mattia Drudi	13:48:05.867	35:04.209		1:05.407
69	Markus Winkelhock	14:00:53.707	47:52.049				Technical	
20	Nicky Catsburg	14:02:33.068	49:31.410				Technical	
10	Niklas Krütten	14:04:47.814	51:46.156				Technical	
33	Mattia Drudi	14:14:33.538	1:01:31.880					



ADAC GT Masters

Sector List Race 1



Provisional

Reg. Nr.: KNAF 0304.22.267

Saturday, June 25, 2022 13:00:00

Circuit Zandvoort, Length: 4259m

Air temperature: 19.83°C

Track temperature: 35°C

Weather condition: Wet

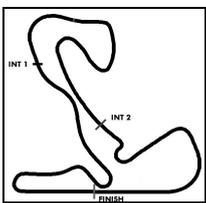
Lap	Id	Time	SE1	SP1	SE2	SP2	SE3	SP3	TSP	Lap	Id	Time	SE1	SP1	SE2	SP2	SE3	SP3	TSP
1 Zimmermann, DEU(#1) / Mies, DEU(#2)										theoretical besttime: 1:34.789									
1	1	2:51.455	59.318	146	50.499	85	1:01.638	157	102	20	2	1:35.445	32.227	229	34.268	210	28.950	247	254
2	1	1:47.009	40.608	184	36.340	207	30.061	243	177	21	2	1:35.690	32.275	231	34.466	211	28.949	248	254
3	1	1:39.824	35.301	228	34.315	210	30.208	246	207	22	2	1:35.855	32.284	231	34.743	210	28.828	249	251
4	1	1:36.474	32.973	232	34.361	209	29.140	246	229	23	2	1:35.651	32.294	231	34.513	210	28.844	249	251
5	1	1:36.207	32.905	233	34.185	210	29.117	247	230	24	2	1:35.665	32.180	232	34.523	213	28.962	247	250
6	1	1:35.776	32.656	232	34.241	210	28.879	250	232	25	2	1:35.545	32.116	232	34.621	210	28.808	249	257
7	1	1:36.041	32.641	231	34.522	209	28.878	248	236	26	2	1:35.548	32.166	231	34.633	211	28.749	248	257
8	1	1:35.742	32.616	232	34.238	209	28.888	249	244	27	2	1:35.442	32.135	232	34.584	210	28.723	249	259
9	1	1:36.177	32.626	233	34.578	210	28.973	249	252	28	2	1:35.573	32.168	231	34.645	211	28.760	248	250
10	1	1:36.645	32.957	222	34.846	209	28.842	247	252	29	2	1:35.903	32.347	231	34.626	211	28.930	249	248
11	1	1:35.633	32.336	232	34.392	209	28.905	247	248	30	2	1:35.698	32.170	231	34.603	211	28.925	248	259
12	1	1:37.676	32.451	224	35.628	206	29.597	250	250	31	2	1:35.717	32.170	232	34.601	210	28.946	249	253
13	1	1:36.269	32.821	232	34.484	210	28.964	247	240	32	2	1:36.194	32.304	232	34.780	210	29.110	249	253
14	1	1:36.080	32.434	232	34.708	208	28.938	246	251	33	2	1:35.774	32.328	232	34.556	212	28.890	249	252
15	1	1:37.143	32.813	216	35.087	208	29.243	247	254	34	2	1:36.142	32.211	233	35.024	211	28.907	248	245
16	1	1:39.558	32.466	231	34.422	208	32.670		258	35	2	1:36.343	32.214	233	34.850	212	29.279	250	252
17	2	2:45.647	1:42.714	228	34.046	208	28.887	245		36	2	1:36.037	32.377	232	34.698	210	28.962	247	252
18	2	1:34.864	32.191	229	33.968	208	28.705	246	255	37	2	1:35.871	32.189	232	34.759	211	28.923	249	258
19	2	1:34.955	32.159	229	34.071	209	28.725	246	251										

4 Schiller, DEU(#1) / Gounon, FRA(#2)										theoretical besttime: 1:45.037									
1	1	2:52.661	1:07.816	123	50.621	110	54.224	165	91	3									211
2	1	1:45.037	38.877	192	35.972	207	30.188	245	174										

10 Green, GBR(#1) / Krütten, DEU(#2)										theoretical besttime: 1:35.337									
1	1	2:53.363	1:14.439	111	51.055	94	47.869	169	108	16	1	1:40.559	32.398	233	34.688	210	33.473		248
2	1	1:48.112	40.217	191	36.989	189	30.906	249	151	17	2	2:47.519	1:43.448	231	34.966	209	29.105	249	
3	1	1:38.852	33.987	216	34.998	208	29.867	250	198	18	2	1:36.227	32.525	232	34.690	209	29.012	249	254
4	1	1:36.731	33.562	232	34.330	210	28.839	250	198	19	2	1:36.507	32.692	231	34.763	210	29.052	249	258
5	1	1:36.215	32.929	233	34.366	209	28.920	250	206	20	2	1:36.223	32.537	232	34.688	210	28.998	249	257
6	1	1:36.279	33.046	232	34.437	209	28.796	251	204	21	2	1:36.420	32.463	232	34.801	210	29.156	248	254
7	1	1:38.355	32.656	233	34.887	209	30.812	250	224	22	2	1:36.961	32.804	232	34.996	210	29.161	250	258
8	1	1:35.932	32.540	233	34.626	210	28.766	250	230	23	2	1:37.462	32.567	232	35.558	208	29.337	247	248
9	1	1:36.380	32.261	233	35.131	209	28.988	250	246	24	2	1:36.571	32.526	233	35.043	210	29.002	249	252
10	1	1:35.689	32.438	233	34.505	209	28.746	250	242	25	2	1:36.912	32.939	229	34.906	209	29.067	249	254
11	1	1:36.098	32.353	233	34.583	209	29.162	249	252	26	2	1:36.391	32.392	233	34.956	210	29.043	249	252
12	1	1:37.092	33.204	233	34.977	209	28.911	250	243	27	2	1:36.783	32.536	233	35.067	210	29.180	248	246
13	1	1:37.245	32.928	231	34.917	209	29.400	249	250	28	2	1:37.443	32.531	232	35.181	206	29.731	247	244
14	1	1:36.634	32.599	233	34.942	210	29.093	250	251	29	2	1:36.778	32.651	232	34.991	208	29.136	250	247
15	1	1:36.389	32.496	234	34.788	210	29.105	249	250	30	2	2:19.526	32.780	232	37.893	126	1:08.853		248

14 Wishofer, AUT(#1) / Lappalainen, FIN(#2)										theoretical besttime: 1:34.633									
1	1	2:50.152	54.521	103	51.160	110	1:04.471	156	141	20	2	1:35.918	32.528	229	34.518	210	28.872	244	241
2	1	1:43.395	37.516	213	35.500	208	30.379	244	193	21	2	1:36.132	32.597	231	34.545	209	28.990	246	245
3	1	1:37.110	34.082	229	34.141	208	28.887	246	201	22	2	1:36.040	32.456	229	34.540	210	29.044	247	247
4	1	1:35.982	33.289	229	34.017	209	28.676	246	214	23	2	1:35.947	32.418	230	34.526	209	29.003	250	249
5	1	1:35.261	32.825	227	33.843	208	28.593	246	214	24	2	1:36.049	32.597	227	34.573	210	28.879	251	252
6	1	1:35.078	32.504	231	33.931	210	28.643	246	225	25	2	1:36.379	32.632	232	34.775	210	28.972	247	255
7	1	1:35.145	32.477	229	33.999	210	28.669	246	240	26	2	1:35.782	32.406	228	34.541	211	28.835	247	250
8	1	1:35.393	32.374	231	34.226	209	28.793	246	239	27	2	1:36.117	32.425	232	34.668	210	29.024	249	242
9	1	1:35.116	32.381	229	34.099	209	28.636	244	239	28	2	1:36.421	32.645	230	34.722	211	29.054	246	246
10	1	1:35.430	32.404	230	34.186	209	28.840	246	244	29	2	1:36.136	32.415	227	34.766	209	28.955	247	255
11	1	1:35.745	32.707	227	34.229	209	28.809	246	245	30	2	1:36.331	32.418	230	34.712	210	29.201	245	249
12	1	1:35.494	32.512	231	34.216	209	28.766	247	237	31	2	1:36.408	32.435	228	34.778	210	29.195	247	249
13	1	1:35.288	32.303	231	34.185	210	28.800	247	248	32	2	1:36.076	32.435	228	34.671	210	28.970	245	253
14	1	1:35.161	32.197	231	34.181	211	28.783	247	258	33	2	1:36.191	32.431	227	34.803	210	28.957	247	251
15	1	1:35.237	32.240	231	34.288	210	28.709	246	257	34	2	1:36.065	32.382	232	34.732	210	28.951	247	257
16	1	1:35.261	32.236	231	34.180	210	28.845	244	256	35	2	1:36.100	32.372	230	34.740	210	28.988	250	253
17	1	1:35.579	32.318	233	34.506	210	28.755	247	251	36	2	1:35.959	32.414	228	34.624	211	28.921	247	257
18	1	1:40.595	33.198	219	34.667	211	32.730		249	37	2	1:36.622	32.473	231	35.079	209	29.070	248	250
19	2	2:47.111	1:43.364	230	34.615	209	29.132	243											





ADAC GT Masters

Sector List Race 1



Provisional

Circuit Zandvoort, Length: 4259m

Air temperature: 19.83°C

Track temperature: 35°C

Weather condition: Wet

Reg. Nr.: KNAF 0304.22.267

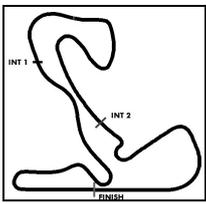
Saturday, June 25, 2022 13:00:00

Lap	Id	Time	SE1	SP1	SE2	SP2	SE3	SP3	TSP	Lap	Id	Time	SE1	SP1	SE2	SP2	SE3	SP3	TSP
15 Engstler, DEU(#1) / Niederhauser, CHE(#2)										theoretical besttime: 1:34.898									
1	1	2:52.902	1:09.586	142	50.982	104	52.334	166	97	20	2	1:36.106	32.626	229	34.508	209	28.972	247	250
2	1	1:46.577	39.500	192	36.402	209	30.675	244	167	21	2	1:36.159	32.549	231	34.635	209	28.975	248	249
3	1	1:40.185	35.285	220	34.842	208	30.058	245	194	22	2	1:36.165	32.671	217	34.659	210	28.835	248	251
4	1	1:36.460	33.472	230	33.967	208	29.021	247	206	23	2	1:36.181	32.346	231	34.666	211	29.169	247	252
5	1	1:36.295	32.748	230	34.332	206	29.215	246	214	24	2	1:36.259	32.440	230	34.651	211	29.168	247	250
6	1	1:35.258	32.340	230	34.089	209	28.829	247	230	25	2	1:36.069	32.340	232	34.787	210	28.942	249	250
7	1	1:36.018	32.523	230	34.442	210	29.053	246	235	26	2	1:36.056	32.200	232	34.865	210	28.991	248	251
8	1	1:35.997	32.509	231	34.535	209	28.953	246	236	27	2	1:35.950	32.265	231	34.721	210	28.964	248	251
9	1	1:35.872	32.532	229	34.376	210	28.964	248	239	28	2	1:36.326	32.605	231	34.728	211	28.993	247	255
10	1	1:36.172	32.662	230	34.626	210	28.884	248	247	29	2	1:38.340	32.553	230	34.551	212	31.236	244	258
11	1	1:35.782	32.490	229	34.413	209	28.879	247	245	30	2	1:36.162	32.506	229	34.693	209	28.963	246	254
12	1	1:37.818	32.460	229	35.635	210	29.723	247	251	31	2	1:35.675	32.249	230	34.481	209	28.945	245	253
13	1	1:38.742	32.973	224	35.462	206	30.307	246	236	32	2	1:35.767	32.272	230	34.764	208	28.731	246	255
14	1	1:36.448	32.616	229	34.913	210	28.919	247	249	33	2	1:36.685	32.646	230	34.930	208	29.109	245	251
15	1	1:36.009	32.452	228	34.623	209	28.934	247	255	34	2	1:36.433	32.551	230	35.048	208	28.834	245	255
16	1	1:39.481	32.397	229	34.780	208	32.304		259	35	2	1:36.633	32.677	229	34.962	209	28.994	246	251
17	2	2:45.854	1:42.675	229	34.358	209	28.821	246		36	2	1:36.715	32.475	230	34.972	209	29.268	244	254
18	2	1:35.740	32.508	229	34.307	209	28.925	246	252	37	2	1:37.750	32.693	230	35.487	208	29.570	242	252
19	2	1:35.928	32.286	229	34.556	210	29.086	247	254										

Lap	Id	Time	SE1	SP1	SE2	SP2	SE3	SP3	TSP	Lap	Id	Time	SE1	SP1	SE2	SP2	SE3	SP3	TSP
19 Rougier, FRA(#1) / Perera, FRA(#2)										theoretical besttime: 1:34.725									
1	1	2:51.517	1:02.394	104	50.264	114	58.859	161	96	20	2	2:48.951	1:44.838	219	34.936	210	29.177	249	
2	1	1:44.846	39.013	199	35.630	208	30.203	245	180	21	2	1:36.402	32.599	226	34.888	210	28.915	249	249
3	1	1:39.691	34.146	219	35.744	209	29.801	247	196	22	2	1:36.071	32.480	228	34.687	210	28.904	249	243
4	1	1:36.838	33.424	220	34.371	210	29.043	249	226	23	2	1:35.428	32.111	231	34.599	210	28.718	249	254
5	1	1:35.957	32.916	231	34.113	210	28.928	247	222	24	2	1:35.635	32.245	228	34.578	211	28.812	248	245
6	1	1:35.771	32.532	232	34.027	210	29.212	249	232	25	2	1:35.646	32.298	231	34.493	210	28.855	250	255
7	1	1:35.351	32.620	219	34.100	209	28.631	249	233	26	2	1:35.601	32.071	229	34.752	210	28.778	249	256
8	1	1:35.156	32.356	232	34.051	210	28.749	249	238	27	2	1:35.421	32.125	231	34.480	211	28.816	249	254
9	1	1:35.327	32.512	230	34.109	209	28.706	249	244	28	2	1:35.594	32.110	229	34.628	211	28.856	249	253
10	1	1:35.318	32.248	232	34.260	210	28.810	249	247	29	2	1:35.765	32.170	228	34.837	210	28.758	250	250
11	1	1:35.598	32.268	232	34.426	209	28.904	249	250	30	2	1:35.861	32.188	230	34.794	211	28.879	250	255
12	1	1:35.668	32.358	231	34.329	210	28.981	248	250	31	2	1:35.771	32.147	231	34.669	210	28.955	249	254
13	1	1:36.020	32.539	230	34.450	209	29.031	247	244	32	2	1:36.069	32.196	230	35.014	210	28.859	250	252
14	1	1:35.802	32.432	231	34.339	210	29.031	249	248	33	2	1:35.924	32.213	230	34.773	210	28.938	249	258
15	1	1:36.356	32.550	231	34.699	209	29.107	247	244	34	2	1:36.101	32.185	231	35.076	211	28.840	250	252
16	1	1:36.410	32.615	231	34.793	210	29.002	247	243	35	2	1:36.348	32.135	226	35.143	212	29.070	250	250
17	1	1:36.709	32.686	219	34.798	210	29.225	249	248	36	2	1:35.730	32.067	231	34.745	210	28.918	249	252
18	1	1:36.442	32.571	229	34.724	210	29.147	248	248	37	2	1:36.198	32.117	229	35.122	210	28.959	249	257
19	1	1:39.636	32.525	231	34.493	210	32.618		245										

Lap	Id	Time	SE1	SP1	SE2	SP2	SE3	SP3	TSP	Lap	Id	Time	SE1	SP1	SE2	SP2	SE3	SP3	TSP
20 Krohn, FIN(#1) / Catsburg, NLD(#2)										theoretical besttime: 1:34.915									
1	1	2:53.196	1:13.024	121	50.866	98	49.306	166	75	16	1	1:36.156	32.488	224	34.857	211	28.811	251	235
2	1	1:45.909	39.421	190	36.490	210	29.998	249	162	17	1	1:35.959	32.300	234	34.651	212	29.008	251	248
3	1	1:38.448	34.287	231	34.152	210	30.009	253	201	18	1	1:36.483	32.857	233	34.631	211	28.995	251	244
4	1	1:36.583	33.135	235	34.439	211	29.009	253	197	19	1	1:35.652	32.415	233	34.621	212	28.616	251	246
5	1	1:36.300	32.835	235	34.487	212	28.978	252	221	20	1	1:39.343	32.183	235	34.696	210	32.464		247
6	1	1:35.944	32.488	235	34.540	211	28.916	251	223	21	2	2:47.242	1:43.300	233	34.838	211	29.104	250	
7	1	1:36.017	32.349	230	34.758	211	28.910	250	234	22	2	1:36.333	32.516	234	34.837	210	28.980	250	240
8	1	1:35.620	32.369	234	34.504	211	28.747	252	236	23	2	1:36.175	32.486	233	34.820	213	28.869	250	240
9	1	1:36.254	32.687	234	34.734	211	28.833	251	236	24	2	1:36.164	32.420	234	34.788	211	28.956	250	250
10	1	1:35.868	32.676	233	34.612	210	28.580	251	239	25	2	1:36.174	32.457	234	34.829	210	28.888	251	247
11	1	1:35.625	32.245	235	34.681	211	28.699	252	239	26	2	1:36.034	32.393	234	34.887	211	28.754	251	246
12	1	1:38.826	32.411	233	36.877	208	29.538	249	240	27	2	1:35.922	32.329	234	34.836	211	28.757	250	251
13	1	1:36.822	33.109	226	34.846	212	28.867	253	245	28	2	1:36.341	32.758	233	34.732	211	28.851	250	248
14	1	1:35.906	32.299	235	34.820	213	28.787	253	241	29	2	1:54.571	32.526	233	34.938	213	47.107		246
15	1	1:36.985	32.654	219	35.270	210	29.061	253	239										





ADAC GT Masters

Sector List Race 1



Provisional

Circuit Zandvoort, Length: 4259m

Air temperature: 19.83°C

Track temperature: 35°C

Weather condition: Wet

Reg. Nr.: KNAF 0304.22.267

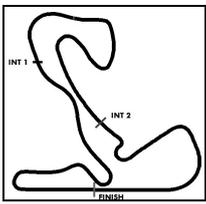
Saturday, June 25, 2022 13:00:00

Lap	Id	Time	SE1	SP1	SE2	SP2	SE3	SP3	TSP	Lap	Id	Time	SE1	SP1	SE2	SP2	SE3	SP3	TSP
22	Sturm, DEU(#1) / Müller, DEU(#2)									theoretical besttime: 1:35.267									
1	1	2:53.459	1:13.514	121	51.037	91	48.908	170	90	20	2	1:36.268	32.539	227	34.653	210	29.076	246	249
2	1	1:46.054	39.335	188	36.703	210	30.016	248	170	21	2	1:35.970	32.390	227	34.628	211	28.952	248	253
3	1	1:38.902	34.631	213	34.513	211	29.758	249	213	22	2	1:37.104	33.299	210	34.877	211	28.928	249	244
4	1	1:36.739	33.191	215	34.473	211	29.075	249	230	23	2	1:36.384	32.545	222	34.842	213	28.997	249	258
5	1	1:36.033	32.823	217	34.304	211	28.906	249	229	24	2	1:36.281	32.442	225	34.728	210	29.111	249	256
6	1	1:35.872	32.725	223	34.265	211	28.882	249	236	25	2	1:36.825	32.885	224	34.930	210	29.010	248	255
7	1	1:36.084	32.572	214	34.676	210	28.836	249	239	26	2	1:36.439	32.561	229	34.757	211	29.121	247	252
8	1	1:35.794	32.480	223	34.425	211	28.889	249	243	27	2	1:36.467	32.538	230	34.842	212	29.087	247	248
9	1	1:36.015	32.399	227	34.608	211	29.008	250	248	28	2	1:36.346	32.756	231	34.721	211	28.869	248	256
10	1	1:35.844	32.547	220	34.610	211	28.687	249	246	29	2	1:36.765	32.369	230	34.657	211	29.739	247	255
11	1	1:35.720	32.418	228	34.468	211	28.834	249	248	30	2	1:36.417	32.605	226	34.802	211	29.010	249	252
12	1	1:37.663	32.772	224	35.427	210	29.464	248	254	31	2	1:36.724	32.520	225	35.007	210	29.197	247	247
13	1	1:36.212	32.487	226	34.692	211	29.033	249	246	32	2	1:36.372	32.402	232	34.916	210	29.054	247	251
14	1	1:36.020	32.315	229	34.710	211	28.995	248	242	33	2	1:36.614	32.749	230	34.832	211	29.033	247	253
15	1	1:36.513	32.936	230	34.557	210	29.020	247	245	34	2	1:36.248	32.451	232	34.804	211	28.993	246	253
16	1	1:36.328	32.542	229	34.682	210	29.104	247	251	35	2	1:36.425	32.441	231	34.884	211	29.100	247	250
17	1	1:39.745	32.536	232	34.524	210	32.685		246	36	2	1:36.332	32.616	232	34.685	210	29.031	247	246
18	2	2:47.736	1:43.725	210	34.784	210	29.227	246		37	2	1:37.209	32.588	230	35.042	211	29.579	247	248
19	2	1:36.459	32.534	218	34.720	210	29.205	246	254										

Lap	Id	Time	SE1	SP1	SE2	SP2	SE3	SP3	TSP	Lap	Id	Time	SE1	SP1	SE2	SP2	SE3	SP3	TSP
27	Schramm, DEU(#1) / Marschall, DEU(#2)									theoretical besttime: 1:35.099									
1	1	2:51.047	1:00.358	134	49.958	88	1:00.731	159	101	20	2	1:35.754	32.584	228	34.291	208	28.879	245	254
2	1	1:44.114	38.433	211	35.523	207	30.158	246	177	21	2	1:35.986	32.581	228	34.456	208	28.949	244	252
3	1	1:40.409	34.293	200	36.318	207	29.798	247	202	22	2	1:35.747	32.426	228	34.328	208	28.993	245	255
4	1	1:36.077	32.839	229	34.219	208	29.019	245	241	23	2	1:35.863	32.516	228	34.342	208	29.005	245	253
5	1	1:35.885	32.640	228	34.238	207	29.007	245	231	24	2	1:35.849	32.472	229	34.386	208	28.991	245	254
6	1	1:35.401	32.514	229	34.067	206	28.820	247	232	25	2	1:35.675	32.491	228	34.339	209	28.845	246	255
7	1	1:35.475	32.477	228	34.079	207	28.919	245	232	26	2	1:35.588	32.330	229	34.300	209	28.958	245	256
8	1	1:35.386	32.356	228	34.101	207	28.929	245	238	27	2	1:35.678	32.392	229	34.462	208	28.824	245	256
9	1	1:35.475	32.286	228	34.282	207	28.907	246	250	28	2	1:35.552	32.335	227	34.388	208	28.829	245	256
10	1	1:35.520	32.415	229	34.263	207	28.842	245	249	29	2	1:35.871	32.382	228	34.580	208	28.909	245	257
11	1	1:35.620	32.377	228	34.348	208	28.895	246	249	30	2	1:35.694	32.379	228	34.359	210	28.956	246	257
12	1	1:35.612	32.323	229	34.387	208	28.902	246	254	31	2	1:35.848	32.510	229	34.416	209	28.922	245	257
13	1	1:35.931	32.340	228	34.496	208	29.095	246	255	32	2	1:35.982	32.510	229	34.451	209	29.021	247	257
14	1	1:36.081	32.429	229	34.516	208	29.136	246	255	33	2	1:35.812	32.386	229	34.475	209	28.951	245	255
15	1	1:39.885	32.596	229	34.597	208	32.692		252	34	2	1:35.523	32.360	229	34.417	209	28.746	245	257
16	2	2:46.502	1:43.330	228	34.208	208	28.964	244		35	2	1:35.700	32.345	230	34.525	208	28.830	246	258
17	2	1:35.703	32.460	227	34.238	208	29.005	245	254	36	2	1:35.895	32.521	228	34.553	209	28.821	247	256
18	2	1:35.502	32.377	228	34.168	209	28.957	245	257	37	2	1:36.092	32.346	229	34.756	208	28.990	242	255
19	2	1:35.772	32.462	228	34.239	209	29.071	245	257										

Lap	Id	Time	SE1	SP1	SE2	SP2	SE3	SP3	TSP	Lap	Id	Time	SE1	SP1	SE2	SP2	SE3	SP3	TSP
28	Owega, DEU(#1) / Haase, DEU(#2)									theoretical besttime: 1:35.047									
1	1	2:51.772	1:04.878	116	50.127	142	56.767	161	76	20	2	1:35.539	32.249	228	34.380	209	28.910	245	254
2	1	1:44.961	38.954	193	35.885	205	30.122	244	174	21	2	1:41.385	32.123	229	34.190	209	35.072	228	255
3	1	1:39.682	34.147	230	35.750	209	29.785	246	201	22	2	1:35.831	32.699	228	34.317	209	28.815	245	243
4	1	1:36.984	33.182	222	34.761	209	29.041	247	221	23	2	1:35.512	32.297	229	34.140	208	29.075	245	256
5	1	1:36.202	32.845	231	34.342	208	29.015	245	235	24	2	1:35.380	32.343	229	34.175	209	28.862	246	257
6	1	1:35.747	32.530	229	34.227	206	28.990	246	245	25	2	1:35.502	32.236	228	34.299	208	28.967	246	256
7	1	1:35.747	32.454	209	34.432	207	28.861	246	251	26	2	1:35.333	32.176	229	34.223	209	28.934	245	258
8	1	1:36.129	32.617	230	34.431	207	29.081	245	252	27	2	1:35.588	32.256	229	34.359	209	28.973	246	254
9	1	1:35.817	32.490	228	34.284	208	29.043	245	255	28	2	1:37.652	32.262	230	34.834	208	30.556	245	253
10	1	1:35.655	32.580	230	34.285	207	28.790	245	250	29	2	1:36.485	32.592	229	34.713	208	29.180	247	250
11	1	1:36.131	32.369	230	34.515	206	29.247	246	255	30	2	1:37.833	32.445	227	36.074	206	29.314	245	253
12	1	1:38.893	32.811	228	36.814	209	29.268	245	246	31	2	1:35.837	32.397	228	34.382	208	29.058	245	253
13	1	1:36.186	32.363	230	34.670	209	29.153	245	250	32	2	1:35.798	32.246	229	34.560	207	28.992	246	255
14	1	1:36.181	32.497	230	34.572	208	29.112	245	254	33	2	1:35.556	32.242	228	34.407	209	28.907	245	255
15	1	1:41.250	33.510	230	34.841	209	32.899		248	34	2	1:35.618	32.237	230	34.394	209	28.987	245	252
16	2	3:00.583	1:56.721	225	34.763	206	29.099	245		35	2	1:35.882	32.288	230	34.621	208	28.973	245	256
17	2	1:36.139	32.643	226	34.459	208	29.037	245	251	36	2	1:36.261	32.338	231	34.585	209	29.338	247	253
18	2	1:35.264	32.233	228	34.179	208	28.852	246	257	37	2	1:36.024	32.535	229	34.533	207	28.956	246	247
19	2	1:35.177	32.117	228	34.240	207	28.820	246	257										





ADAC GT Masters

Sector List Race 1



Provisional

Circuit Zandvoort, Length: 4259m

Air temperature: 19.83°C

Track temperature: 35°C

Weather condition: Wet

Reg. Nr.: KNAF 0304.22.267

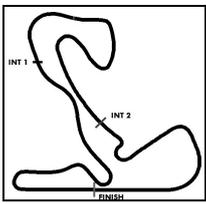
Saturday, June 25, 2022 13:00:00

Lap	Id	Time	SE1	SP1	SE2	SP2	SE3	SP3	TSP	Lap	Id	Time	SE1	SP1	SE2	SP2	SE3	SP3	TSP
29 Owega, DEU(#1) / Feller, CHE(#2)										theoretical besttime: 1:34.831									
1	1	2:50.864	57.414	131	50.777	85	1:02.673	156	104	20	2	2:47.240	1:43.542	229	34.468	209	29.230	246	
2	1	1:43.916	37.686	209	36.092	208	30.138	245	178	21	2	1:35.701	32.461	229	34.388	209	28.852	246	255
3	1	1:40.642	34.470	193	36.321	206	29.851	245	198	22	2	1:35.580	32.336	230	34.461	209	28.783	246	255
4	1	1:37.194	33.846	231	34.306	208	29.042	246	215	23	2	1:35.683	32.274	230	34.528	210	28.881	246	258
5	1	1:35.806	32.727	230	34.143	208	28.936	246	234	24	2	1:35.887	32.285	231	34.729	210	28.873	247	258
6	1	1:35.903	32.532	230	34.145	208	29.226	246	233	25	2	1:35.500	32.263	231	34.459	210	28.778	247	259
7	1	1:35.269	32.576	225	34.016	208	28.677	246	232	26	2	1:35.920	32.316	230	34.864	210	28.740	247	256
8	1	1:35.081	32.308	230	34.035	208	28.738	247	244	27	2	1:35.479	32.226	230	34.447	210	28.806	247	255
9	1	1:35.194	32.299	230	34.141	208	28.754	247	242	28	2	1:35.414	32.146	231	34.458	210	28.810	248	260
10	1	1:35.406	32.366	231	34.272	209	28.768	247	248	29	2	1:35.891	32.318	231	34.904	209	28.669	248	257
11	1	1:35.564	32.458	230	34.365	209	28.741	247	245	30	2	1:35.888	32.292	232	34.634	210	28.962	248	255
12	1	1:35.695	32.315	230	34.434	209	28.946	247	251	31	2	1:36.191	32.311	231	34.689	208	29.191	246	258
13	1	1:35.848	32.474	230	34.382	209	28.992	248	247	32	2	1:36.375	32.608	231	34.756	209	29.011	247	255
14	1	1:36.013	32.378	231	34.651	208	28.984	248	251	33	2	1:36.035	32.451	230	34.761	209	28.823	247	251
15	1	1:36.369	32.618	230	34.704	209	29.047	246	237	34	2	1:35.872	32.314	231	34.729	210	28.829	247	255
16	1	1:35.998	32.490	230	34.355	208	29.153	245	243	35	2	1:35.924	32.275	231	34.754	209	28.895	247	256
17	1	1:36.241	32.892	229	34.419	208	28.930	246	248	36	2	1:35.896	32.373	231	34.696	209	28.827	246	252
18	1	1:35.858	32.479	229	34.438	210	28.941	246	246	37	2	1:36.239	32.403	230	34.799	210	29.037	246	255
19	1	1:39.099	32.475	229	34.335	208	32.289		246										

Lap	Id	Time	SE1	SP1	SE2	SP2	SE3	SP3	TSP	Lap	Id	Time	SE1	SP1	SE2	SP2	SE3	SP3	TSP
33 Vermeulen, NLD(#1) / Drudi, ITA(#2)										theoretical besttime: 1:35.019									
1	1	2:52.621	1:08.639	135	50.771	114	53.211	163	71	19	1	1:35.615	32.238	231	34.455	210	28.922	246	252
2	1	1:45.247	38.794	179	36.432	209	30.021	247	175	20	1	1:44.251	32.153	230	34.492	209	37.606		254
3	1	1:41.006	36.549	222	34.809	209	29.648	246	199	21	2	2:46.396	1:43.008	228	34.315	208	29.073	245	
4	1	1:36.827	32.957	220	34.684	210	29.186	246	230	22	2	1:36.424	32.496	230	35.010	209	28.918	246	253
5	1	1:37.047	32.523	227	34.961	207	29.563	248	237	23	2	1:36.003	32.647	229	34.388	209	28.968	246	251
6	1	1:36.184	32.710	230	34.244	209	29.230	246	207	24	2	1:35.317	32.207	230	34.309	209	28.801	246	255
7	1	1:36.847	32.281	231	35.016	209	29.550	245	241	25	2	1:35.571	32.201	230	34.360	209	29.010	247	252
8	1	1:38.892	32.327	230	34.374	209	32.191		254	26	2	1:35.493	32.175	230	34.438	209	28.880	246	257
9	1	1:55.818	52.633	230	34.236	207	28.949	245		27	2	1:35.537	32.243	230	34.450	209	28.844	246	253
10	1	1:35.205	32.174	231	34.127	207	28.904	246	247	28	2	1:35.704	32.271	230	34.450	210	28.983	246	252
11	1	1:35.644	32.183	230	34.364	208	29.097	245	254	29	2	1:35.526	32.319	230	34.423	209	28.784	248	254
12	1	1:35.346	32.282	230	34.191	209	28.873	246	253	30	2	1:36.078	32.288	230	34.813	211	28.977	248	257
13	1	1:35.615	32.305	230	34.252	209	29.058	245	252	31	2	1:35.907	32.330	231	34.664	210	28.913	246	257
14	1	1:35.477	32.303	230	34.266	209	28.908	246	255	32	2	1:35.959	32.302	230	34.682	209	28.975	247	252
15	1	1:35.618	32.154	231	34.515	208	28.949	246	253	33	2	1:36.456	32.338	231	35.063	209	29.055	246	255
16	1	1:35.318	32.108	231	34.406	209	28.804	246	252	34	2	1:36.279	32.451	231	34.861	209	28.967	246	252
17	1	1:35.622	32.292	231	34.368	208	28.962	246	252	35	2	1:36.050	32.319	231	34.753	209	28.978	247	255
18	1	1:36.072	32.342	230	34.652	207	29.078	246	250	36	2	2:24.363	32.343	222	52.665	95	59.355		255

Lap	Id	Time	SE1	SP1	SE2	SP2	SE3	SP3	TSP	Lap	Id	Time	SE1	SP1	SE2	SP2	SE3	SP3	TSP
44 Fittje, DEU(#1) / Evans, NZL(#2)										theoretical besttime: 1:34.859									
1	1	2:50.482	55.388	121	51.148	110	1:03.946	156	138	20	2	1:36.274	32.559	230	34.781	210	28.934	245	251
2	1	1:43.533	37.632	204	35.707	206	30.194	244	177	21	2	1:35.928	32.444	232	34.561	210	28.923	246	254
3	1	1:38.250	34.568	217	34.628	207	29.054	244	206	22	2	1:35.811	32.458	230	34.531	210	28.822	246	254
4	1	1:36.285	33.171	227	34.307	210	28.807	244	209	23	2	1:35.832	32.540	231	34.481	210	28.811	249	256
5	1	1:35.506	32.852	231	33.933	207	28.721	243	212	24	2	1:35.845	32.424	231	34.492	209	28.929	248	260
6	1	1:35.558	32.528	232	34.210	208	28.820	244	230	25	2	1:35.985	32.572	231	34.648	209	28.765	247	258
7	1	1:35.699	32.633	231	34.248	208	28.818	244	228	26	2	1:35.432	32.284	231	34.428	208	28.720	246	255
8	1	1:35.558	32.495	230	34.199	206	28.864	245	241	27	2	1:35.922	32.376	230	34.662	209	28.884	246	256
9	1	1:35.703	32.389	231	34.354	208	28.960	243	248	28	2	1:35.713	32.370	231	34.609	210	28.734	246	257
10	1	1:35.632	32.471	232	34.314	208	28.847	246	244	29	2	1:35.697	32.309	231	34.666	210	28.722	245	258
11	1	1:35.758	32.402	232	34.451	207	28.905	244	248	30	2	1:35.964	32.535	231	34.787	210	28.642	247	258
12	1	1:35.753	32.428	232	34.492	208	28.833	245	249	31	2	1:36.142	32.384	231	34.861	208	28.897	246	255
13	1	1:35.885	32.497	231	34.452	209	28.936	246	248	32	2	1:35.942	32.379	232	34.725	208	28.838	249	258
14	1	1:36.212	32.527	231	34.613	208	29.072	246	252	33	2	1:36.204	32.398	232	34.821	209	28.985	246	260
15	1	1:36.325	32.617	230	34.736	208	28.972	245	250	34	2	1:36.062	32.376	232	34.784	208	28.902	246	257
16	1	1:36.158	32.616	230	34.585	208	28.957	245	249	35	2	1:36.374	32.403	231	35.190	209	28.781	245	257
17	1	1:36.049	32.456	232	34.622	208	28.971	246	251	36	2	1:35.955	32.384	232	34.804	209	28.767	246	258
18	1	1:40.369	32.505	231	34.811	209	33.053		254	37	2	1:36.133	32.373	231	34.864	210	28.896	245	258
19	2	2:48.715	1:44.606	207	35.051	208	29.058	246											





ADAC GT Masters

Sector List Race 1



Provisional

Circuit Zandvoort, Length: 4259m

Air temperature: 19.83°C

Track temperature: 35°C

Weather condition: Wet

Reg. Nr.: KNAF 0304.22.267

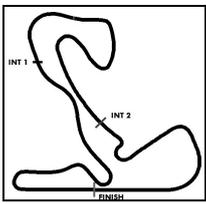
Saturday, June 25, 2022 13:00:00

Lap	Id	Time	SE1	SP1	SE2	SP2	SE3	SP3	TSP	Lap	Id	Time	SE1	SP1	SE2	SP2	SE3	SP3	TSP
48	Ferrari, ITA(#1) / Marciello, CHE(#2)									theoretical besttime: 1:34.997									
1	1	2:52.816	1:10.595	125	51.104	131	51.117	165	72	20	2	1:35.688	32.450	230	34.381	210	28.857	249	246
2	1	1:48.200	40.501	182	37.007	210	30.692	245	160	21	2	1:36.598	32.462	231	34.628	210	29.508	247	241
3	1	1:39.201	34.233	213	34.781	209	30.187	247	202	22	2	1:36.175	32.307	231	34.694	210	29.174	248	255
4	1	1:36.487	33.247	230	34.238	209	29.002	249	202	23	2	1:36.035	32.262	231	34.777	211	28.996	249	254
5	1	1:36.248	32.963	229	34.076	210	29.209	249	214	24	2	1:36.471	32.449	230	34.892	210	29.130	249	253
6	1	1:36.264	33.120	229	34.155	209	28.989	249	205	25	2	1:36.410	32.476	230	34.654	210	29.280	248	256
7	1	1:36.945	32.822	231	34.729	208	29.394	248	226	26	2	1:36.347	32.408	230	34.745	211	29.194	249	257
8	1	1:35.620	32.611	229	34.295	209	28.714	247	239	27	2	1:36.362	32.493	229	34.678	209	29.191	247	251
9	1	1:35.224	32.292	230	34.176	209	28.756	247	238	28	2	1:36.645	32.637	227	34.851	210	29.157	247	253
10	1	1:35.454	32.285	230	34.338	209	28.831	247	253	29	2	1:36.412	32.323	230	34.475	211	29.614	248	255
11	1	1:35.524	32.335	229	34.261	209	28.928	249	244	30	2	1:36.620	32.602	230	34.841	210	29.177	247	242
12	1	1:37.039	32.486	229	34.909	211	29.644	248	249	31	2	1:36.494	32.365	229	34.832	209	29.297	248	255
13	1	1:37.047	33.090	230	35.054	210	28.903	249	233	32	2	1:36.528	32.402	230	34.888	209	29.238	249	248
14	1	1:35.855	32.458	230	34.465	210	28.932	249	246	33	2	1:37.330	32.955	229	35.024	210	29.351	246	258
15	1	1:36.917	32.792	228	35.067	210	29.058	249	248	34	2	1:38.402	33.205	210	35.492	208	29.705	245	252
16	1	1:36.936	33.005	230	35.005	209	28.926	249	254	35	2	1:38.661	33.234	227	35.330	209	30.097	244	237
17	1	1:39.560	32.397	229	34.639	209	32.524	243	243	36	2	1:39.059	33.743	222	35.577	208	29.739	244	231
18	2	2:48.348	1:45.001	228	34.202	209	29.145	246		37	2	1:39.821	33.912	216	35.652	208	30.257	241	227
19	2	1:35.458	32.207	229	34.354	209	28.897	249	257										

Lap	Id	Time	SE1	SP1	SE2	SP2	SE3	SP3	TSP	Lap	Id	Time	SE1	SP1	SE2	SP2	SE3	SP3	TSP
54	Reicher, AUT(#1) / Siedler, AUT(#2)									theoretical besttime: 1:35.004									
1	1	2:50.791	58.327	151	50.713	93	1:01.751	156	94	20	2	1:35.476	32.349	230	34.383	211	28.744	247	256
2	1	1:43.555	37.556	208	35.917	208	30.082	244	184	21	2	1:35.564	32.333	231	34.489	209	28.742	248	256
3	1	1:40.308	34.789	192	35.997	207	29.522	244	202	22	2	1:35.924	32.491	231	34.490	210	28.943	247	251
4	1	1:36.319	33.205	230	34.209	209	28.905	245	221	23	2	1:35.746	32.465	230	34.415	210	28.866	248	258
5	1	1:35.778	32.645	230	34.196	209	28.937	245	247	24	2	1:36.037	32.637	230	34.435	210	28.965	247	257
6	1	1:35.530	32.560	230	34.115	209	28.855	246	244	25	2	1:35.796	32.391	230	34.389	210	29.016	247	255
7	1	1:35.270	32.429	230	34.112	209	28.729	247	250	26	2	1:35.478	32.304	231	34.297	210	28.877	248	252
8	1	1:35.490	32.396	231	34.187	209	28.907	246	255	27	2	1:35.865	32.300	230	34.587	211	28.978	247	255
9	1	1:35.418	32.328	230	34.263	208	28.827	246	251	28	2	1:35.564	32.177	231	34.453	210	28.934	247	259
10	1	1:35.478	32.303	231	34.238	209	28.937	246	252	29	2	1:35.869	32.347	230	34.603	210	28.919	249	253
11	1	1:35.498	32.375	231	34.267	210	28.856	246	254	30	2	1:35.804	32.357	231	34.464	212	28.983	248	252
12	1	1:35.674	32.471	230	34.328	210	28.875	246	253	31	2	1:35.803	32.409	231	34.480	210	28.914	248	257
13	1	1:35.836	32.528	230	34.356	209	28.952	246	252	32	2	1:35.838	32.293	232	34.591	210	28.954	248	255
14	1	1:36.303	32.494	230	34.501	210	29.308	245	251	33	2	1:35.952	32.324	231	34.678	210	28.950	247	255
15	1	1:40.106	32.859	231	34.566	209	32.681		254	34	2	1:35.722	32.190	230	34.636	210	28.896	247	255
16	2	2:48.034	1:44.723	225	34.428	210	28.883	246		35	2	1:35.635	32.179	231	34.578	210	28.878	247	258
17	2	1:35.316	32.219	229	34.178	210	28.919	246	254	36	2	1:35.786	32.266	231	34.683	210	28.837	249	258
18	2	1:35.466	32.347	230	34.272	210	28.847	246	251	37	2	1:35.728	32.312	230	34.607	210	28.809	249	257
19	2	1:36.242	32.938	222	34.589	210	28.715	247	257										

Lap	Id	Time	SE1	SP1	SE2	SP2	SE3	SP3	TSP	Lap	Id	Time	SE1	SP1	SE2	SP2	SE3	SP3	TSP
63	Costa Balboa, ESP(#1) / Aitken, GBR(#2)									theoretical besttime: 1:34.976									
1	1	2:51.662	1:06.875	118	50.035	128	54.752	169	77	20	2	1:35.777	32.244	232	34.553	211	28.980	250	250
2	1	1:44.141	38.398	201	35.449	210	30.294	246	190	21	2	1:36.213	32.284	233	34.905	209	29.024	250	255
3	1	1:39.936	33.975	218	36.162	208	29.799	249	202	22	2	1:36.190	32.186	232	35.053	210	28.951	250	255
4	1	1:36.481	33.020	231	34.328	210	29.133	247	219	23	2	1:36.135	32.368	232	34.787	212	28.980	250	255
5	1	1:35.623	32.453	232	34.236	210	28.934	248	233	24	2	1:36.510	32.452	231	35.094	211	28.964	250	242
6	1	1:41.264	32.447	232	34.346	209	34.471	251	233	25	2	1:37.603	33.491	210	35.252	211	28.860	251	257
7	1	1:37.674	32.708	231	34.506	209	30.460	247	248	26	2	1:36.282	32.376	232	34.974	212	28.932	251	248
8	1	1:35.611	32.240	232	34.583	210	28.788	248	246	27	2	1:36.322	32.369	223	34.966	212	28.987	250	242
9	1	1:35.387	32.253	231	34.417	210	28.717	249	252	28	2	1:37.190	32.592	224	35.450	207	29.148	249	245
10	1	1:35.787	32.203	231	34.299	210	29.285	245	258	29	2	1:36.112	32.346	232	34.666	211	29.100	250	254
11	1	1:35.763	32.437	230	34.339	210	28.987	248	245	30	2	1:36.455	32.423	232	35.024	211	29.008	250	255
12	1	1:36.209	32.148	232	34.571	211	29.490	250	254	31	2	1:36.215	32.197	234	34.976	211	29.042	250	256
13	1	1:37.754	33.070	224	35.135	208	29.549	248	230	32	2	1:36.495	32.386	230	34.901	210	29.208	250	251
14	1	1:35.499	32.082	232	34.495	211	28.922	249	254	33	2	1:37.118	32.765	231	35.148	210	29.205	250	250
15	1	1:36.420	32.127	229	35.032	211	29.261	249	257	34	2	1:36.466	32.767	222	34.836	210	28.863	249	253
16	1	1:36.037	32.418	232	34.697	210	28.922	249	245	35	2	1:36.314	32.257	232	35.173	210	28.884	249	255
17	1	1:35.747	32.023	233	34.701	210	29.023	249	255	36	2	1:35.977	32.245	233	34.886	210	28.846	250	256
18	1	1:39.970	32.550	231	34.964	210	32.456		252	37	2	1:36.686	32.272	233	35.368	209	29.046	250	255
19	2	2:47.910	1:44.204	230	34.661	210	29.045	248											





ADAC GT Masters

Sector List Race 1



Provisional

Circuit Zandvoort, Length: 4259m

Air temperature: 19.83°C

Track temperature: 35°C

Weather condition: Wet

Reg. Nr.: KNAF 0304.22.267

Saturday, June 25, 2022 13:00:00

Lap	Id	Time	SE1	SP1	SE2	SP2	SE3	SP3	TSP	Lap	Id	Time	SE1	SP1	SE2	SP2	SE3	SP3	TSP
69	Spengler, DEU(#1) / Winkelhock, DEU(#2)									theoretical besttime: 1:34.980									
1	1	2:52.535	1:05.812	104	50.209	135	56.514	162	80	15	1	1:40.674	32.627	229	34.651	208	33.396	254	
2	1	1:47.746	39.557	183	37.322	208	30.867	246	175	16	2	2:46.306	1:43.092	228	34.308	210	28.906	246	
3	1	1:43.525	38.503	219	35.284	206	29.738	245	230	17	2	1:35.483	32.285	230	34.251	211	28.947	246	250
4	1	1:36.135	33.206	230	34.143	209	28.786	246	211	18	2	1:36.201	32.727	230	34.390	211	29.084	247	255
5	1	1:36.078	32.667	229	34.352	209	29.059	245	230	19	2	1:36.388	32.475	230	34.852	211	29.061	247	250
6	1	1:35.730	32.453	231	34.246	209	29.031	246	231	20	2	1:35.004	32.280	230	34.070	211	28.654	249	258
7	1	1:36.006	32.261	231	34.141	208	29.604	247	249	21	2	1:36.555	32.351	231	34.507	210	29.697	246	252
8	1	1:35.751	32.450	229	34.273	208	29.028	246	246	22	2	1:35.937	32.256	231	34.676	211	29.005	250	255
9	1	1:35.587	32.264	230	34.344	208	28.979	247	255	23	2	1:36.198	32.278	231	34.590	213	29.330	249	251
10	1	1:35.851	32.277	230	34.318	209	29.256	247	257	24	2	1:36.358	32.297	231	34.842	210	29.219	249	253
11	1	1:35.826	32.347	230	34.278	209	29.201	246	252	25	2	1:36.209	32.507	222	34.672	211	29.030	250	254
12	1	1:35.980	32.510	230	34.336	210	29.134	247	252	26	2	1:36.532	32.452	231	34.990	212	29.090	249	245
13	1	1:37.409	32.610	227	35.202	210	29.597	247	254	27	2	1:36.391	32.433	231	34.686	211	29.272	247	256
14	1	1:37.259	32.953	227	34.939	210	29.367	248	245	28	2	1:47.968	32.601	229	35.762	206	39.605	249	249

Lap	Id	Time	SE1	SP1	SE2	SP2	SE3	SP3	TSP	Lap	Id	Time	SE1	SP1	SE2	SP2	SE3	SP3	TSP
71	Paul, DEU(#1) / Mapelli, ITA(#2)									theoretical besttime: 1:34.994									
1	1	2:51.719	1:01.685	101	49.936	99	1:00.098	160	97	20	1	2:47.933	1:43.692	211	34.934	211	29.307	247	
2	1	1:45.729	39.552	185	35.884	208	30.293	246	177	21	2	1:36.315	32.511	226	34.810	210	28.994	247	246
3	1	1:39.916	34.517	215	35.251	206	30.148	248	194	22	2	1:35.463	32.302	230	34.505	210	28.656	248	253
4	1	1:36.781	32.981	232	34.464	209	29.336	245	212	23	2	1:35.324	32.199	232	34.421	210	28.704	248	255
5	1	1:36.076	32.609	233	34.474	209	28.993	249	226	24	2	1:35.673	32.398	231	34.388	212	28.887	249	254
6	1	1:35.705	32.493	230	34.299	210	28.913	248	231	25	2	1:35.919	32.310	232	34.691	211	28.918	249	254
7	1	1:35.785	32.483	213	34.480	208	28.822	249	250	26	2	1:35.391	32.275	232	34.405	211	28.711	249	257
8	1	1:35.969	32.447	231	34.428	209	29.094	248	251	27	2	1:35.587	32.098	232	34.535	211	28.954	249	255
9	1	1:35.893	32.488	221	34.584	209	28.821	248	245	28	2	1:35.792	32.266	228	34.676	210	28.850	249	253
10	1	1:35.868	32.539	232	34.510	210	28.819	249	245	29	2	1:35.821	32.472	231	34.610	211	28.739	249	252
11	1	1:35.857	32.314	232	34.388	210	29.155	248	252	30	2	1:35.747	32.210	232	34.596	212	28.941	250	257
12	1	1:37.697	32.695	218	35.898	210	29.104	247	252	31	2	1:35.877	32.311	232	34.652	210	28.914	249	255
13	1	1:35.885	32.631	231	34.315	211	28.939	246	252	32	2	1:35.999	32.380	233	34.656	210	28.963	250	251
14	1	1:35.459	32.300	232	34.343	211	28.816	247	254	33	2	1:36.004	32.192	230	34.684	212	29.128	248	258
15	1	1:35.242	32.192	232	34.298	211	28.752	247	259	34	2	1:36.118	32.290	232	34.883	210	28.945	249	257
16	1	1:35.216	32.182	232	34.240	211	28.794	247	255	35	2	1:36.121	32.221	232	34.862	211	29.038	248	258
17	1	1:35.843	32.133	232	34.739	203	28.971	249	256	36	2	1:35.880	32.150	234	34.802	211	28.928	249	253
18	1	1:35.132	32.123	232	34.269	211	28.740	249	259	37	2	1:36.269	32.309	233	35.012	210	28.948	249	257
19	1	1:39.343	32.151	232	34.414	212	32.778	258											

Lap	Id	Time	SE1	SP1	SE2	SP2	SE3	SP3	TSP	Lap	Id	Time	SE1	SP1	SE2	SP2	SE3	SP3	TSP
84	Bird, GBR(#1) / Seppänen, FIN(#2)									theoretical besttime: 1:35.118									
1	1	2:53.239	1:11.007	129	51.840	117	50.392	166	95	19	2	1:35.577	32.435	229	34.259	210	28.883	247	251
2	1	1:48.303	39.046	185	37.417	205	31.840	240	183	20	2	1:35.769	32.251	230	34.406	210	29.112	248	255
3	1	1:44.299	35.525	216	37.069	203	31.705	238	202	21	2	1:37.840	32.447	230	34.648	210	30.745	247	249
4	1	1:49.559	35.786	216	37.924	204	35.849		226	22	2	1:36.776	32.476	229	34.848	209	29.452	245	249
5	1	2:46.749	1:37.242	177	38.599	199	30.908	216		23	2	1:35.700	32.425	229	34.309	209	28.966	247	254
6	1	1:46.557	35.621	171	41.382	208	29.554	247	213	24	2	1:35.977	32.355	230	34.412	210	29.210	247	256
7	1	1:36.309	32.916	225	34.420	209	28.973	246	218	25	2	1:36.026	32.510	229	34.543	210	28.973	248	247
8	1	1:35.683	32.445	229	34.170	210	29.068	248	234	26	2	1:35.985	32.361	229	34.624	210	29.000	248	250
9	1	1:35.755	32.546	230	34.386	209	28.823	249	246	27	2	1:37.693	32.556	230	34.950	209	30.187	246	251
10	1	1:35.885	32.364	229	34.276	210	29.245	247	247	28	2	1:36.238	32.614	229	34.568	210	29.056	246	246
11	1	1:35.725	32.669	229	34.186	208	28.870	246	237	29	2	1:36.162	32.469	229	34.532	209	29.161	248	252
12	1	1:36.255	32.408	229	34.362	210	29.485	249	250	30	2	1:36.087	32.322	230	34.649	210	29.116	248	254
13	1	1:37.318	33.022	229	34.904	211	29.392	248	229	31	2	1:36.153	32.494	230	34.720	209	28.939	249	248
14	1	1:41.303	32.749	229	34.709	210	33.845		245	32	2	1:36.966	32.416	231	35.112	210	29.438	247	242
15	2	2:47.302	1:43.894	228	34.325	209	29.083	246		33	2	1:38.138	32.794	216	35.532	210	29.812	246	242
16	2	1:35.961	32.498	228	34.443	209	29.020	247	247	34	2	1:38.017	33.078	225	35.168	210	29.771	245	235
17	2	1:35.298	32.431	229	34.140	209	28.727	247	248	35	2	1:35.921	32.530	229	34.489	208	28.902	246	243
18	2	1:35.600	32.279	230	34.340	210	28.981	247	255	36	2	1:35.651	32.394	230	34.409	208	28.848	247	252

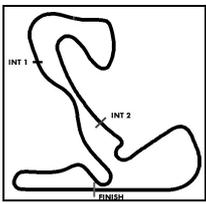
Lap	Id	Time	SE1	SP1	SE2	SP2	SE3	SP3	TSP	Lap	Id	Time	SE1	SP1	SE2	SP2	SE3	SP3	TSP
90	Perez Companc, ARG(#1) / Götz, DEU(#2)									theoretical besttime: 1:34.926									
1	1	2:50.423	56.415	140	51.124	98	1:02.884	155	117	20	2	1:35.528	32.404	228	34.235	207	28.889	244	251
2	1	1:43.013	36.414	221	36.085	203	30.514	238	202	21	2	1:35.416	32.326	228	34.150	208	28.940	244	255
3	1	1:52.435	35.570	192	38.319	198	38.546		239	22	2	1:39.623	32.423	228	34.251	208	32.949	231	248
4	1	2:38.369	1:31.615	199	36.743	205	30.011	241		23	2	1:36.693	33.064	225	34.416	208	29.213	242	235
5	1	1:37.683	33.657	225	34.820	206	29.206	243	224	24	2	1:36.022	32.591	228	34.501	207	28.930	244	254

ver: 1.0

www.adac.de/motorsport

Page 6/ 7 printed: 25.6.2022 14:19





ADAC GT Masters

Sector List Race 1



Provisional

Circuit Zandvoort, Length: 4259m

Air temperature: 19.83°C

Track temperature: 35°C

Weather condition: Wet

Reg. Nr.: KNAF 0304.22.267

Saturday, June 25, 2022 13:00:00

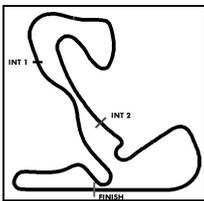
Lap	Id	Time	SE1	SP1	SE2	SP2	SE3	SP3	TSP	Lap	Id	Time	SE1	SP1	SE2	SP2	SE3	SP3	TSP
6	1	1:36.445	32.997	225	34.496	207	28.952	242	235	25	2	1:35.372	32.317	228	34.245	208	28.810	245	250
7	1	1:36.389	32.784	227	34.452	206	29.153	243	243	26	2	1:35.482	32.288	228	34.286	208	28.908	244	253
8	1	1:36.271	32.877	227	34.343	206	29.051	243	244	27	2	1:35.540	32.379	228	34.390	208	28.771	244	252
9	1	1:36.350	32.824	227	34.526	206	29.000	243	248	28	2	1:35.341	32.186	228	34.285	208	28.870	245	253
10	1	1:36.449	32.835	227	34.516	206	29.098	244	246	29	2	1:35.578	32.318	229	34.312	208	28.948	245	254
11	1	1:35.187	32.372	227	33.994	206	28.821	243	254	30	2	1:36.041	32.328	229	34.549	208	29.164	244	253
12	1	1:35.246	32.298	228	34.061	208	28.887	244	253	31	2	1:36.002	32.395	229	34.653	207	28.954	245	251
13	1	1:36.248	32.519	227	34.532	208	29.197	243	254	32	2	1:35.670	32.321	230	34.395	207	28.954	244	254
14	1	1:42.617	33.181	226	34.762	206	34.674		252	33	2	1:35.708	32.291	229	34.520	207	28.897	244	253
15	2	2:46.739	1:43.193	216	34.471	207	29.075	242		34	2	1:35.745	32.363	229	34.574	208	28.808	245	254
16	2	1:35.647	32.508	227	34.299	207	28.840	244	250	35	2	1:35.487	32.222	230	34.519	207	28.746	245	254
17	2	1:35.638	32.453	228	34.195	207	28.990	244	252	36	2	1:36.054	32.277	230	34.865	206	28.912	245	254
18	2	1:35.810	32.603	218	34.357	208	28.850	244	254	37	2	1:35.909	32.279	229	34.801	206	28.829	245	251
19	2	1:35.478	32.428	227	34.255	208	28.795	244	252										

91 Engelhart, DEU(#1) / Güven, TUR(#2)

theoretical besttime: 1:34.947

1	1	2:51.914	1:03.850	93	49.728	107	58.336	165	71	20	2	1:36.590	32.997	222	34.448	209	29.145	246	247
2	1	1:45.233	39.017	193	35.731	210	30.485	246	173	21	2	1:35.587	32.354	232	34.239	210	28.994	246	245
3	1	1:39.783	34.374	230	35.571	208	29.838	246	197	22	2	1:35.838	32.358	232	34.482	209	28.998	246	248
4	1	1:36.786	33.127	232	34.492	211	29.167	248	209	23	2	1:35.619	32.393	232	34.379	210	28.847	246	251
5	1	1:36.179	32.759	232	34.435	210	28.985	248	220	24	2	1:35.732	32.343	232	34.330	210	29.059	247	254
6	1	1:35.610	32.590	233	34.122	210	28.898	249	240	25	2	1:35.862	32.402	232	34.683	209	28.777	247	248
7	1	1:35.863	32.612	222	34.459	210	28.792	247	236	26	2	1:35.429	32.186	232	34.498	210	28.745	247	255
8	1	1:36.089	32.542	225	34.391	209	29.156	247	240	27	2	1:35.634	32.347	231	34.495	210	28.792	247	251
9	1	1:35.751	32.474	234	34.405	208	28.872	248	246	28	2	1:35.899	32.420	232	34.518	210	28.961	246	251
10	1	1:35.853	32.596	231	34.492	209	28.765	247	247	29	2	1:35.660	32.249	232	34.517	210	28.894	247	250
11	1	1:35.980	32.417	233	34.137	211	29.426	247	242	30	2	1:35.963	32.416	232	34.548	210	28.999	247	252
12	1	1:36.446	32.776	224	34.870	209	28.800	246	247	31	2	1:35.844	32.313	232	34.523	210	29.008	247	255
13	1	1:35.409	32.316	231	34.428	209	28.665	246	255	32	2	1:36.018	32.354	233	34.744	208	28.920	248	254
14	1	1:34.989	32.160	232	34.156	208	28.673	246	258	33	2	1:35.958	32.399	232	34.685	210	28.874	247	253
15	1	1:35.381	32.370	231	34.309	209	28.702	247	255	34	2	1:35.981	32.337	232	34.708	210	28.936	246	254
16	1	1:35.465	32.407	232	34.281	209	28.777	247	258	35	2	1:36.318	32.342	232	35.176	210	28.800	247	252
17	1	1:39.551	32.477	232	34.527	210	32.547		259	36	2	1:35.945	32.325	233	34.765	210	28.855	247	252
18	2	2:47.338	1:43.466	228	34.614	209	29.258	246		37	2	1:36.208	32.345	232	34.935	210	28.928	246	255
19	2	1:36.018	32.613	230	34.405	210	29.000	246	247										





ADAC GT Masters

Top speed list Race 1

Provisional

Reg. Nr.: KNAF 0304.22.267

Saturday, June 25, 2022 13:00:00



Circuit Zandvoort, Length: 4259m

Air temperature: 19.83°C

Track temperature: 35°C

Weather condition: Wet

#	Name (NAT)	Team	Car name	Speed	Lap	Race time
44	Jaxon Evans (NZL)	ID Racing (DEU)	Porsche 911 GT3 R	260.80	24	39:30.434
29	Ricardo Feller (CHE)	Montaplast by Land Motorsport (DEU)	Audi R8 LMS evo II GT3	260.18	28	45:52.101
71	Maximilian Paul (DEU)	T3 Motorsport (DEU)	Lamborghini Huracan GT3 EVO	259.57	15	23:57.508
15	Luca Engstler (DEU)	Rutronik Racing (DEU)	Audi R8 LMS evo II GT3	259.57	16	25:39.695
91	Christian Engelhart (DEU)	Team Joos Sportwagentechnik (DEU)	Porsche 911 GT3 R	259.57	17	27:05.897
1	Christopher Mies (DEU)	Montaplast by Land Motorsport (DEU)	Audi R8 LMS evo II GT3	259.57	27	44:21.723
54	Norbert Siedler (AUT)	EASTALENT RACING TEAM (AUT)	Audi R8 LMS evo II GT3	259.57	28	45:51.455
63	Albert Costa Balboa (ESP)	Emil Frey Racing (CHE)	Lamborghini Huracan GT3 EVO	258.96	10	16:00.920
14	Mick Wishofer (AUT)	Emil Frey Racing (CHE)	Lamborghini Huracan GT3 EVO	258.96	14	22:07.757
48	Raffaele Marciello (CHE)	MANN-FILTER Team LANDGRAF (DEU)	Mercedes-AMG GT3	258.96	33	54:11.088
27	Dennis Marschall (DEU)	Rutronik Racing (DEU)	Audi R8 LMS evo II GT3	258.96	35	57:00.999
10	Niklas Krütten (DEU)	Schubert Motorsport (DEU)	BMW M4 GT3	258.35	19	31:46.809
69	Markus Winkelhock (DEU)	Car Collection Motorsport (DEU)	Audi R8 LMS evo II GT3	258.35	20	33:19.630
22	Sven Müller (DEU)	Allied-Racing (DEU)	Porsche 911 GT3 R	258.35	23	38:05.677
28	Christopher Haase (DEU)	Montaplast by Land Motorsport (DEU)	Audi R8 LMS evo II GT3	258.35	26	43:06.823
19	Franck Perera (FRA)	Emil Frey Racing (CHE)	Lamborghini Huracan GT3 EVO	258.35	33	53:55.763
33	Mattia Drudi (ITA)	Car Collection Motorsport (DEU)	Audi R8 LMS evo II GT3	257.74	26	43:13.158
84	Elias Seppänen (FIN)	MANN-FILTER Team LANDGRAF (DEU)	Mercedes-AMG GT3	256.54	24	41:21.935
90	Maximilian Götz (DEU)	MADPANDA MOTORSPORT (ESP)	Mercedes-AMG GT3	255.34	21	36:01.178
20	Nicky Catsburg (NLD)	Schubert Motorsport (DEU)	BMW M4 GT3	251.83	27	44:29.158
4	Fabian Schiller (DEU)	Drago Racing Team ZVO (DEU)	Mercedes-AMG GT3	211.56	3	4:41.026